Compositional Characteristics And Industrial Potential Of The Lateritic Clay Deposit In Ara-Ijero Ekiti Areas, Southwestern Nigeria.

Akinola, Oluwatoyin O, Obasi, Romanus A

Abstract : Compositional features and industrial application of the residual clay deposit overlying the Precambrian basement complex in Ara-Ijero Ekiti; Southwestern Nigeria was investigated and it is hereby reported. Granulometric analysis indicates that the mean clay fraction in the deposit is 42.3%, the silt 14.0%, and sand fraction 42.2%. The mean liquid limit, plastic limit and the plasticity index are 47.8%, 26.4% and 21.5% respectively. Mineralogical analysis using X-ray diffraction method indicates the dominance of kaolinite, with illite occuring in subordinate amount while the non-clay impurity is mainly quartz. Assessment of the industrial potentials of the clay based on physical properties, consistency limits and plots of plasticity indices against liquid limits indicate that the clay is inorganic and plastic. It has a mean firing shrinkage value of 9.08%, water absorption capacity 6.1%, specific gravity 2.78, unconfined compressive strength of 3.87KN/m² and pH value of 5.8. Analytical result on twenty representative samples using Fussion method (FUS-XRF) from Activations laboratory indicates mean SiO₂ (48.50%), Al_2O_3 (28.82%) and Fe_2O_3 (9.84%) while other oxides (MnO, MgO, CaO, Na₂O and K₂O) altogether, constitute less than 5% of the bulk composition. The chemical composition capacities are within the ranges recommended for some industrial specifications. With appropriate treatment, the clay could serve as raw material for the manufacture of quality bricks, pottery, ceramics and structural wares.

Index Terms: Residual, Granulometric, Kaolinite, illite, Pottery, Ara-Ijero Ekiti

1.0 INTRODUCTION

Clay is a useful industrial raw material from which many domestic and commercial products can be manufactured. Residual clay spreads across the crystalline basement complex of Nigeria particularly the southwestern part. However, these clay deposits have been grossly underutilized considering the quality and quantity that occur in the country. Underutilization of these deposits may be attributable to insufficient geological information on the compositional features on one hand and inadequate knowledge of industrial suitability of the deposits on the other. The contributions these weathered products can make to the socio-economic development of the local communities in which they occur cannot beoveremphasized, most especially when several industries could depend on these locally sourced raw material that are available. Residual clay deposits are easily accessible due to their closeness to the surface [1]. The strategic location of the country within the tropics with a good climate characterized by alternating dry and wet seasons and coupled with a relatively high humidity encourages intensive weathering activities. The type of clay that formed is not only a function of the nature of parent rock but also the intensity of weathering and the length of time during which it occurred. One major precursor

of clay deposits is feldspar, which is a common mineral in many granitic rocks like granite pegmatite. In addition, clay deposits are common in areas wherehydrothermal alteration leads to high level of kaolinization, which characterizes area where Pan-African magmatism is prevalent [1],[2]. The present study elucidates the compositional features of the residual clay deposit of Araljero Ekiti in Southwestern Nigeria, with a view to assessing its suitability as industrial raw material

2.0 LOCATION AND LITHOLOGICAL ASSOCIATION

Geologically, Nigeria is located within the Pan African mobile belt, specifically between the West African and Congo Cratons. The Nigeria sector of the belt is characterized by the occurrence of migmatite-gneiss complex, metasediments (supracrustal rocks) consisting of heterogeneous lithology of schistose assemblages known as the schist belts and the intruding Older Granite. The Younger Granite is Jurassic in age and occurs in Jos Plateau in the north central part of the country . The study area, considered an Archean to Proterozoic terrain [3], is located about 40km northwest of Ado-Ekiti, the Ekiti State capital and between latitudes 7° 46¹N and 7° 53¹N and longitudes 5° 00¹E and 5° 07¹E. Ara-Ekiti, within the ljero-Ekiti area contains gneisses, schists, quartzite, epidiorite, granite and pegmatite (Fig.1).

• Akinola, Oluwatoyin O, Obasi, Romanus A

 Department of Geology, Ekiti State University Ado-Ekiti, Nigeria.Corresponding author: Email: <u>oluwatoyinakinola@yahoo.com</u>, Email: romanus@yahoo.com

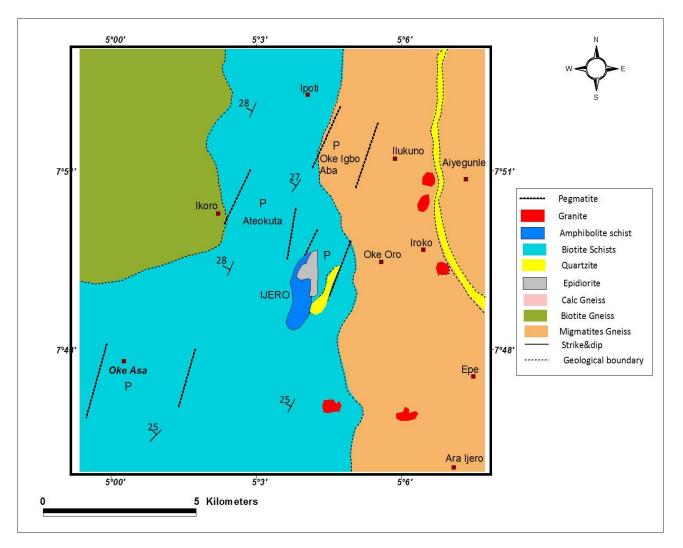


Fig. 1: Geological map of Ijero Ekiti area showing the location of Ara-Ekiti

Banded gneiss and migmatites covers about 80% of the study area. It is composed of well-defined mineralogical variations defined by closely spaced alternating bands of leucocratic minerals (quartz and feldspars) and melanocratic minerals indicated by the preponderance of biotite flakes. The banded gneiss marked by complex closely spaced antiformal and synformal structures contain folds ranging in geometry from simple symmetrical to asymmetrical folds to highly disharmonic ptygmatic folds. Quartzite occurs mainly as ridge following a north-south trend in the eastern part of the area. The quartzite grades into guartz schist where muscovite becomes a prominently associatedmineral towards the south. Other associated lithological unit includes pegmatite that forms a major topographic feature in the northwestern part of the study area. Ara clay deposit (Fig.2) occupies a shallow depression along the bank of river Amu that flows in a southwestern direction at the west end of Ara-Ijero Ekiti.

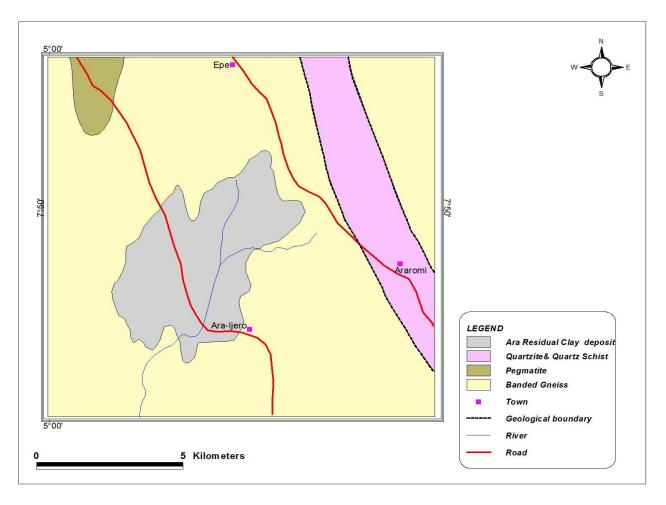


Fig.2: Geological map of Ara-Ijero Ekiti showing the Ara Residual clay deposit

The clay deposit occurs as weathered profile overlying an extensive low lying, highly denuded, basement of banded gneiss. A more detailed geology of the area could be found in the studies by [4],[5],[6],[7],[8],[9],[10] and [11].

3.0 MATERIALS AND METHODS

Twenty representative samples were collected from the clay deposit at ten meters interval along a horizontal profile in a northwest-southeast direction, adopting point sampling method. The samples were air-dried for two weeks due to damp weather to facilitate the sieving process. They were then subjected to the following tests: Grain size analysis, Consistency Limits, using British Standard the Specifications of [12] apparatus, water absorption capacity (WAC), Linear shrinkage limits (FSV), and firing test to determine thermal characteristics using Gallenkamp Muffle Furnace Model S 2. Other tests include unconfined compressive strength (CS), specific gravity (SG) and pH. All physical tests were undertaken at Trevi Foundations, Lagos. The powder of the clay samples were prepared for X-ray diffraction, by heating to a temperature of 600°C and later subjected to cobalt k-alpha radiation 40kv, 20mA, chart sp = 1200 m/hc and count rate = 1×10^3 cps using Phillips-PW1011 model diffractometer. X-ray diffraction curves were interpreted by comparing peaks of notable intensities with those of standard minerals established by [13]. Relative proportions of the identified minerals were calculated using the areal methods. Chemical analysis for major elements using X-ray Fussion (XRF) technique was undertaken at the Activation Laboratories, Canada.

Water absorption capacity was determined on fired sample pellets produced using standard press and heated in a furnace set at 1000°C for about five hours. On cooling, pellets were immersed in water for 24 hours. Loss on Ignition was determined as weight difference between the dried and fired pellets while the linear shrinkage was determined as the percentage decrease in diameter after firing.

4.0 RESULTS

The particle size distribution curves were plotted (Fig.3) using percentage fines by weight against the particle diameter (mm).

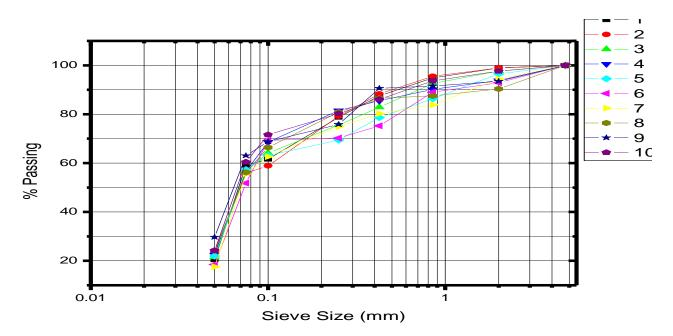


Fig. 3: Granulometric analysis curve of Ara clay

Table 1 is the analysis of the percentage distribution of the grain sizes.

Sample No	Clay (%)	Silt (%)	Sand (%)	Gravel (%)
A1	45.5	10.6	43.1	0.8
A2	51.4	6.5	41.1	1.0
A3	44.1	13.3	41.2	1.2
A4	40.5	13.4	44.0	2.1
A5	42.8	21.2	33.0	3.0
A6	41.3	14.8	42.1	1.8
A7	37.5	16.4	45.5	0.6
A8	44.7	11.3	41.8	2.2
A9	40.8	13.7	43.7	1.8
A10	34.2	18.3	46.1	1.4
Average	42.3	14.0	42.2	1.4

Table 1: Percentage of grain sizes in Ara-Ijero clay

The chemical analysis method employs a lithium metaborate/ tetraborate fusion in analyzing oxides with 0.001% detection limit. The concentration of the major elements in weight percent SiO₂, Al₂O₃, MnO, MgO, CaO, Na₂O, K₂O, TiO₂, P₂O₅, Cr₂O₅, total iron as Fe₂O₃ and Loss on ignition were determined. The result of the measurements as compared with notable references and specifications of some industrial clays are presented in Table 2. The consistency limits and other physical characteristics of the clay are presented in Table 4



Minerals % Ibadan Kaolinite Ara clay* Itakpe clay Isan Brown clay Isan red clay (A) (B) (C) (D) (E) Kaolinite 48.27 61.60 91 50 40 48 47.05 6 40 Quartz 31.30 K-Feldspar 4.10 8 10 2.30 3 2 2 Illite 4.68 Smectite 0.50

Table 2: Mineralogical composition of Ara clay compared with notable clay deposits

Table 3: Chemical composition of Ara clay compared with similar clay and industrial specification

Oxide	Ara*		References					References (#)				#)	
		Α	В	С	D	E	F	G	Н	I	J	K	L
SiO ₂	48.50	44.9 8	55.49	45.47	49.88	57.67	52.65	49.88	47.00	44.90	45.00	67.50	46.07
AI_2O_3	28.82	37.5 4	18.63	38.45	37.65	24.07	27.24	37.65	40.00	32.35	38.10	26.50	38.07
Fe_2O_3	9.84	2.35	9.67	0.75	0.88	3.23	3.01	0.88		0.43	0.60	0.50	0.33
MnO	0.03	0.01	0.04	-	-	-		-	-	Tr	-	1.20	
MgO	0.96	1.72	1.25	0.05	0.13	0.30	0.38	0.13	-	Tr	-	0.19	0.01
CaO	0.58	0.09	0.77	-	0.03	0.70	0.19	0.03	-	Tr	-	0.30	0.38
Na ₂ O	0.23	0.19	0.64	-	0.21	0.20	0.37	0.21	-	0.14	-	1.50	0.27
K ₂ O	2.49	1.01	1.84	0.06	0.60	0.50	1.44	1.60	-	0.28	-	3.10	0.43
TiO ₂	1.02	1.42	-	0.10	0.09	-		0.09	-	1.80	1.70	-	0.50
P_2O_5	0.12	-	-	-	-	-		-	-	-	-	-	-
Cr_2O_3	0.02	-	-	-	-	-		-	-	-	-	-	-
LOI	14.16	12.6 0	10.18	-	12.45	10.50	13.80	12.45	13.00	14.20	14.70	12.51	13.47
Total	98.84	99.9 1	98.33	84.98	99.92	97.10	99.52	99.92					99.93

* This study (Average of 20 samples). A= Ibadan Kaolinite, [14] ; B= Isan brown clay, [9] ; C= Florida non active kaolinite, [15] ; D= China clay,[15] ; E= Plastic fire clay, St Louis, [15], F= Itakpe clay, [1]; G= Agricultural,[15]; H= Pharmaceutical,[17]; I= Rubber, [18]; J= Textile, [18]; K= Ceramics, [16]; L Fertilizer, [19].

DISCUSSION

X-Ray diffractogram (Fig.4) indicates that kaolinite is the dominant clay mineral in the clay sample, while quartz is the major non clay mineral. Kaolinite accounts for 48.27%,

quartz, 47.05%, and illite component of Ara clay deposit is 4.68%.



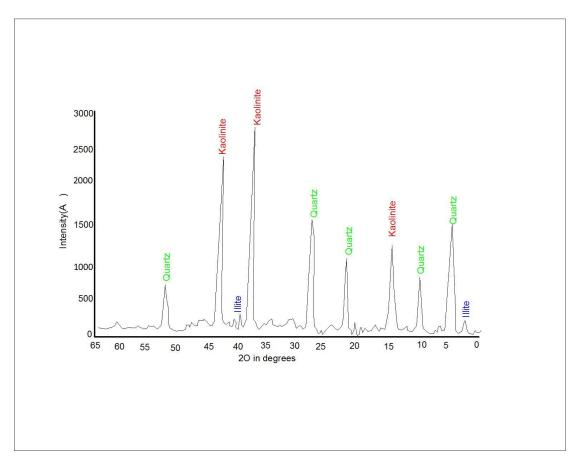


Fig. 4: X-Ray diffraction trace of Ara-Ijero Ekiti clay

A simple comparison of the mineralogical composition of Ara clay with other notable clay deposits (Table 4) indicates that the clay is similar to Isan brown and red clay deposits in southwestern Nigeria. The kaolinite content of Ara clay (48.27%) is less than that in Itakpe clay (61.60%), Ibadan clay (91%) and marginally lower than the Isan brown clay (50%), but higher than Isan red clay (40%) [9]. The quartz content of Ara clay (47.1%) is marginally lower than the Isan red clay (48%). Illite content of Ara clay (4.68%) is higher than that of Itakpe clay (2.3%), Ibadan (3.0%) [14], Isan brown clay (2%) and Isan red clay (2%) [9]. Analytical result (Table 3) shows the dominance of SiO₂ and Al₂O₃ over all other oxides, as these alone constitute about 70% of the bulk composition of the clay. Average silica content of Ara clay (48.50%) is marginally lower than China clay (49.88%) (Huber, 1985) but higher than Ibadan Kaolinite (44.98%) [14] or Florida non active Kaolinite (45.47%) [15]. This mean value compares favourably with the industrial specification for rubber and textile industries (Keller, 1964).

PHYSICAL AND MECHANICAL FEATURES

The economic use of clay is equally dependent on its physical properties. Industrial properties evaluated for the clays include thermal characteristics, specifically fired shrinkage value (FSV) and Loss on ignition (LOI). Others are water absorption capacity (WAC), compressive strength

The mean Al_2O_3 content of Ara clay (28.8%) is marginally higher than that of Itakpe clay (27.24%) [1] and it meets up with the content recommended for use in the manufacture of ceramics (26.50%) [16]. However, the mean alumina content of Ara clay is lower than Ibadan Kaolinite (37.54%) [14], and China clay (37.65%) [15]. Average Fe₂O₃ content in Ara clay (9.8%) is comparable to Isan Brown clay (9.67%) [9]. The mean Fe₂O₃ value is much higher than Ilukuno clay (0.71%) and many residual clay deposits within Southwestern Nigeria. The high content of Fe₂O₃ in this clay may be attributable to possible breakdown of biotite, augite and other ferromagnesian minerals in the precursor banded gneissic rock of the underlying basement. Average K₂O content of Ara clay (2.5%) is slightly lower than the value recommended for industrial manufacturing of ceramics (3.10%) [16]. The average K₂O, Na₂O, CaO and TiO₂ are generally less than 3% and are within the limits for varied industrial applications for clays.

(CS), specific gravity (SG), atterberg limits (Liquid Limits, LL; plastic limits, PL; and plasticity index ,PI); and pH (Table 4).

Table 4: Physical properties of Ara clay compared with similar clays from other location

	Range	Ara clay (P)	lsan brown clay (Q)	lsan red clay (R)	Itakpe clay (S)
FSV	8.61-10.00	9.08	2.79	3.39	0.95
WAC	5.42-8.45	6.14	11.25	12.46	13.58
SG	2.69-2.81	2.78	-	-	-
CS	3.51-4.39	3.87	2.64	3.27	-
LL	43.68-52.22	47.80	47.58	41.70	26.88
PL	24.31-28.14	26.42	23.74	22.10	15.51
PI	17.01-23.80	21.48	23.80	19.60	10.38
рН	5.6-6.0	5.8	6.50	6.40	

FSK (Fired shrinkage value); WAC	(Water absorption capacity): SG	(Specific gravity).: CS (Unconfined

compressive strength), ;LL (Liquid limit), PL (Plastic limit), PI (Plasticity index), pH (Acidity/ alkalinity). *Average of 10 samples, P (This study, Average of 20 samples), Q, R [9], S [1]

Average Loss on Ignition value of Ara clay (14.16%), is slightly higher than the average value for Isan brown clay (10.17%) and Isan red clay (9.12%) [9] is also higher than that of Itakpe clay (8.38%) [1]. Average shrinkage value for Ara clay (9.08%) is higher than the average for Itakpe clay [9]. The water absorption capacities varies from 5.35 to 8.45%, (ca. 6.14%) in Ara clay. This value is significantly lower than that of Itakpe clay (ca. 13.58%). The unconfined compressive strength of Ara clay (ca. 3.87N/mm²) is slightly higher than that of Isan brown clay (2.64N/mm²) and Isan red clay (3.27N/mm²) [9]. Even though the specific gravity value of Ara clay (2.8) is comparable to other similar clay deposits, the relatively higher compressive strength is attributable to its higher plasticity. Sieve analysis result indicates that the average clay fractions for Ara clay is 42.3%, silt (14.0%), sand (42.2%) and gravel is 1.4%. This suggests that the Ara clay is well graded. Consistency limits determinations (Table 4), and the plot of plasticity indices against liquid limit values. [13] (Fig5) classifies Ara clay as inorganic clay of medium compressibility and toughness. It therefore demonstrates good moldability, hence , adequate workability.

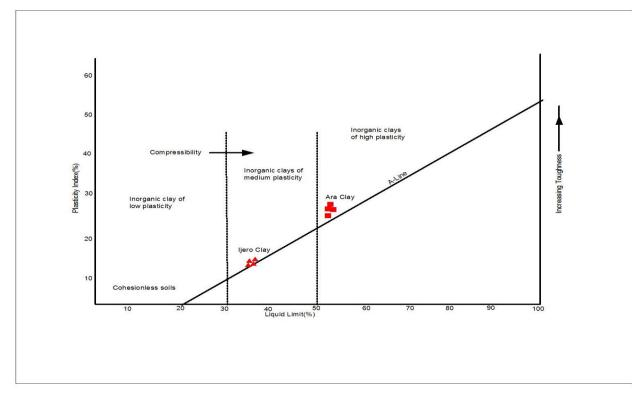


Fig.5: Plasticity Chart for the Classification of Ara-Ijero Clay deposit (Casagrande, 1948)



CONCLUSIONS

Geological appraisal indicates that the clay deposit developed over the basement rocks as a result of in situ weathering of quartzo-feldspartic rocks most especially pegmatite and gneissic basement rocks. Mineralogical composition based mainly on X-ray diffraction techniques confirms that the clay contains mostly kaolinite in composition. Illite occurs only in small amounts while the non clay mineral is quartz impurities. Generally, SiO₂, Al₂O₃ and Fe₂O₃ together represent approximately 70% of the bulk chemical composition of the clay deposit. High Fe₂O₃ content of Ara clay indicate a source from chemical decomposition of iron rich minerals like augite and other ferromagnesian minerals associated with the basement rocks. Ara clay deposit is mildly acidic (pH 5.8). Physical characteristics such as adequate plasticity and chemical characteristics that fall within certain industrial specifications, the residual clay is quite amenable to beneficiation. For instance, removal of the non-clay fractions and gritty content could upgrade the clay, while chemical treatment through leaching of the Fe₂O₃ and other impurities could similarly enhance the Al₂O₃ content. Araljero Ekiti clay is similar to some other clay deposits found within southwestern Nigeria most especially the Isan brown clay. When appropriately beneficiated, Ara clay could be a raw material for the manufacture of ceramic wares and refractory bricks.

ACKNOWLEDGEMENTS

The author is grateful to Prof. A. F. Abimbola for assisting in the link for chemical analysis, Akin Ojutalayo of the Geological survey Agency, Ibadan for his numerous support and Kunle Oshikoya for permitting assess to the mines. My appreciations also go to friends, colleagues and relations who have contributed in one way or the other to the success of this work

REFERENCES

- Okunlola, O. A. Compositional characteristics and functional Industrial Application of Itakpe clay occurrence, Central Nigeria. Eurp.Jour. of Sc. Research, 2008; 19, No. 3, 453-461.
- [2] Okunlola, O. A. and Oluyide, P. O. Physico-chemical features and industrial appraisal of Nahuta clay Deposits, Northwestern Nigeria 2009;
- [3] Grant,N.K .Structural distinction between metasedimentary cover and underlying basement in thex600 M.Y,Old Pan-African domain of Northwestern Nigeria, West African Bulletin of Geological Society,America.1978; 89,9, 50-58
- [4] Oyawoye, M. O. The geology of the Nigerian basement complex, J. Nigerian Min. Geol. 1964 1 ,87-102
- [5] McCurry, P. The Geology of the Precambian to lower paleozoic rocks of northern Nigeria - a review of Geology of Nigeria, C.A. Kogbe (ed) Eliz. Pub.Co, Lagos 1976.15-39.

- [6] Oyinloye, A.O. Geological evaluation of clay deposits around Ifon, Ondo State Nigeria. M. Sc. Thesis (Unpub.) Univ. of Ibadan, Nigeria
- [7] Turner D. G. Upper Proterozoic Schist Belts in The Nigerian Sector of The Pan- African Province of West Africa, Precambrian Res; 1983;21, 55-79.
- [8] Rahaman, M.A., Ajayi, T.R., Oshin, I.O., and Asubiojo, F.O.(1988). Trace element geochemistry and geotechtonic setting of Ile-Ife schist belts. PreC. Geol. of Nigeria, GSN pub. Kaduna.1988; 241-256.
- [9] Elueze, A. A. and Bolarinwa, A.T. Assessment of functional Applications of lateritic clay bodies in Ekiti Environ, Southwestern Nigeria. Jour. of Min Geol. 1994; 31,79-87.
- [10] Okunlola, O. A and Jimba, S. Compositional trends in relation to Ta-Nb mineralization in Precambrian pegmatitesof Aramoko-Ara-Ijero area, southwestern Nigeria. Jour. of Min. Geol.2006; 42, 2
- [11] Okunlola, O.A and Akinola, O. O . Physicochemical Characteristics and Industrial potentials of In-Situ Clay Occurrences Around Ijero-Ekiti, Soutwestern Nigeria, Journal of the Faculty of Science, University of Ibadan. 2011; 8, 2, 114-127.
- [12] Cassagrande, A. Classification and identification of soils, Am, Soc. Civil Engr.1948; 113-901.
- [13] Carrol, D. Clay minerals: A guide to their identification, Geological Society of America Special Paper, Colorado, U.S.A.1971; 126.
- [14] Emofurieta, W.O. and Salami, A.O. A comparative study of two Kaolin Deposits in Southwestern Nigeria. Journ. Min. and Geol.1986; 24.15-20
- [15] Huber, J. M. Kaolin Clays, Huber Corporation (Clay Division) Georgia. U.S.A. 1986;65.
- [16] Singer, F and Sonja, S.S. Industrial Ceramics publ. Chapman and Hall, London, 1991; 18-56.
- [17] Todd, R. G. British Pharmaceutical Codex Publication. R. G. Todd (ed). Pp 234-236 The Pharmaceutical Press, London, UK. 1975.
- [18] Keller, W.D (1964) Clays in Kirk-Othmer Encyclopedia of chemical Technology Vol. 5, pp. 541-585, 2nd edition, John Wiley and Son Inc., New York, USA.
- [19] National Fertilizer Company of Nigeria (NAFCON), Tender document for supply of kaolin from Nigeria sources.),(1985).

