

International Journal of Scientific Engineering and Technology Volume No.3 Issue No.6, pp : 771-774

# A Hybrid JPEG & JPEG 2000 Image Compression Scheme for Gray Images

## Amita Rakshit, Tapaswini Pattnaik

Department of Electronics & Telecommunication, C.V Raman College of Engineering Bhubaneswar, Odisha, India.

Email Id: rakshit.amita@gmail.com, tapaswini.n@gmail.com

Abstract—Image compression method is trying to reduce number of bits per pixel for sufficient representation of image, so memory needed for storing necessary information is reduced and communication efficiency is upgraded. The goal of compression algorithms is to gain best compression ratio with acceptable visual quality, the proposed compression satisfy this goal. Transform with DCT (Discrete Cosine Transform) and DWT (Discrete Wavelet Transform) is most commonly used. DCT has high energy compaction property and requires less computational resources. On other hand, DWT multiresolution Transformation. In this paper, we propose a Hybrid DWT-DCT algorithm for image compression and reconstruction taking benefit from the advantages of both algorithms. The simulation results show that the proposed Hybrid DWT-DCT algorithm performs much better than standalone JPEG based DCT, and JPEG 2000 based DWT in terms of BPP (bits per pixel) and CR (compression ratio).

Keywords—Image compression, DCT, DWT, Hybrid (DWT+DCT)

### I. Introduction

The main purpose of image compression is to reduce the redundancy and irrelevancy present in the image, so that it can be stored and transferred efficiently. The compressed image is represented by less number of bits compared to original. Hence, the required storage size will be reduced, consequently maximum images can be stored and it can transferred in faster way to save the time, transmission bandwidth.

The Joint Photographic Expert Group (JPEG), based on the Discrete Cosine Transform (DCT). It has been one of the most widely used compression methods. Although hardware implementation for the JPEG using the DCT is simple, the noticeable "blocking artifacts" across the block boundaries cannot be neglected at higher compression ratio. In addition, the quality of the reconstructed images is degraded by the "false contouring" effect for specific images having gradually shaded areas. The Discrete Wavelet Transform (DWT) based coding, on the other hand, has been emerged as another efficient tool for image compression mainly due to its ability to display image at different resolutions and achieve higher compression ratio.

In lossless compression scheme, i.e. DWT the reconstructed image is identical to the original image. In Lossy compression scheme, i.e. DCT the reconstructed image contains degradation relative to the original.

In Lossy Compression causes image quality degradation in each compression or decompression step. In general, lossy

techniques provide for greater compression ratios than lossless techniques i.e. Lossless compression gives good quality of compressed images, but yields only less compression whereas the lossy compression techniques lead to loss of data with higher compression ratio.

In this paper we made the comparative analysis of three transform coding technique, via, DCT, DWT, Hybrid DCT-DWT based on different performance measure such that Peak Signal to Noise ratio (PSNR), Bits Per Pixel (BPP), Compression Ratio (CR).

### 2. Discrete Cosine Transform

In Discrete Cosine Transform (DCT) an image converted into frequency component in which the higher frequency is discarded. For compression the image is divided into 8x8 blocks and the 2-D DCT is computed for each block. After that the DCT coefficients are then quantized, coded and transmitted.

$$C\Big|_{i,j} = \begin{cases} \sqrt{\frac{1}{N}} \cos\frac{(2j+1)i\pi}{2N}i = 0, \ j = 0, 1, ..., N-1\\ \sqrt{\frac{2}{N}} \cos\frac{(2j+1)i\pi}{2N}i = 1, 2, ..., N-1, \ j = 0, 1, ..., N-1 \end{cases}$$

DCT has many advantages:

(1). It has the ability to pack most information in fewest coefficients

(2). It minimizes the block like appearance called blocking arti-facts that the results when boundaries between sub-images become visible.

DCT is primarily a lossy method of compression. It was designed specifically to discard the information that the human eye cannot easily see.

3. Discrete Wavelet Transform

Wavelet transform has emerged as very powerful tool for data compression. Wavelet transform performs multiresolution image analysis. Multiresolution means simultaneous representation of image on different resolution levels. Wavelet transform represent an image as a sum of wavelets functions, with different location and scales. In 2D, the images are considered to be matrices with N rows and M columns. In wavelet transform, decomposition of an image consists of two parts, one is lower frequency or approximation of an image (scaling function) and another is



International Journal of Scientific Engineering and Technology Volume No.3 Issue No.6, pp : 771-774

higher frequency or detailed part of an image (wavelet function). At every level of decomposition the four sub-images are obtained; the approximation (LL), the vertical detail (LH), the horizontal detail (HL) and the diagonal detail (HH). Then all the coefficients are discard, except the LL coefficients that are transformed into the second level.

LL3	LH3	LH2		
HL3	ннз		LH1	
HL2		HH2		
HL1			нні	



### 4. Hybrid (DWT+DCT) Transform

The Hybrid (DWT+DCT) transform satisfy both the advantages of DWT & DCT so that in this transform storage size reduced with higher compression ratio and The image is analysed by DWT upto three level, as a result we get approximation images of size 8 x 8 and make detail coefficients images is equal to zeroes. The 2- D DCT is applied on approximation image. Then quantized and send for coding. **Step 1:** 

# EQUAL TO ZEROES

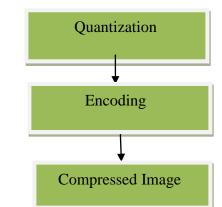
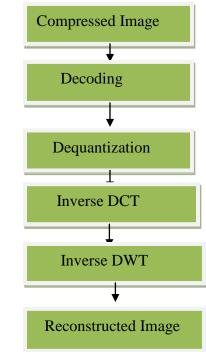


Figure 2: Compression Procedure

Step 3:



**Figure 3: Decompression Procedure** 

### 5. Performance Parameters

Comparative analysis of these three transform following measures are used for achieve higher compression ratio and quality of image.

### 5.1 Mean Square Error (MSE)

Mean square error is a criterion for an estimator the choice is the one that minimizes the sum of squared errors due to bias and due to variance.

$$MSE = \frac{1}{MN} \sum_{i=1}^{M} \sum_{j=1}^{N} (A_{i,j} - B_{i,j})^{2}$$

A = original image of size MxN B = reconstructed image of size MxN (ISSN : 2277-1581) 1 June 2014



5.2 Peak Signal to Noise Ratio (PSNR)

It is ratio between the maximum possible power of a signal and the power of corrupting noise, because many signals have a very wide dynamic range. The PSNR is most commonly used to measure the quality of reconstructed image.

$$PSNR = 10 \log \frac{255^2}{MSE}$$

5.3 Compression Ratio (CR)

Compression ratio is defined as the ratio between the uncompressed image size and compressed image size.

Compression Ratio (CR) =  $\frac{\text{UNCOMPRESSED IMAGE SIZE}}{\text{COMPRESSED IMAGE SIZE}}$ 

5.4 Bits Per Pixel (BPP)

Bits per pixel ratio (BPP) give the number of bits store one pixel of the image.

### 6. Experimental Results



Figure 4: Original Couple Image of size 189KB




Figure 5: Reconstructed Couple Images

Table 1: Results of Compression Ratio (CR)

Image name	DWT	DCT	HYBRID			
	BIT	BITS PER PIXEL				
CAMERAMAN	0.3589	0.2814	0.2553			
COUPLE	0.3972	0.3169	0.3042			
VEHICLE	0.4324	0.3529	0.34			
BABOON	0.4735	0.3855	0.3635			

### Table 2: Results of Bits per Pixel (BPP)

Image name	DWT	DCT	HYBRID		
	PEAK SIGNAL TO NOISE				
	RATIO				
CAMERAMAN	58.4	32	28.9		
COUPLE	53.8	29.3	30		
VEHICLE	50.9	31.9	24.6		
BABOON	45.1	28	26.7		

### Table 3: Results of Peak Signal to Noise Ratio (PSNR)

### 7. Conclusions

In this paper, image compression and decompression by DCT, DWT and Hybrid by considering several images as inputs, it is observed that compression ratio is high and bits per pixel are reduced as compared to DCT and DWT. In future work we try to improve the quality of image compared to DCT and DWT using Huffman or arithmetic coding in Hybrid DWT and DCT.

### 8. Acknowledgement

I thank my helpful professor, Tapaswini Pattnaik for her support. She helped me during tough times and with all my hard work I finished my Research Paper.

### 9. Reference

i. Nikita Bansal, Sanjay Kumar Dubey," Image Compression using Hybrid Transform Technique" JGRCS, Vol4, No. 1, January 2013

ii. M. Gupta and A. K. Garg, "Analysis Of Image Compression Algorithm Using DCT", International Journal of Engineering Research and Applications (IJERA), ISSN: 2248-9622, Vol. 2, Issue 1, pp.515-521, 2012.

*iii.* Amanjot Kaur , Jaspreet Kaur, "Comparision of Dct and Dwt of Image Compression Techniques" IJERD, Vol. 1, Issue 4 , June 2012, PP.49-52



iv. Swapna Subudhiray, Abhishek Kr. Srivastav" Implementation of Hybrid DWT-DCT Algorithm for Image Compression: A Review", IJREAS Vol. 2, Issue 2 February 2012

v. B. Sriram and S. Thiyagarajan, "Hybrid Transformation Technique For Image Compression", Journal of Theoretical and Applied Information Technology, Vol. 41, No.2, 2012.

vi. Anjali Kapoor, Renu Dhir "Image Compression Using Fast 2-D DCT Technique"IJCSE, Vol. 3 No. 6 June 2011

vii. A. K. Katharotiya, S. Patel and M. Goyani, "Comparative Analysis between DCT & DWT Techniques of Image Compression", Journal of Information Engineering and Applications, Vol 1, No.2, 2011.

viii. Anilkumar Katharotiya, Swati Patel,Mahesh Goyani" Comparative Analysis between DCT & DWT Techniques of Image Compression" Journal of information engineering and applications, vol 1, No.2, 2011

ix. Suchitra Shrestha and Khan Wahid, "Hybrid DWT-DCT Algorithm for Biomedical Image and Video Compression Applications", Proc. of the 10th IEEE International Conference on Information Sciences, Signal Processing and their Applications, pp. 280-283, 2010 *x. A. S. Lewis and G. Knowles, "Image compression using the 2-D wavelet transform," IEEE Trans. Image Processing, Vol. 1, pp. 244–250, 1992.* 

xi. R. C. Gonzalez and R. E. Woods.(1992), Digital Image Processing(2nd edition), NJ:Prentice Hall.

xii. M. Antonini, M. Barl, P. Mathieu and I. Daubechies, "Image coding using the wavelet transform," IEEE Trans. Image Processing, Vol. 1, pp. 205–220, 1992.

xiii. N. Ahmed, T. Natarajan, and K.R. Rao, "Discrete Cosine Transform", IEEE Trans. Computers, 90-93, Jan 1974.