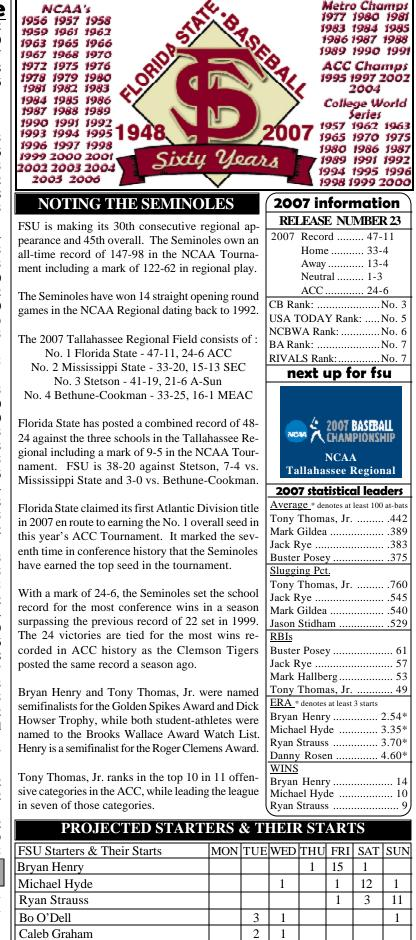
-		<b>Baseball Scl</b>	
FRI	FEB 2	Tennessee	W, 9-2
SAT	FEB 3	Tennessee	W, 4-0
SUN	FEB 4	Tennessee UNC Asheville	W, 19-7
FRI SAT	FEB 9 FEB 10	UNC Asheville	W, 17-8 W, 12-6
SUN	FEB 10 FEB 11	UNC Asheville	W, 12-0 W, 15-1
FRI	FEB 16	Hofstra	W, 10-1
SAT	FEB 17	Hofstra	W, 16-1
SUN	FEB 18	Hofstra	W, 11-3
TUE	FEB 20	at Florida	W, 14-6
FRI	FEB 23	Appalachian State	W, 6-3
SAT	FEB 24	Appalachian State	W, 10-2
SUN	FEB 25	Appalachian State	W, 12-8
TUE	FEB 27	North Florida	W, 16-3
WED	FEB 28	Phillies (Clearwater)	<b>XX</b> 7 14 4
FRI	MAR 2	Siena	W, 14-4
SAT SUN	MAR 3 MAR 4	Siena Siena	W, 8-3
FRI	MAR 4 MAR 9	Indiana	W, 22-3 W, 6-0
SAT	MAR 10	Indiana	W, 8-2
SUN	MAR 11	Indiana	W, 0 2 W, 9-0
FRI	MAR 16	Wake Forest*	W, 7-6 (11)
SAT	MAR 17	Wake Forest*	W, 4-3
SUN	MAR 18	Wake Forest*	W, 11-1
WED	<b>MAR 21</b>	at Jacksonville	L, 3-5
FRI	<b>MAR 23</b>	Boston College*	W, 5-1
SAT	MAR 24	Boston College*	W, 10-3
SUN	MAR 25	Boston College*	W, 7-0
TUE	MAR 27	North Florida	W, 6-0
FRI	MAR 30	at Duke*	W, 15-3
SAT	MAR 31	at Duke*	L, 5-8
SUN TUE	APR 1 APR 3	at Duke* vs. Florida (Jacksonville)	W, 8-5 L, 7-16
FRI	APR 6	at NC State*	W, 10-4
SAT	APR 7	at NC State*	L, 6-8
SUN	APR 8	at NC State*	W, 6-5
TUE	APR 10	Jacksonville	W, 7-2
FRI	APR 13	Virginia Tech*	W, 14-1
SAT	APR 14	Virginia Tech*	W, 4-3
SUN	APR 15	Virginia Tech*	W, 8-5
WED	APR 18	Florida	L, 4-5
FRI	APR 20	North Carolina*	W, 4-2
SAT	APR 21	North Carolina*	W, 5-4
SUN	APR 22	North Carolina*	L, 6-10
FRI	APR 27	at Miami* at Miami*	W, 7-6
SAT SUN	APR 28 APR 29	at Miami*	W, 13-8 L, 1-7
FRI	MAY 4	at Maryland*	W, 9-3
SAT	MAY 5	at Maryland*	W, 20-5
SUN	MAY 6	at Maryland*	W, 3-2
TUE	MAY 8	Jacksonville	cancelled
FRI	MAY 11	Clemson*	W, 11-1
SAT	MAY 12	Clemson*	L, 6-7
SUN	MAY 13	Clemson*	L, 6-11
THR	MAY 17	at Georgia Tech*	W, 17-2
FRI	MAY 18	at Georgia Tech*	W, 10-2
SAT	MAY 19 May 22	at Georgia Tech*	W, 17-11
WED FDI	MAY 23 MAY 25	vs. Wake Forest <sup>^</sup> vs. Miami <sup>^</sup>	W, 11-2
FRI SAT	MAY 25 MAY 26	vs. Clemson <sup>^</sup>	L, 3-9 L, 1-5
FRI	JUNE 1	vs. Bethune-Cookman^^	
SAT	JUNE 2		PM/7:00 PM
FRI	JUNE 8	NCAA Super-Regional	TBA
FRI	JUNE 15	College World Series	TBA
*=ACC	Game; ^ACC	C Tournament in Jacksonv	ille, FL;



1

2

\*=ACC Game; ^ACC Tournament in Jacksonville, FL; Caleb Granam ^NCAA Regional in Tallahassee, FL; CWS is in Omaha, NE Danny Rosen

### NOTING FSU IN THE NCAA TOURNAMENT

\* This is the 30th consecutive trip to the NCAA Tournament for the Seminoles and the 45th appearance overall.

\* Head Coach Mike Martin has now led his team to the NCAA's in each of his 28 years on the bench.

\* Florida State will host a regional for the 25th time in school history. The Seminoles served as a regional host in nine straight seasons before traveling to Athens, Ga. last year.

\*The Seminoles have posted a record of 70-21 (.769) while playing at home in the NCAA Regional including a mark of 20-3 in the 21st century.

\* Eleven of FSU's 18 runs to the College World Series have started in a regional played in its back yard.

\* Florida State trails only Texas for the most NCAA Tournament appearances. The Longhorns have made 51 appearances all-time to lead the nation followed by FSU with 45.

\* Since the NCAA started selecting 16 host sites in 1999, the home team has won the Regional 76 times in 112 opportunities (67.9%).

\* FSU is second all-time for wins in NCAA Regional and Super Regional play with 122.

\* No team has played more NCAA Tournament games than FSU with 184 in program history.

\* Since the bracket expanded to 64 teams in 1999, the top eight national seeds have advanced to the College World Series 42 times out of 64 opportunities.

\* All eight top seeds have never advanced to the CWS. Seven of the eight top seeds have advanced twice in 1999 and 2001.

\* Prior to 2007, Florida State has earned a top national seed four times (1999, 2000, 2002 and 2003) advancing to the CWS twice in 1999 and 2000.

### FSU'S POSTSEASON RESUME

#### ALL-TIME CONSECUTIVE REGIONALS

Miami	35
Florida State	30
Clemson	21
Oklahoma State	*19
Texas	*18
LSU	*17
Cal State Fullerton	16
Northern Colorado	*15
Georgia Tech	*14
Wichita State	*14
*Not A Current Streak	

#### ALL-TIME REGIONAL/SUPER REGIONAL WINS

Texas	
Florida State	1
Miami	
Southern California	
Oklahoma State	
Cal State Fullerton	
Stanford	
Clemson	
LSU	
Arizona State	

#### ALL-TIME REGIONAL/SUPER REGIONAL GAMES

Florida State	18
Texas	10
Miami	1
Southern California	13
Oklahoma State	12
Clemson	
Cal State Fullerton	
Stanford	11
Mississippi State	11
	10

#### ALL-TIME TOURNAMENT APPEARANCES

Texas	51
Florida State	45
Southern California	
Miami	36
Oklahoma State	35
Clemson	33
Arizona State	31
St. John's	30
Arizona	29
Oklahoma	29

1999 - Tallahassee, Fla. Regional		2003
The Citadel		Jack
Jacksonville	W, 9-2	Sout
Providence	W, 14-3	Rutg
		Sout
2000 - Tallahassee, Fla. Regional		Sout
Bethune-Cookman	W, 6-3	
Central Florida		2004
Evansville	W, 11-2	Beth
Central Florida	Ŵ, 6-1	Cent
Central Florida	W. 8-1	Cent
	,	Cent
2001 - Tallahassee, Fla. Regional		
Bethune-Cookman	W, 8-1	2005
Auburn		Arm
Auburn	Ŵ. 9-6	Aub
	,	Aub
2002 - Tallahassee, Fla. Regional		
Stetson	W. 11-8	2006
Central Florida		Jack
South Florida		Geor
	, 10 0	Geor
		Geor
		5001

#### Florida State In Regional Play Since 1999

2003 - Tallahassee, Fla. Regional	
Jacksonville	W, 6-0
South Alabama	
Rutgers	
South Alabama	
South Alabama	
2004 - Tallahassee, Fla. Regional	
Bethune-Cookman	W, 10-3
Central Florida	W, 3-2
Central Florida	L, 5-7
Central Florida	W, 19-3
2005 - Tallahassee, Fla. Regional	
Army	
Auburn	W, 4-3
Auburn	W, 10-4
2006 - Athens, Ga. Regional	
Jacksonville	W, 18-0
Georgia	W, 6-4
Georgia	
Georgia	L, 2-3

### FLORIDA STATE VS. TALLAHASSEE REGIONAL FIELD

Florida State/Mississippi State Series

in NCAA Tournament ......Series tied 4-4

FSU/MSU in NCAA Tournament

1965 - Gastonia, NC ..... MSU d. FSU 6-3

1965 - Gastonia, NC ......FSU d. MSU 6-2

1966 - Gastonia, NC ...... MSU d. FSU 4-3 1966 - Gastonia, NC ......FSU d. MSU 7-0

1970 - Gastonia, NC ......FSU d. MSU 5-4

1990 - Starkville, MS ..... MSU d. FSU 11-8 1990 - Starkville, MS ..... FSU d. MSU 11-9

1990 - Starkville, MS ......MSU d. FSU 4-3

Florida State/Stetson Series

Overall Series ...... FSU leads 38-20

in NCAA Tournament ..... FSU leads 3-2

FSU/Stetson in NCAA Tournament

1984 - Tallahassee, FL ..... STETSON d. FSU 10-7 1988 - Tallahassee, FL ..... FSU d. STETSON 10-3

1988 - Tallahassee, FL .....STETSON d. FSU 7-2

2002 - Tallahassee, FL ..... FSU d. STETSON 11-8



### **#2 Mississippi State Bulldogs** 33-20 Overall, 15-13 SEC

Overall Series ...

in Tallahassee, Fla. ...

at Neutral Site .....

\* FSU and Mississippi State have faced each other 11 times overall with 8 of those meetings occuring in the NCAA Tournament. The two schools have never met in Tallahassee in the postseason.

\* FSU has faced MSU on three previous occasions in Tallahassee with the Seminoles winning all three games. The Seminoles have outscored the Bulldogs 36-4 inside Dick Howser Stadium.

\* FSU won the last meeting in the series back in 1992, a 5-1 Seminole victory in Tallahassee.

\* Seven of the eight tournament games have been decided by four runs or less including three by one run - MSU is 2-1 in one-run contests vs. FSU.



. FSU leads 7-4

.. FSU leads 3-0

... FSU leads 3-2

#### Florida State - Mississippi State 2007 Stat Comparison

FSU	Category	MSU
.355	Team Avg	
2119	At Bats	1943
535	Runs	376
753	Hits	614
163	Doubles	110
21	Triples	8
47	Home Runs	43
474	RBI	344
72-92	Stolen Bases-Att	39-58
.519	Slugging %	
.442	On Base %	
292	Walks	186
304	Strikeouts	352
3.55	Team ERA	4.90
.243	Opponents BA	298
58	Errors	72
.974	Fielding %	



FSU	Category	STETSON
47-11	Record	
.355	Team Avg	
2119	At Bats	2101
535	Runs	378
753	Hits	635
163	Doubles	
21	Triples	
47	Home Runs	
474	RBI	336
72-92	Stolen Bases-Att	
.519	Slugging %	
	On Base %	
292	Walks	209
304	Strikeouts	357
3.55	Team ERA	3.65
.243	Opponents BA	
58	Errors	
.974	Fielding %	



in Tallahassee, Fla.

at Neutral Site .....

### **#3 Stetson Hatters** 41-19 Overall, 21-6 Atlantic Sun



\* FSU and Stetson have faced each other 58 times overall, including five times in the NCAA Tournament with FSU maintaining a 3-2 edge in the series.

\* FSU has won two straight over Stetson in regional action as all five previous NCAA Tournament meetings have occurred in Tallahassee.

\* The Seminoles have won six straight in the series taking all four games in 2005. All six games during the streak have been decided by four runs or less including a pair of Regional games ('92, '02).

\* In 1988, Stetson eliminated FSU from the Tallahassee Regional with a 7-2 victory. The Hatters lost to Florida 8-0 in the regional final that year.



## 33-25 Overall, 16-1 MEAC

\* Florida State and Bethune-Cookman have faced each other just three times overall with all three meetings coming in the NCAA Tournament.

\* The Seminoles have outscored the Wildcats 24-7 in their three previous NCAA Tournament games all played in Tallahassee.

\* This is Bethune-Cookman's first trip to Tallahassee since 2004 when the Wildcats feel to the Seminoles 10-3 in the first game of the regional.

\* The Wildcats are making their eighth all-time appearance in the NCAA Tournament with all eight appearances coming in the last nine years.

# **#4 Bethune-Cookman Wildcats**

#### Florida State/Bethune-Cookman Series Overall Series ..... .... FSU leads 3-0 in Tallahassee, Fla. ..... FSU leads 3-0 at Neutral Site ..... .....None in NCAA Tournament ...... FSU leads 3-0

#### FSU/BCU in NCAA Tournament

2000 - Tallahassee, FL .	FSU d. BCU 6-3
2001 - Tallahassee, FL .	FSU d. BCU 8-1
2004 - Tallahassee, FL .	FSU d. BCU 10-3



...... FSU leads 25-12

...None

#### Florida State - Bethune-Cookman 2007 Stat Comparison

FSU	Category	BCU
47-11	Record	
.355	Team Avg	
	At Bats	
535	Runs	
753	Hits	557
163	Doubles	85
21	Triples	
47	Home Runs	39
474	RBI	317
72-92	Stolen Bases-Att	90-132
.519	Slugging %	
.442	On Base %	
292	Walks	
304	Strikeouts	
3.55	Team ERA	3.80
	Opponents BA	
58	Errors	
.974	Fielding %	

FSU'S 2007 RECORDS
Overall
Home
Away
Neutral 1-3 vs. Ranked Teams 11-6
Vs. Ranked Teams
On ACC Select
ACC
ACC Home
ACC Away 12-3
VS. SEC
vs. Big South
vs. Colonial
vs. Southern 3-0
vs. Atlantic Sun
vs. MAAC 3-0
vs. Big Ten
Extra Innings 1-0
Morning Start0-0
Afternoon Start
Evening Start
In Florida
In Georgia
In Maryland 3-0
In North Carolina
On Monday 0-0
On Tuesday 4-1
On Wednesday1-2
On Thursday1-0
On Friday
On Saturday 13-4
On Sunday 12-3
In February 14-0
In March 14-2
In April 11-5
In May 8-4
In June 0-0
FSU scores 0-3 runs1-4
FSU scores 4-7 runs14-7
FSU scores 8 + runs 32-0
Opp scores 0-3 runs 31-0
Opp scores 4-7 runs 12-5
Opp scores 8 + 4-6
FSU homers 21-6
Opponent homers 13-6
FSU has more hits 44-3
Opp has more hits2-7
Hits are tied1-1
versus LHP (Starter)21-3
versus RHP (Starter)
when a reliever pitches 47-11
when Burge pitches 17-8
when Chambers pitches
when Fairel pitches
when Graham pitches 10-3
when Henry pitches16-1
when Hyde pitches 13-5
when Jarvis pitches
when Marshall pitches 14-8
when O'Dell pitches
when Posey pitches
when Rosen pitches
when Strauss pitches
when Tucker pitches
when Whitmer pitches 11-1 Last 5 Games
Last 5 Games
Current Streak Lost 2
FSU wears Garnet
FSU wears Gold
FSU wears Gray
FSU wears White Pinstripes
FSU wears Gray Pinstripes
In one-run games
In two-run games
As the No. 1 team
As the 100. I team

#### FSU IN THE NCAA TOURNAMENT

This is Florida State's 30th consecutive trip to NCAA Regional, which is the second-longest streak in the nation behind only Miami (35). Overall, this is Florida State's 45th NCAA Regional, which is the secondmost ever trailing only Texas. The Seminoles and Longhorns are the only two schools to ever play in 40 NCAA Regional Tournaments. The Seminoles are 147-98 all-time in NCAA Tournament play, a record that includes 18 trips to the College World Series (25-36). Only three teams (Miami, Texas and Southern California) have more wins in NCAA Tournament play and the College World Series than Florida State and only nine schools in all of college baseball have more than 100 wins in postseason play. Florida State earned a top 8 national seed for the fifth time in school history as the Seminoles enter the 2007 postseason with a No. 6 overall seed. FSU also earned a top seed in 1999 (#2), 2000 (#6), 2002 (#1) and 2003 (#1). The Seminoles have advanced to the CWS twice as a national seed both in 1999 and 2000.

#### NCAA TOURNAMENT WINS

Florida State and Texas are the two most successful programs in the history of college baseball in almost every category and the two powerhouses are once again squaring off in a fight over another record. Coming into the 2007 NCAA Tournament the two teams are first and second for the most program victories in Regional/Super Regional play with Texas (124) and FSU (122). They are the only two schools in NCAA Baseball history with over 120 wins in NCAA Tournament play (not including the World Series). Only three schools have ever won more than 100 Regional/ Super Regional games and two are from the state of Florida (FSU & Miami). Texas has been in regional play six more times than the Seminoles giving the Longhorns an average of 2.5 wins per appearance compared to 2.8 for FSU. The Hurricanes lead both schools winning an average of 3.2 games per tournament appearance.

NCAA TOURNAMENT WINS			
<u>School</u>	Wins	W/App.	
Texas	124	2.5	
Florida State	122	2.8	
Miami	116	3.3	
Southern Cal	97	2.7	
Oklahoma St	88	2.6	
Cal St. Fullerton	86	3.0	

#### **OPENING NCAA TOURNAMENT PLAY**

Florida State has won 14 straight regional openers, a streak that goes back to 1992. During that streak the Seminoles have been in only one game that was decided by a single run (2005 vs. Army). The Seminoles have an aggregate scoring lead of 146-43 over the 14-game stretch. The largest margin of victory was 18 runs performed twice the first coming in 1999 when the Seminoles defeated The Citadel 24-6. Last

year, FSU defeated Jacksonville 18-0 in the opening round in Athens, Ga. Under head coach Mike Martin the Seminoles are 24-3 in the opening game of a regional. Prior to Martin's arrival, the Seminoles were 11-7.

#### FSU VERSUS THE TOURNAMENT FIELD

The Seminoles enter the 2007 NCAA Baseball Tournament having played 20 games against six teams who qualified for this year's tournament. Overall, FSU went 12-8 versus the 2007 field and 2-1 against North Carolina, the lone No. 1 seed of the six teams that the Seminoles have played. FSU has a .500 or better record against five of the six teams with the only sub .500 record coming against Clemson. The Tigers took 3-of-4 from the Seminoles in 2007 including two in Tallahassee. FSU posted a 7-3 mark on Mike Martin Field against four of these teams. Here is a look at who FSU faced:

No. 3 - Wake Forest	4-0
No. 1 - North Carolina	2-1
No. 2 - NC State	2-1
No. 2 - Miami	2-2
No. 4 - Jacksonville	1-1
No. 2 - Clemson	1-3

#### NOLES WITH POSTSEASON EXPERIENCE

\* Senior Michael Hyde is 1-0 in two career NCAA starts...Hyde has thrown 11 combined innings allowing just two runs on eight hits...he has posted eight strikeouts and only two walks...he is limiting the opposition to a .200 batting average...Hyde earned a no decision against Army in 2005 and defeated Jacksonville in 2006.

\* Senior Bryan Henry is 1-2 in three career NCAA Tournament starts...in 2005, he pitched the only complete game of his career as he led the Seminoles to a 4-3 win over Auburn...he struck out 10 while giving up three runs on six hits...Henry suffered losses against Georgia (2006) and Florida (2005).

\* Brian Chambers, Travis Burge and Jimmy Marshall have each made relief appearances in the NCAA Tournament with Chambers the more experienced of the trio with an inning of work to his credit in 2005...all three have worked a combined 8.1 innings without giving up an earned run.

\* Jack Rye is a career .290 hitter in NCAA action registering nine hits in 31 at-bats...he has a double, three runs scored and three RBI's.

\* The NCAA postseason has not been kind to Tony Thomas, Jr. as the junior second baseman is batting just .250 (8-for-32) in nine career games...three of his eight hits have gone for extra bases including two home runs.

\* In his first season, Buster Posey hit .353 as he started at shortstop in all four NCAA games last year...he went 6-for-17 and tied Shane Robinson with a team-high five runs scored.

\* Dennis Guinn played in all four games in 2006 hitting .333...Mark Gildea and Tommy Oravetz each recorded one hit in the postseason a year ago.

#### PROBABLE STARTERS FOR FLORIDA STATE IN ACC TOURNAMENT

\*\* Senior Bryan Henry will make his 18th start in the NCAA Tournament this weekend in Tallahassee. Henry suffered his first loss of the season last week in the ACC Tournament as FSU fell to Clemson 5-1. The senior right hander went 5.1 innings giving up four runs, two earned, on nine hits. Henry posted a perfect 14-0 record in 16 starts during the regular season as he posted an ERA of 2.50. He currently stands at 14-1 with an ERA of 2.54. Henry has now posted at least seven or more strikeouts in 10 of his 17 starts this season and in nine of his last 13 outings. Henry has pitched a season-high eight innings five times this season including four ACC games and in back-to-back contests against North Carolina and Miami. He threw eight innings in his first outing against Clemson as he allowed just one Tiger run on eight hits. The Tallahassee, Fla., native pitched eight innings of four-hit ball against North Carolina and then against Boston College, Henry tallied eight innings allowing one run on four hits while striking out 10. He has allowed a run or less in nine of his 17 starts this season. He kept Indiana scoreless on six hits, while giving up one run on four hits to both BC and UNC. He has worked four games this year where he has pitched at least six innings without issuing a free pass. Henry has made 29 career starts against league opponents posting a career record of 18-6 with an ERA of 2.74. He has registered 169 strikeouts against ACC teams and just 50 walks. Henry enters the NCAA Tournament with three career starts and a record of 1-2. He has thrown 21 innings and an ERA of 6.42 with 15 strikeouts and five walks. Henry recorded his only complete game of his career in a 4-3 victory over Auburn in 2005, a game in which he struck out 10 Tiger batters.

\*\* Senior Michael Hyde will get the start against Bethune-Cookman on Friday night, which will mark his 16th start of the season. Hyde registered FSU's lone win in this year's ACC Tournament leading the Seminoles over Wake Forest 11-2. The senior right hander threw six solid innings allowing two runs on four hits. He walked four and struck out four in earning his careerhigh 10th win of the season. It was Hyde's longest outing since he threw six innings back on April 14 against Virginia Tech, a game in which he earned a no decision. Hyde tied a career-high for wins in a season with his ninth in FSU's 20-5 victory over Maryland in College Park. After starting the season with eight straight wins, Hyde is just 2-2 in his last seven starts but has recorded victories in two of his last three outings. The Tallahassee, Fla., native is second on the team in victories (10) and in ERA with a mark of 3.35. He has worked into the fifth inning in 11 of his 15 starts. Hyde has lost just three games in his last 26 starts dating back to last year. He worked a season-high 7.0 innings against Boston College. The senior right hander is 18-3 in his last 26 starts for the Seminoles dating back to last year, while posting a career mark of 26-5 as a member of the Garnet and Gold. Hyde has 22 career starts to his credit against ACC opponents as he has compiled a record of 10-2 with a 4.77 ERA. Hyde is 1-0 with two career starts in the NCAA Tournament. The right hander has thrown 11 innings in the tournament the last two seasons posting a career ERA of 1.64. Opponents are hitting just .200 off Hyde in the postseason as he has accumulated 11 strikeouts and issued just three walks.

\*\*\* Junior **Ryan Strauss** has started 15 games for Florida State this season posting a 9-3 mark with an ERA of 3.70. Strauss started game two of the ACC Tournament against Miami and suffered the loss as he worked 4.2 innings giving up five runs on six hits. The junior right hander started in the regular season finale at Georgia Tech as he worked four innings allowing just one run on four hits in earning a controlled start victory. It was his first win on the road this season and his first victory since throwing seven innings in a win against Virginia Tech back on April 15. The junior right hander has pitched at least six innings in nine of his 15 starts in 2007, while throwing into the seventh in four of his last 11 outings. The Tampa, Fla., native set career-highs in innings pitched (8) and strikeouts (8) against Indiana. He threw seven innings in back-to-back league games earning victories over Wake Forest and Boston College and then returned home to pitch seven innings in a win over Virginia Tech. He has started 10 games against ACC teams this season posting a mark of 5-3 with an ERA of 4.84. Strauss will look to make his first start in the NCAA Tournament in 2007.

\*\* Sophomore **Bo O'Dell** has five starts to his credit in 2007, including a Sunday start against UNC Asheville back on February 11. The right hander is 3-1 on the year with a 5.06 ERA. O'Dell pitched a career-high six innings in a mid-week start against Jacksonville. He gave up just one run on five hits and struck out three for his third victory of the season. O'Dell has posted 24 strikeouts compared to 12 walks in 13 appearances this year. The Kissimmee, Fla., native has six appearances in ACC play and worked 5.1 innings of solid relief against Duke. Against the Blue Devils, O'Dell gave up one run on two hits while striking out three. He has pitched an 2.2 innings over the last three weeks including 1.1 shutout innings against Miami in the ACC Tournament. He has thrown against Clemson and in the series finale against Georgia Tech. O'Dell has not started a game in the NCAA Tournament.

### **STARTERS BY SERIES (2007)**

Tennessee: Henry, Hyde, Strauss UNC Asheville: Henry, Hyde, O'Dell Hofstra: Henry, Hyde, Strauss Florida: O'Dell Appalachian State: Henry, Hyde, Strauss North Florida: O'Dell Siena: Henry, Strauss, Hyde Indiana: Henry, Hyde, Strauss Wake Forest: Henry, Hyde, Strauss Jacksonville: Graham Boston College: Henry, Hyde, Strauss North Florida : Graham Duke: Henry, Hyde, Strauss Florida: Graham NC State: Henry, Hyde, Strauss Jacksonville: O'Dell Virginia Tech: Henry, Hyde, Strauss Florida: O'Dell North Carolina: Henry, Hyde, Strauss Miami: Henry, Strauss, Rosen Maryland: Henry, Hyde, Rosen Clemson: Henry, Rosen, Strauss Georgia Tech: Henry, Hyde, Strauss ACC Tournament: Hyde, Strauss, Henry

### Vs. RANKED TEAMS (11-6)

<u>Date</u>	<u>Opponent (Highest Rank)</u> <u>Result</u>
2/2	Tennessee (11)W, 9-2
2/3	Tennessee (11)W, 4-0
2/4	Tennessee (11) W, 19-7
4/3	vs. Florida (22) in Jacksonville L, 7-16
4.6	at NC State (21)W, 10-4
4/7	at NC State (21)L, 6-8
4/8	at NC State (21)W, 6-5
4/20	North Carolina (2)W, 4-2
4/21	North Carolina (2)W, 5-4
4/22	North Carolina (2)L, 6-10
5/11	Clemson (16)W, 11-1
5/12	Clemson (16)L, 6-7
5/13	Clemson (16)L, 6-11
5/17	at Georgia Tech (29)W, 17-2
5/18	at Georgia Tech (29)W, 10-2
5/19	at Georgia Tech (29)W, 17-11
5/26	vs. Clemson (15) in Jacksonville .L, 1-5

## 2007 BULLPEN GAME-BY-GAME

Date	<u>Opp. (W-L-ND)</u>	IP	H	<u>R</u>	<u>ER</u>	BB	<u>K</u>
2/2	Tennessee (ND)	3.0	3	2	2	2	2
2/3	Tennessee (ND)	2.2	0	0	0	2	2
2/4	Tennessee (ND)	4.0	5	3	3	2	4
2/9	UNC Asheville (W)	5.0	5	2	1	2	9
2/10	UNC Asheville (ND)	4.0	1	1	0	3	3
2/11	UNC Asheville (ND)	5.0	5	1	1	3	3
2/16	Hofstra (ND)	3.0	2	0	0	1	3
2/17	Hofstra (ND)	4.0	2	1	1	2	7
2/18	Hofstra (ND)	3.0	2	2	0	2	4
2/20	Florida (W)	7.2	5 4	2	2	3 2	5 4
2/23	Appalachian St. (ND - SV)	3.2		2	2		
2/24	Appalachian St. (ND)	2.1 3.0	2 2	1 6	1 6	0 7	1 4
2/25 2/27	Appalachian St. (ND - SV) North Florida (ND)	5.0 4.0	2 1	0	0	0	4 6
3/2	Siena (ND - SV)	4.0 3.0	3	3	1	2	3
3/2	Siena (W)	3.0 4.0	4	5 0	0	0	2
3/4	Siena (ND)	4.0 3.0	4	0	0	0	4
3/4 3/9	Indiana (ND)	3.0 1.0	5 1	0	0	0	4
	× ,	1.0 4.0	1	2	2	2	1 6
3/10 3/11	Indiana (ND) Indiana (ND)		2	2	2	2	0
3/11	Indiana (ND) Wake Forest (W)	1.0 5.0	0 3	2	2	3	4
			5 5	2	2		
3/17 3/18	Wake Forest (ND - SV) Wake Forest (ND)	3.1 2.0	5 0	3 0	3 0	4 0	6 4
3/21	Jacksonville (ND)	4.0	0	0	0	1	2
3/23 3/24	Boston College (ND)	1.0	1 1	0 1	0 1	0	2 2
	Boston College (ND)	2.0				1	
3/25	Boston College (ND)	2.0	0	0	0	1	3
3/27	North Florida (ND)	3.0	1	0	0	0	3 5
3/30	Duke (ND)	3.0	3	1	1	1	
3/31	Duke (ND)	6.1	3	2 1	2	1	3 2
4/1 4/3	Duke (ND - SV)	3.0 6.1	3 9	10	1 9	0 8	7
4/5	Florida (ND) NC State (ND)	2.0	3	10	9	0 0	3
4/0 4/7		2.0 5.1	3 7	2	2	0	3 4
4/7	NC State (ND) NC State (W - SV)	5.1 5.1	4	2 1	1	2	4 5
4/0	Jacksonville (ND)			1		2	3
4/10	Virginia Tech (ND)	3.0 3.0	1 1	1	0 1	2	3 2
4/13	Virginia Tech (W - SV)	3.0	1	1	0	1	3
4/14	Virginia Tech (ND)				3		
4/15	Florida (ND)	2.0 6.1	5 5	4 0	3 0	1 4	0 8
4/18	North Carolina (ND - SV)	0.1 1.0	5 2	1	1	4	0
4/20	North Carolina (W - SV)	5.2	4	4	4	2	6
4/21	North Carolina (W - SV)	5.2 5.1	4 10	4 5	4 5	2	1
4/22	Miami (ND - SV)	5.1 1.0	10	0	0	0	0
4/27	Miami (W - SV)	7.0	7	4	4	1	0
4/28	Miami (ND)	4.0	7 7	4	4	0	2
5/4	Maryland (ND)	4.0 3.0	3	0	0	1	4
5/5	Maryland (ND)	3.0	1	0	0	0	4
5/6	Maryland (ND - SV)	5.1 1.2	1	0	0	0	4
5/11	Clemson (ND)	1.2	2	0	0	0	1
5/12	Clemson (L)	5.0	2 7	4	4	6	4
5/12	Clemson (ND)	5.0 5.2	7	4	4 6	2	4
5/17	Georgia Tech (ND - SV)	3.2 3.0	0	0	0	1	2
5/18	Georgia Tech (W)	5.0 6.1	5	0	0	1	5
5/18	Georgia Tech (ND)	5.0	8	10	7	7	9
5/23	Wake Forest (ND)	3.0 3.0	о З	0	0	1	2
5/25	Miami (ND)	3.0	5	4	4	2	2
5/25	Clemson (ND)	5.1 2.2	5 1	4	4	2	3
5/20		2.2	1	1	1	5	5

## 2007 STARTERS GAME-BY-GAME

RHP	Bryan Henry (14-1, 2.54 ERA)	)						
Date	Opp. (W-L-ND)	<u>IP</u>	<u>H</u>	<u>R</u>	<u>ER</u>	<u>BB</u>	<u>K</u>	
2/2	Tennessee (W)	6.0 4.0	4	0	0	$0 \\ 2$	11	1
2/9 2/16	UNC Asheville (ND) Hofstra (W)	4.0 6.0	7 6	6 1	6 1	2 1	5 2	1
2/23	Appalachian State (W)	5.1	8	1	1	1	2	1
3/2	Siena (W)	6.0	3	1	0	0	7	1
3/9 3/16	Indiana (W) Wake Forest* (ND)	$\begin{array}{c} 8.0 \\ 6.0 \end{array}$	6 5	$\begin{array}{c} 0\\ 4\end{array}$	0 4	$\begin{array}{c} 0\\ 4\end{array}$	7 7	
3/23	Boston College* (W)	8.0	4	1	1	2	10	
3/30	at Duke* (W)	6.0	6	2	2	2	5	
4/6 4/13	at NC State* (W) Virginia Tech* (W)	7.0 6.0	6 2	3 0	3 0	2 1	7 9	
4/15	North Carolina* (W)	8.0	2 4	1	1	2	8	
4/27	at Miami* (W)	8.0	8	6	4	1	8	
5/4	at Maryland* (W)	6.0	5	3	3	3	6	
5/11 5/17	Clemson* (W) at Georgia Tech* (W)	$\begin{array}{c} 8.0 \\ 6.0 \end{array}$	8 6	1 2	$\frac{1}{2}$	0 3	8 5	l
5/26	vs. Clemson (L)	5.1	9	2 4	$\frac{2}{2}$	1	5	
RHP I	Michael Hyde (10-2, 3.35 ER	4)						
Date	Opp. (W-L-ND)	<u>IP</u>	H	R	$\underline{ER}$	BB	<u>K</u>	
2/3	Tennessee (W) UNC Asheville (W)	6.1 5.0	2 5	0 3	0 5	3 2	$\frac{10}{2}$	l
2/10 2/17	UNC Asheville (W) Hofstra (W)	5.0 5.0	5 1	3 0	5 0	$\frac{2}{2}$	$\frac{2}{2}$	
2/24	Appalachian State (W)	6.2	4	1	1	$\frac{2}{0}$	7	l
3/4	Siena (W)	6.0	4	3	3	2	4	l
3/10	Indiana (W) Walza Forest* (W)	5.0	4	0	0	1	7	
3/17 3/24	Wake Forest* (W) Boston College* (W)	5.2 7.0	4 8	$0 \\ 2$	0 2	1 0	5 4	
3/24	at Duke* (L)	1.2	8 7	2 6	2 6	1	4	
4/7	at NC State* (L)	2.2	4	6	1	4	1	
4/14	Virginia Tech* (ND)	6.0	6	2	2	1	3	
4/21	North Carolina* (ND)	3.1	1	05	$0_{2}$	2	3	
5/5 5/18	at Maryland* (W) at Georgia Tech* (ND)	5.2 2.2	6 3	5 2	3 1	1 3	2 2	
5/23	vs. Wake Forest (W)	6.0	4	2	2	4	4	
RHP I	Ryan Strauss (9-3, 3.70 ERA)							
Date	Opp. (W-L-ND)	<u>IP</u>	H	<u>R</u>	ER	<u>BB</u>	<u>K</u>	
$\frac{2}{4}$	Tennessee (W)	5.0	6	4	4	2	2	
2/18 2/25	Hofstra (W) Appalachian State (W)	$\begin{array}{c} 6.0 \\ 6.0 \end{array}$	5 5	$\frac{1}{2}$	1 2	$\begin{array}{c} 0 \\ 1 \end{array}$	3 5	
3/3	Siena (ND)	5.0	5	3	$\frac{2}{0}$	3	3	
3/11	Indiana (W)	8.0	3	0	0	0	8	
3/18	Wake Forest* (W)	7.0	5	1	1	4	4	
3/25	Boston College* (W)	7.0	2	0	0	2	4	
4/1 4/8	at Duke* (W) at NC State* (ND)	6.0 3.2	8 7	4 4	4 4	2 4	$\frac{1}{2}$	
4/15	Virginia Tech* (W)	7.0	4	1	1	3	4	
4/22	North Carolina* (L)	3.2	10	5	5	2	4	
4/28	at Miami* (ND)	2.0	4	4	1	4	2	
5/13 5/19	Clemson* (L) at Georgia Tech* (W)	3.1 ^4.0	5 4	4 1	4 1	2 1	5 3	
5/25	vs. Miami (L)	4.2	4 6	5	5	3	1	
RHP I	Bo O'Dell (3-1, 5.06 ERA)							
Date	Opp. (W-L-ND)	IP	H	<u>R</u>	<u>E R</u>	BB	K	
2/11	UNC Asheville (W)	^4.0	2	0	0	1	4	
2/20	at Florida (ND) North Florida (W)	1.1 5.0	4	4	4	1	1	
2/27 4/10	North Florida (W) Jacksonville (W)	5.0 6.0	5 5	3 1	3 1	1 1	4 3	
4/18	Florida (L)	2.2	6	5	5	2	1	
RHP (	Caleb Graham (1-2, 4.00 ERA							
Date	Opp. (W-L-ND)	<u>IP</u>	H	<u>R</u>	$\underline{ER}$	$\frac{BB}{2}$	<u>K</u>	
3/21 3/27	at Jacksonville (L) North Florida (W)	4.0 6.0	5 2	5 0	$1 \\ 0$	2 2	3 5	
4/3	at Florida (L)	1.2	4	6	6	3	0	
RHP I	Danny Rosen (2-1, 4.60 ERA)							
<b>RHP</b> I Date	Danny Rosen (2-1, 4.60 ERA) Opp. (W-L-ND)	<u>IP</u>	<u>H</u>	<u>R</u>	<u>ER</u>	<u>BB</u>	<u>K</u>	
<u>Date</u> 3/21	<u>Opp. (W-L-ND)</u> at Miami* (L)	4.0	5	4	3	4	3	
<u>Date</u> 3/21 5/6	<u>Opp. (W-L-ND)</u> at Miami* (L) at Maryland* (W)	$\overline{4.0}$ 7.1	5 4	$\frac{4}{2}$	3 2	$\frac{4}{0}$	3 12	
<u>Date</u> 3/21 5/6 5/12	<u>Opp. (W-L-ND)</u> at Miami* (L)	4.0	5	4	3	4	3	

#### FLORIDA STATE IN ACC PLAY

Florida State ended the season sweeping its final two road series (at Maryland and at Georgia Tech) en route to claiming its first Atlantic Division title and the top seed in the ACC Tournament. The Seminoles set a school record for the most road wins in a single season in ACC play with 12 thanks to their three-game sweep over Georgia Tech to end the regular season. FSU posted identical home and away records of 12-3 in 2007. The Seminoles won all five road series this season, while winning nine of 10 ACC series overall. FSU's only series loss came at the hands of Clemson. The Garnet and Gold registered five series sweeps in league play taking all three games from Wake Forest, Boston College, Virginia Tech, Maryland and Georgia Tech. FSU reached the 20-win plateau in game two against Maryland marking the third time in school history that Florida State has won 20 or more ACC games in a season. FSU's 24 wins in 2007 not only set the school record for the most league victories, but it tied the conference record set last season by Clemson. With two victories over Miami in Coral Gables, Florida State surpassed last year's ACC win total of 16. Since joining the league in 1992, FSU is the only team in the ACC to post 14 or more league wins in each of the last 16 seasons. This year Florida State won its first seven conference games before falling at Duke in game two of the series. It was the Seminoles' best start in ACC play since 1999 when the Garnet and Gold started 13-0. Since joining the ACC in 1992, FSU started league play winning its first six games three times.

#### <u>30-100-30</u>

Tony Thomas, Jr. became the first Seminole in Florida State history to record 30 doubles, 100 hits and 30 stolen bases in a single-season as he registered his 30th stolen base of the season in game three of the ACC Tournament against Clemson in Jacksonville. Thomas currently sits with 32 doubles and 107 hits as well as 30 stolen bases in 2007.

#### **14 WINS FOR HENRY**

With a 14-1 record heading into this week's regional tournament, Bryan Henry made Florida State history becoming just the third pitcher to reach the 14-win plateau in a single season since FSU joined the ACC back in 1992. He also became the eighth pitcher all-time with 14 or more wins in school history as he tied Richie Lewis who reached 14 wins in 1986. Mike Loynd holds the all-time single-season record with 20 wins in 1986.

Henry's win over Georiga Tech in FSU's regular season series finale marked career victory No.

32 for Henry, moving him into sole possession of eighth place all-time on the career wins list at Florida State. The senior right hander moved past Jon McDonald (31), Randy Choate (29) and Jeff Gray (28) on the career wins list this season. Henry needs two more victories to tie Jonathan Johnson for seventh place all-time.

#### ACC ACCOLADES

Tony Thomas, Jr. became the fourth Seminole student-athlete to garner ACC Player of the Year honors and the first since 2001. Thomas currently leads the league in seven statistical categories and is ranked in the top 10 in four others. The Valrico, Fla., product leads or is tied for the lead, in the ACC in batting average (.442), hits (107), runs scored (87), doubles (32) triples (6), total bases (184), on base percentage (.537) and slugging percentage (.760). In addition, Thomas is third in stolen bases (30) and is tied for fourth with 11 home runs. Thomas joins J.D. Drew (1997), Marshall McDougall (1999) and John-Ford Griffin (2001) as past Seminoles to be recognized as ACC Player of the Year.

Bryan Henry was named ACC Pitcher of the Year after finishing the regular season with a perfect 14-0 record and a 2.50 earned run average. The Tallahassee, Fla., senior recorded his 14 wins in only 16 starts this season and along with Thomas, was named as a semifinalist for the Dick Howser Trophy and the Golden Spikes Award. In addition to the NCAA-best 14 wins, including nine in ACC play, Henry leads the ACC in strikeouts (112), innings pitched (109.2) and is seventh in opponents' batting average (.240). Henry sits eighth all-time with 32 career wins at FSU and became just the eighth pitcher all-time to record 14 or more wins in a single season.

Mike Martin was voted by his peers as ACC Coach of the Year for the fifth time in his career after leading the Seminoles to the Atlantic Division title and the No. 1 seed in the ACC Baseball Tournament. Florida State finished the regular season with a 46-9 overall record and, with its' 24-6 record in league play, tied the ACC singleseason conference game win mark of 24 set by Clemson a year ago. Martin was previously honored as the top coach in the league in 1996, 1998, 1999 and 2001.

With six first-team selections, Florida State joined the 1977 Clemson Tigers as the only other school in conference history to place six student-athletes on the first team. It also marks the most first-team selections in school history surpassing the previous record of four set three times in 1996, 1999 and 2000. Joining Thomas and Henry on this year's first-team are sopho-

#### SEASON GAME HIGHS

(As of 5/28/2007)

#### TEAM - BATTING

At bats:
Runs Scored:
Hits:
RBI's:
Doubles:
Triples:
Home Runs:
Total Bases:
Walks: 13 (vs. Georgia Tech 5/19)
Strikeouts: 11 (vs. Wake Forest 3/17)
Sac Hits: 4 (vs. North Carolina 4/20)
Sac Flies:
Stolen Bases:4 (vs. Appalchian St. 2/23)
Hit by Pitch:
Runners LOB: 14 (vs. Virginia Tech 4/15)

#### TEAM - FIELDING

Putouts:	33 (vs. Wake Forest 3/16)
Assists:	17 (vs. Hofstra 2/18)
Errors: 4	(vs. UNC Asheville 2/10)
DP's Turned:	3 (vs. Tennessee 2/4)

#### **TEAM - PITCHING**

Innings Pitched: 11 (vs. Wake Forest 3/16)
Runs Allowed: 16 (vs. Florida 4/3)
Earned Runs: 15 (vs. Florida 4/3)
Walks Allowed: 11 (vs. Florida 4/3)
Strikeouts:
Hits Allowed: 20 (vs. North Carolina 4/22)
Doubles Allowed: 5 (vs. North Florida 2/27)
Triples Allowed:
Homers Allowed: 4 (vs. Florida 4/3)

#### **INDIVIDUAL - BATTING**

RBI's:7
(Buster Posey vs. Miami 4/28)
Hits:
(Mark Hallberg vs. Maryland 5/5)

#### **INDIVIDUAL - FIELDING**

Putouts: 16
(Brandon Reichert vs. Hofstra 2/18)
Assists:
(Tony Thomas, Jr. vs. Hofstra 2/18,
NC State 4/8, Georgia Tech 5/18)

#### **INDIVIDUAL - PITCHING**

### ALL DIVISIONS: COACHING RECORDS - VICTORIES

СОАСН	LAST SCHOOL	YRS	RECORD	WIN PCT
1) Gordie Gillespie*	St. Francis, Ill.	54	1,741-893-1	.661
2) Augie Garrido*	Texas	38	1,627-753-8	.683
3) Gene Stephenson*	Wichita State	29	1,601-530-3	.751
4) Larry Hays*	Texas Tech	36	1,483-830-3	.641
5) Mike Martin*	Florida State	28	1,482-504-4	.746
6) Chuck Hartman	Virginia Tech	46	1,444-816-8	.638
7) Don Schaly	Marietta	40	1,438-329-13	.812
8) Cliff Gustafson	Texas	29	1,427-373-2	.792
9) Rod Dedaux	USC	44	1,342-597-16	.691
10) Larry Cochell	Oklahoma	39	1,331-813-3	.621
Records current throug	gh games 5/30/2007 *=a	ctive coach		

#### CAREER RECORDS WATCH

	<u>NEEN NECUNDS WATCH</u>
ERA (2	<u>200+ IP)</u>
1.43	Gene Ammann 1968-70
1.79	Wayne Vincent 1966-68
1.88	Marv Stringfellow 1965-67
2.18	Jonathan Johnson 1993-95
2.25	Danny O'Brien 1973-75
2.37	Paul Wilson 1992-94
2.40	Larry Jones 1974-77
2.56	Daniel Hodges 2000-03
2.58	Bryan Henry 2005-07
2.58	Bill Fuller 1970-73
Wins	
49	Doug Little 1983-86
45	Mike Loynd 1983-86
42	Matt Lynch 2000-03
41	Blair Varnes 1999-02
38	Richie Lewis 1985-87
25	D D 1 1000 00

41	Blair Varnes 1999-02	
38	Richie Lewis 1985-87	
35	Roger Bailey 1990-92	
34	Jonathan Johnson 1993-95	
32	Bryan Henry 2005-07	
31	Jon McDonald 1998-00	
29	Randy Choate 1995-97	

#### Relief Appearances

136	Kevin Lynch 2002-05				
127	Daniel Hodges 2000-03				
111	Zach Diaz 1996-99				
106	Matt DiBlasi 2003-06				
98	Mike DiBlasi 1997-00				
92	Ricky Kimball 1998-91				
86	Brian Chambers 2004-07				
86	Chris Ginn 1998-01				
85	Chris Chavez 1996-99				
Triple	e				
19					
19	Stephen Drew 2002-04 Luis Alicea 1984-86				
14					
14	Tony Thomas, Jr 2005-07				
14	Mickey Lopez 1993-95				
Hit by	Pitch				
61	Karl Jernigan 1998-01				
46	Jose Zabala 1995-98				
41	Brett Groves 1998-00				
37	Bryan Zech 2001-03				
32	Mark Barineau 1981-83				
31	Tony Thomas, Jr 2005-07				
29	Scott Zech 1994-97				
SEASON DECODD WATCH					
	ASON RECORD WATCH Sacrifices				
	Mark Hollborg T 2rd				
17	Mark HallbergT-3rd				

17	
Double	<u>es</u>
32	Tony Thomas, Jr 3rd
Triples	<u>s</u>
6	Tony Thomas, Jr T-7th
<u>On Ba</u>	<u>se Percentage</u>
.537	Tony Thomas, Jr4th
<u>Battin</u>	<u>g Average (200 + AB)</u>
.442	Tony Thomas, Jr 3rd

### 2007 HITTING STREAKS

Name	Career	Season	Current
Tony Thomas, Jr.	20	20	13
Jack Rye	20	20	6
Mark Gildea	11	5	5
Travis Anderson	7	5	2
D'Vontrey Richardson	n 7	7	1
Mark Hallberg	16	16	
Buster Posey	15	15	
Jason Stidham	13	13	
Dennis Guinn	14	7	
Brandon Reichert	7	7	
Ohmed Danesh	4	4	
Ruairi O'Connor	4		
Tommy Oravetz	4	4	
Brady Thomas	4	4	
Josh Spivey			

### 2007 MULTI-HIT GAMES

Name	2	3	4	5+	тот
Fony Thomas, Jr	23	9	4	0	36
Mark Hallberg	26	4	0	1	31
Buster Posey	21	9	0	0	30
ason Stidham	22	4	2	0	28
ack Rye	18	6	1	0	25
Brandon Reichert	15	5	0	0	20
Dennis Guinn	_ 9	3	1	0	13
Mark Gildea	_ 7	5	1	0	13
O'Von. Richardson	_ 6	5	0	0	11
Ruairi O'Connor	_ 5	1	0	0	6
Dhmed Danesh	_ 4	1	0	0	5
Fravis Anderson	_ 3	1	0	0	4
Fommy Oravetz	_ 2	0	0	0	2

### 2007 MULTI-RBI GAMES

07						
97	Name	2	3	4	5+	тот
	Jack Rye	_ 9 _	6	0	1	16
	Mark Hallberg	_ 11 _	3	0	1	15
Brd	Buster Posey	_ 9 _	4	1	1	15
	Jason Stidham	_ 7	2	2	0	11
Brd	Dennis Guinn	_ 6	4	0	0	10
10	Tony Thomas, Jr.	_ 4	2	4	0	10
	Brandon Reichert	3	4	1	1	9
7th	Ohmed Danesh	_ 8	0	0	0	8
	Mark Gildea	_ 5	2	0	0	7
th	D'Von. Richardson	_ 5	1	0	0	6
	Ruairi O'Connor	_ 4	1	0	0	5
Brd	Tommy Oravetz	_ 4	0	0	0	4
	Travis Anderson	_ 1	0	1	0	2

more catcher Buster Posey, freshman third baseman Jason Stidham, junior shortstop Mark Hallberg and junior outfielder Jack Rye. Sophomore outfielder Mark Gildea earned a spot on the second team.

#### HE GOT IT

Mike Martin crossed another milestone off his to do list with his team's sweep of Minnesota last season. With the 12-4 win in the second game of the series, Martin became only the eighth coach in NCAA history to reach the 1,400 winplateau and only the sixth active coach to do so. Of the eight coaches with 1,400 wins Martin has the fourth-best winning percentage and the second-highest winning percentage among active Division I coaches. Of the top 10 coaches across all divisions for wins, only four coaches have a winning percentage above .700 and Mike Martin is among that group. Martin passed another legend with FSU's 14-6 win over Florida in Gainesville as he moved into fifth place all-time passing former High Point and Virginia Tech head skipper Chuck Hartman. Overall, Martin ranks third in the DI 1,400-win club behind Stephenson and former Texas coaching legend Cliff Gustafson for winning percentage.

#### NATIONAL SPOTLIGHT

Tony Thomas, Jr. is having a season that only few can ever dream of as the Seminole second baseman ranks in the top 10 in 11 different offensive categories in the ACC. Heading into the NCAA Tournament, Thomas ranks in six national categories including doubles per game, triples per game, runs per game, batting average, slugging percentage and stolen bases per game.

Bryan Henry leads the nation in wins with 14, while he ranks 22nd with 107 strikeouts. Teammates Michael Hyde (9) amd Ryam Strauss (9) sit 34th in victories. Mark Hallberg concludes the list of Seminoles in the national rankings as he sits 29th in runs per game (1.16) and 33rd in sacrifice hits per game at 0.25.

#### NATIONAL SEMIFINALISTS

Senior Bryan Henry and junior Tony Thomas, Jr. were both named semifinalists for the Dick Howser Trophy and the Golden Spikes Award as announced by the respective organizations on Tuesday, May 1.

For the Golden Spikes Award - in total, 40 college and universities are represented on the 2007 semifinalists list. Among the conferences, the ACC landed 10 players on the list to lead the nation. FSU was one of nine schools with multiple players selected to the semifinalists list including three schools from the ACC in North Carolina, Virginia and Georgia Tech. The winner will be announced on June 29 during the 2007 USA Baseball Golden Spikes Award Show presented by Major League Baseball.

Past Florida State winners of the Golden Spikes Award include J.D. Drew (1997), Mike Loynd (1986) and Mike Fuentes (1984).

The Seminoles are one of three schools to have two semifinalists in the running for the Howser Trophy as announced by the NCBWA and the St. Petersburg Area Chamber of Commerce. Criteria for consideration for the trophy include performance on the field, leadership, moral character and courage, qualities that were exemplified by Dick Howser's life. The 16 semifinalists will be narrowed down to a list of finalist which will be announced on June 7. The winner will be announced at the College World Series on Friday, June 15.

J.D. Drew is the lone FSU recipient of the Dick Howser Trophy winning the award in 1997.

#### HOME RUNS ON THE ROAD

Twenty-nine of the 47 home runs hit by Florida State this season have come on the road including the nine hit against Duke. Before Florida State's weekend series against the Blue Devils beginning back on March 30, the Seminoles had 12 home runs through the first 28 games. FSU left Durham with 21 round trippers in 2007. Yes, Seminole batters hit nine home runs vs. Duke, three in each series, including five by second baseman Tony Thomas, Jr. Thomas hit backto-back homers in his first two at-bats in game one including the team's first lead off home run of the season. Tommy Oravetz hit his first collegiate homer, while Mark Hallberg hit his first round tripper as a Seminole. Florida State hit seven against Maryland including six in the first game. FSU registered five home runs against Miami while hitting three in game one. The Seminoles have hit three or more home runs in a singlegame five times in 2007. Three others have come on the road vs. the Gators including two in Gainesville and one in Jacksonville. FSU also hit two against NC State and two in Atlanta against Georgia Tech. Thomas hit the lone Seminole home run in Jacksonville at the 2007 ACC Tournament.

#### **'MARK'ING HIS TERRITORY**

Mark Gildea has started 24 straight games in center field and has performed nicely both offensively and defensively for the Seminoles. Since moving into the starting role back on April 8 against NC State, Gildea is hitting .420 (34-for-81). He has posted hits in 17 games, nine multihit contests including six games of three hits or more. Gildea had a career-high four hits in the second game against Maryland as the sophomore right hander went 4-for-4 with three RBI's and three runs scored. A majority of Gildea's damage came in ACC play where he has hit .383 in 28 games which ranks fourth in the league during the regular season. His on base percentage of .495 during conference play is second on the team and third overall in the ACC.

#### TOTAL SACRIFICES

Mark Hallberg has been a welcome addition to the Florida State roster since transferring from Illinois-Chicago a season ago. The junior from Barron, Wisc. has started all 58 games at shortstop where he has posted a fielding percentage of .973. Hallberg is sixth on the team in hitting and third in RBI's. But the stat that is overlooked the most is his team leading 17 total sacrifices including 14 sacrifice bunts. His sacrifice total is tied for the third most in a single season at Florida State with Jose Zabala (1998). Aaron Cheesman holds the single-season record with 22 total sacrifice back in 2005.

#### MARSHALL OUT OF THE PEN

Jimmy Marshall has been a solid go-to-guy out of the bullpen in 2007. The sophomore right hander has made 22 relief appearances this season working 31.2 innings. Marshall is 2-0 with a 1.42 ERA to lead all relievers. He has allowed a run to score in just four of his 22 appearances and has one game in which he gave up two runs, the most runs allowed by Marshall in any outing. He currently has not allowed a run to score in his last 12.2 innings of work.

#### **DENNIS GUINN RETURNS**

After missing 10 games due to an injury, junior Dennis Guinn returned to the starting line-up in game one of the Clemson series (May 11). Guinn went 0-for-2 and left following his second atbat after reaggrevating the injury to his right knee. Guinn suffered a PCL tear to his right knee in the series finale against Virginia Tech on a diving catch attempt in left field. Guinn saw action in the third game of the ACC Tournament as a pinch hitter in the top of the eighth and remained in the game to play first base. Guinn is expected to see playing time in the Tallahassee Regional.

#### FIELDS OF RYE

Junior Jack Rye has started all 58 games this year with 57 of those starts coming in right field, where he has been perfect all season long. The Irvine, Calif., native has not committed an error in 110 fielding chances while being credited with a pair of outfield assists. Both assists have come on plays at the plate.

#### 2007 FINAL ACC STANDINGS Atlantic Division

Atlantic Division					
Team	ACC		Overall		
Florida State!	24-6-0	.800	47-11-0	.810	
Clemson	18-12-0	.600	37-21-0	.638	
NC State	16-14-0	.533	37-21-0	.638	
Wake Forest	14-16-0	.467	33-27-0	.550	
Boston Col.	12-17-0	.414	24-27-1	.471	
Maryland	7-23-0	.233	26-30-0	.464	

<b>Coastal Division</b>					
Team	ACC		Overall		
N. Carolina*	21-9-0	.700	48-12-0	.800	
Virginia	19-9-0	.679	43-14-0	.754	
Miami	17-13-0	.567	36-22-0	.621	
Georgia Tech	15-14-0	.517	32-25-0	.561	
Duke	8-22-0	.267	29-25-0	.537	
Virginia Tech	7-23-0	.233	23-31-0	.426	
! - denotes Division Champion, #1 overall seed					
* denotes Division Champion					

#### NCAA Baseball Regional Schedule

#### **Chapel Hill Regional**

G1: Western Carolina vs. East Carolina 2 PM
G2: Jacksonville vs. North Carolina 6 PM

#### **Tallahassee Regional**

G1: Stetson vs. M	Mississippi State	1 PM
G2: Bethune-Co	okman vs. Florida	State7 PM

#### Charlottesville Regional

G1: Lafayette vs. Virginia4	- PM
G2: Oregon State vs. Rutgers8	PM

#### **Round Rock Regional**

G1: Wake Forest vs. UC Irvine	2 PM
G2: Brown vs. Texas	8 PM

#### Columbia, SC Regional

G1: Charlotte vs. NC State	.2 PM
G2: Wofford vs. South Carolina	.7 PM

#### Myrtle Beach Regional

G1: St. John's vs. Clemson	12 PM
G2: VCU vs. Coastal Carolina	4 PM

#### Columbia, MO Regional

G1: Louisville vs.	Miami	2	PM
G2: Kent State vs.	Missouri	7:30	PM

### 2007 HONORS & AWARDS

#### ACC Accolades

Tony Thomas, Jr	Player of the Year
Bryan Henry	Pitcher of the Year
Mike Martin	Coach of the Year

#### All-ACC Team

Mark Hallberg	First Team, SS
Bryan Henry	First Team, SP
Buster Posey	First Team, C
Jack Rye	First Team, OF
Jason Stidham	First Team, 3B
Tony Thomas, Jr	First Team, 2B
Mark Gildea	Second Team, OF

#### <u>Collegiate Baseball</u>

Tony Thomas, Jr. .. Nat'l Player of the Year

#### All-American Accolades

Bryan Henry, RHP	First Team, CB
Buster Posey, C	First Team, CB
Tony Thomas, Jr	First Team, CB

#### **Golden Spikes Award**

Bryan Henry	Semifinalist
Tony Thomas, Jr	Semifinalist

#### Dick Howser Trophy

Bryan Henry	Semifinalist
Tony Thomas, Jr.	Semifinalist
Bryan Henry	Watch List
Tony Thomas, Jr	Watch List

#### Johnny Bench Award

Buster Posey	Semifinalist
Buster Posey	Watch List

#### **Brooks Wallace Award**

Bryan Henry	Midseason Watch List
Tony Thomas, Jr	Midseason Watch List
Dennis Guinn	Preseason Watch List

#### **Roger Clemens Award**

Roger Oremens Hwara
Bryan Henry Semifinalist
Bryan Henry Watch List
Luke Tucker Watch List
NCBWA Preseason All-Americans
Luke Tucker 2 <sup>nd</sup> Team
Bryan Henry
= = =
<b>Rivals.com Preseason All-ACC</b>
Jack RyeOF
Bryan Henry SP
Bryan Henry Sr
Baseball America Preseason All-ACC
Jack Rye
5
SEBaseball.com Preseason All-ACC
SEBaseball.com Preseason All-ACC
Jack Rye 1st Team
Jack Rye
Jack Rye       1 <sup>st</sup> Team         Bryan Henry       1 <sup>st</sup> Team         Buster Posey       1 <sup>st</sup> Team
Jack Rye       1 <sup>st</sup> Team         Bryan Henry       1 <sup>st</sup> Team         Buster Posey       1 <sup>st</sup> Team         Dennis Guinn       2 <sup>nd</sup> Team
Jack Rye       1 <sup>st</sup> Team         Bryan Henry       1 <sup>st</sup> Team         Buster Posey       1 <sup>st</sup> Team
Jack Rye       1 <sup>st</sup> Team         Bryan Henry       1 <sup>st</sup> Team         Buster Posey       1 <sup>st</sup> Team         Dennis Guinn       2 <sup>nd</sup> Team         Luke Tucker       2 <sup>nd</sup> Team
Jack Rye       1 <sup>st</sup> Team         Bryan Henry       1 <sup>st</sup> Team         Buster Posey       1 <sup>st</sup> Team         Dennis Guinn       2 <sup>nd</sup> Team         Luke Tucker       2 <sup>nd</sup> Team         Lowe's Senior CLASS Award Finalist
Jack Rye       1 <sup>st</sup> Team         Bryan Henry       1 <sup>st</sup> Team         Buster Posey       1 <sup>st</sup> Team         Dennis Guinn       2 <sup>nd</sup> Team         Luke Tucker       2 <sup>nd</sup> Team
Jack Rye       1 <sup>st</sup> Team         Bryan Henry       1 <sup>st</sup> Team         Buster Posey       1 <sup>st</sup> Team         Dennis Guinn       2 <sup>nd</sup> Team         Luke Tucker       2 <sup>nd</sup> Team         Lowe's Senior CLASS Award Finalist
Jack Rye       1 <sup>st</sup> Team         Bryan Henry       1 <sup>st</sup> Team         Buster Posey       1 <sup>st</sup> Team         Dennis Guinn       2 <sup>nd</sup> Team         Luke Tucker       2 <sup>nd</sup> Team         Lowe's Senior CLASS Award Finalist         Bryan Henry       Senior, RHP
Jack Rye       1 <sup>st</sup> Team         Bryan Henry       1 <sup>st</sup> Team         Buster Posey       1 <sup>st</sup> Team         Dennis Guinn       2 <sup>nd</sup> Team         Luke Tucker       2 <sup>nd</sup> Team         Lowe's Senior CLASS Award Finalist         Bryan Henry       Senior, RHP         Lowe's Senior CLASS Award Nomiees
Jack Rye       1 <sup>st</sup> Team         Bryan Henry       1 <sup>st</sup> Team         Buster Posey       1 <sup>st</sup> Team         Dennis Guinn       2 <sup>nd</sup> Team         Luke Tucker       2 <sup>nd</sup> Team         Lowe's Senior CLASS Award Finalist         Bryan Henry       Senior, RHP

### 5-HIT BRIGADE

Shortstop Mark Hallberg became the first Seminole this year to record five hits in a ball game as Florida State defeated Maryland 20-5 in game two. The junior transfer from Illinois-Chicago went 5-for-7 in the game with two doubles, four runs scored and two RBI's. Hallberg's five-hit performance was the first since Tony McQuade went 5-for-5 against the Miami Hurricanes on April 20, 2003.

#### SWEEPS ON THE ROAD

Florida State closed out the 2007 schedule posting back-to-back road sweeps as they defeated Maryland and Georgia Tech.

The Seminoles used a combination of hitting and pitching to garner its first road sweep of the season at Maryland. The Seminoles outscored the Terps 32-10 in the three-game series at Shipley Field, while posting a fielding percentage of .991. The pitching staff did its job as the starters registered an ERA of 2.67. All five relief pitchers who appeared in the series combined to shutout the Terps over a combined eight innings of work.

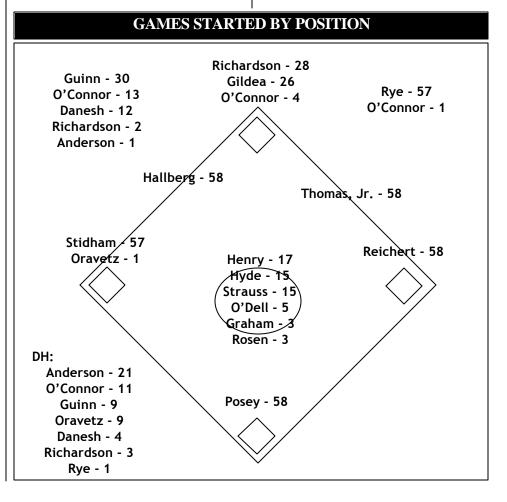
Against GT, the Seminoles outscored the Jackets 44-15 as the Garnet and Gold hit .350 for the series with 11 doubles and 30 free passes.

#### **DOUBLE-DIGIT STRIKEOUTS**

In his second start for the Garnet and Gold, Danny Rosen set the season-high for strikeouts in a ball game with 12 against Maryland. Bryan Henry held the previous season-high set back on opening day as he fanned 11 batters in FSU's 9-2 win over Tennessee. Seminole pitchers have registered double-digit strikeouts four times this season. Along with Henry's 11 strikeout performance against Tennessee, the senior right hander also struck out 10 against Boston College. Michael Hyde registered a career-high 10 strikeouts on Feb. 3 against Tennessee.

#### **INHERITING RUNNERS**

Junior transfer Danny Rosen has provided the Seminole bullpen with a huge lift since arriving on campus as a walk-on this season. Rosen leads the team with eight saves in nine opportunities, but more importantly he has pitched well in those tight situations. In six of his 22 relief appearances, Rosen has inherited 13 runners allowing only two to score. Those two runs that scored came in his first appearance as a Seminole and in the second game of the season against Tennessee. Senior Brian Chambers has been just as effective in the same situation as he has inherited 23 runners on 13 separate occasions allowing six to score. Freshman Matt Fairel has been



just as good allowing just one of 11 inherited runners to score and that one was on Feb. 25.

#### ACC ACCOLADES - PART IX

For the ninth time time this season and for the seventh time in the last eight weeks, a Seminole student-athlete was recognized with weekly accolades by the conference office.

Jason Stidham closed out the regular season hitting .571 with three doubles, one home run and 10 RBI's as Florida State swept a three-game series from Georgia Tech in Atlanta for the first time in school history.

Stidham registered multiple hits in all three games as he posted his second four-hit game of his career in game one. He also drove in four runs in games one and three-time which were a careerhigh.

Stidham joins Bryan Henry, who won ACC Pitcher of the Week honors twice this season on May 14 and then again on April 23, as well as Danny Rosen (May 7). Player of the Week accolades went to Buster Posey (April 16), Brandon Reichert (April 9) and Tony Thomas, Jr., who won the award three times on February 12, March 5 and April 2.

#### 9 TIMES IN 2007

Florida State has been recognized as either the ACC Player or Pitcher of the Week nine times in 2007 the most of any other school in the league. The mark also ties the school record matched three times before in 1997, 1998 and 1999. It is the fourth time in school history that FSU has received weekly honors from the ACC nine times in one year.

#### HENRY JOINS ELITE COMPANY

Bryan Henry collected his fourth career honor as ACC Pitcher of the Week on May 14. He now becomes just the second pitcher in FSU history to win ACC Pitcher of the Week honors at least four times. Paul Wilson is the only other pitcher with four or more weekly conference accolades as he won the award a school record six times.

#### **<u>3-PEAT FOR THOMAS</u>**

Tony Thomas, Jr. has been recognized by the league office as the ACC Player of the Week three times this season. It is the ninth time that FSU has had an athlete win the weekly honor three times in a season. He joins a list of five other Seminole greats to be recognized by the league office three times in the same year (Paul Wilson and J.D. Drew each won the award three times in a season twice). The last Florida State player to perform such a feat was Mike Ziegler in 2000.

#### FIFTH PLACE ALL-TIME FOR #11

Chalk up yet another milestone for Florida State head coach Mike Martin. With the Seminoles 14-6 win over Florida in Gainesville back on February 20, Martin moved into sole possession of fifth place on the NCAA all-time wins list with 1,445 victories. Martin passed former High Point and Virginia Tech head coach Chuck Hartman on the list, who retired after 46 years as a collegiate head coach. Martin currently sits with 1,482 career victories and is just one win shy of fourth place on the all-time list, a spot held by current Texas Tech field master Larry Hays, who has 1,483 career victories.

#### **GRAND NIGHT FOR POSEY**

Buster Posey broke up a one-run Seminole lead in the sixth inning of game two against Miami with his first career grand slam. The sophomore catcher took a 1-2 offering from Hurricane pitcher Alex Koronis and hit it over the wall in right center for his second home run of the season. The round tripper proved to be the eventual game-winner for the Seminoles.

#### MULTI-RBI GAMES

Four Seminoles have posted five or more RBI's in a game this season including Brandon Reichert, Mark Hallberg, Jack Rye and Buster Posey. Rye was the first to eclipse the mark in 2007 driving in six runs in FSU's 16-3 victory over North Florida. Hallberg then drove in a career-high five RBI's in the series finale against Siena. Against Miami, Posey set the season-high for RBI's in a single-game with seven against the Hurricanes. Four of the seven came on Posey's first career grand slam. Reichert drove in a career-high five runs on a single, fielder's choice and three-run home run in FSU's 20-5 win over Maryland in game-two.

#### SAVE AND START IN THE SAME WEEK

Two days after earning his eighth save in nine chances in 2007, junior Danny Rosen took the mound for the second time in three games against the University of Miami. But this time as the Sunday starter. Rosen made his first collegiate start as a Seminole throwing a career-high four plus innings in FSU's 7-1 loss. The Miami, Fla., native struck out three and walked four in suffering his first loss of the season.

#### NO. 1 IN THE NATION

Florida State held the top spot in *Collegiate Baseball's* top 25 poll for six straight weeks before handing over the reigns to Vanderbilt. The Seminoles earned their first No. 1 ranking of the

### 2007 NCAA LEADERS

(Through Games 5/20/2007)

#### INDIVIDUAL

Batting AverageLeader4676) Tony Thomas, Jr439
Doubles Per Game         Leader - 0.55           1) Tony Thomas, Jr.         0.55
Triples Per Game         Leader - 0.21           35) Tony Thomas, Jr.         0.11
Stolen Bases Per GameLeader - 1.1230) Tony Thomas, Jr
Runs Per Game         Leader - 1.54           2) Tony Thomas, Jr.         1.49           29) Mark Hallberg         1.16
Slugging Percentage Leader873 14) Tony Thomas, Jr
Sacrifice Hits Per GameLeader - 0.47 33) Mark Hallberg 0.25
Victories         Leader - 14           1) Bryan Henry         14           34) Michael Hyde         9           34) Ryan Strauss         9
Strikeouts         Leader - 164           22) Bryan Henry         107
TEAM
Batting AverageLeader3601) Florida State.360
Earned Run AverageLeader - 2.2916) Florida State3.48
<ul><li>16) Florida State</li></ul>
16) Florida State       3.48         Fielding Percentage       Leader979         9) Florida State       .974
<ul> <li>16) Florida State</li></ul>
<ul> <li>16) Florida State</li></ul>
16) Florida State       3.48         Fielding Percentage       Leader979         9) Florida State       .974         Scoring       .974         Scoring       Leader - 9.7         3) Florida State       9.5         Doubles Per Game       Leader - 2.91         2) Florida State       2.84         Slugging Percentage       Leader569         6) Florida State       .524         W/L Percentage       Leader836
16) Florida State    3.48      Fielding Percentage    Leader979      9) Florida State    .974      Scoring

season as released by *Collegiate Baseball* on Monday, March 19. FSU has posted a record of 16-7 while being ranked No. 1 in the nation. Florida State also held the top spot in the nation for six weeks starting on March 14, 2006.

#### BEST START IN SCHOOL HISTORY

Florida State's 23-0 start was by far the best start in school history, surpassing the team's previous best start by eight games. The Seminoles have started a season with at least a 10-0 record seven times in the program's 60-year history. In the second game against Siena, the Seminoles moved to 16-0 with an 8-3 victory over the Saints, breaking the school record for the best start ever. In 1975, under then head coach Woody Woodward, Florida State began the year 15-0. They finished the '75 season with a mark of 49-10 advancing to the College World Series and finishing the season with a ranking as high as No. 7 by Collegiate Baseball. 1975 also marked the first year as an assistant coach for current head coach Mike Martin. This is the best start in 28 seasons under the legendary ball coach.

#### FSU All-Time Best Starts:

<b>1</b> )	2007: 23-0
2)	1975: 15-0
3)	1972, 1985: 12-0
4)	1956, 1999: 11-0
5)	1971: 10-0

#### **RUNS A-PLENTY**

The Seminoles have scored 535 runs through 58 games, an average of 9.2 runs per game. That run production through 58 games is the sixth highest total to start a season in the 60 years of Seminole baseball. The school record for most runs scored in a season is 752 set in 1982. That year the Seminoles advanced to the NCAA Regionals playing 74 games averaging 10.2 runs per game. Below is a listing of the top five seasons through the 55 games in Seminole baseball history:

1) 1982	631 runs
2) 1980	582 runs
3) 1985	567 runs
4) 1997	561 runs
5) 1986	547 runs
6) 2007	535 runs

#### RUNS IN BUNCHES

Sure the Seminoles have scored 535 runs through 58 games this season, the sixth highest 58-game total in school history, but what is impressive is how they are scoring those runs. The Seminoles have posted multiple runs in 128 innings this season and have scored at least one run in 215 of the 465 innings they have played.

#### EARLY NOLE GETS THE 'W'

Florida State has managed to put runs on the scoreboard in the early goings of the 2007 season outscoring the opposition 210-87 in the first three innings. The Seminoles have scored 70 or more runs in four innings this season, including the first (71), third (86), sixth (77) and seventh (73) innings. Florida State has scored in every inning that they have seen an at-bat this season including a run in extra innings.

#### TWO OUT RUNS

When it comes to two out run production Florida State has produced so far this season. Through 58 games this season, the Seminoles have scored 208 runs with two outs. That's 38.9% of their run production in 2007 coming with two outs. FSU scored a season-high 11 runs with two outs twice. First coming in the series finale against UNC Asheville, a game the Seminoles won 15-1. The Garnet and Gold then scored 11 runs on two outs in a 15-3 victory over Duke in game one of the series in Durham. Against the Gators, FSU scored nine runs on two outs including four in the first two innings. The Seminoles scored another nine runs on two outs in a 10-2 win over Appalachian State in game two of that series. In the Seminoles first ACC series in 2007, Florida State outscored Wake Forest 22-10 as 12 of the 22 runs recorded came on two outs. The Seminoles finished out the regular season scoring 16 of the 44 runs posted against Georgia Tech on two outs including nine, two-out runs in game one.

#### AND TWO OUT HITS

Probably the most overlooked stat is what the team is doing with two outs in an inning. FSU is batting .335 as a team posting 231 hits in 689 two-out opportunities. Four Seminoles are batting .370 or better, six have registered 20 or more hits and eight have tallied 10 or more RBI's. Junior Jack Rye leads the team with two-out RBI's as 29 of his 57 runs batted in have come in that situation. Freshman Jason Stidham leads the team with 28 two-out hits.

#### **DOUBLE-DIGIT RUNS & HITS**

The Seminoles got off to a hot start in 2007 as they scored double-digit runs in 13 of their first 17 games. FSU had a string of eight straight double-digit run games earlier this year. In the 60-year history of Seminole baseball, Florida State registered double-digit runs in eight consecutive games just twice, the last time coming in 2003 when the Seminoles strung together nine straight games of 10+ runs. FSU has posted 25 double-digit run games this year. FSU has also posted double-digit hits in 46 of its 58 games played so far including a streak of 16 straight at one point in the season. Since 1996, the Seminoles have had a streak of eight or more double-digit hit games 10 times, including a more recent streak of 11 games in a row which came to an end in game two vs. UNC. This year's 16 straight double-digit hit games are the longest of record dating back to 1996. The previous best was 10 straight posted back in 2003.

#### HOLD IT RIGHT THERE

Florida State is leading the ACC in limiting the opposition to the fewest number of stolen bases attempted in 2007. Opponents have attempted a league low 45 stolen bases against the Seminoles and catcher Buster Posey is a big reason for that. Through 58 games, Posey is throwing out 41.5% of attempted base stealers. He has had only 41 stolen base attempts against him all season. Posey also leads the team in pickoffs as he has recorded five in 2007. To put the number in perspective, North Carolina is second in the ACC as opponents have attempted 52 stolen bases against the Tar Heels.

#### FROM CATCHER TO PITCHER

Sophomore Buster Posey made his much antici pated pitching debut at Florida State in the third game of the series against UNC Asheville. Posey went from behind the plate to the mound in the top of the fifth and pitched a scoreless inning. The Leesburg, Ga., native induced a pair of groundball outs including an inning ending 6-4-3 double play.

#### **40 WINS AND COUNTING**

After going 1-2 in the ACC Tournament, Florida State moved to 47-11 on the year. The Seminoles were the first team to reach the 40-win plateau with a 9-3 victory over Maryland back on May 4. FSU and Charlotte both sit with 47wins tied for sixth nationally in that category. After leading the country in winning percentage for a good portion of the season, the Seminoles currently sit fourth with a mark of .810.

#### SEEING DOUBLE

FSU has hit 163 doubles through 58 games this season, that's an average of 2.8 doubles per game. If the Seminoles continue on their current doubles pace, they could hit 169 doubles, falling slightly off pace of the school record of 182 double hit in 72 games back in 1990, an average of 2.5 doubles per game that year.

#### LIMITING THE ERRORS

At one stretch during the season, Florida State went six games without committing an error, a span covering 63.2 consecutive innings. It is the longest errorless streak since 1993 when FSU went five straight games without posting an error. FSU also started the season with a streak of 36 consecutive innings without committing an error.

Through 58 games this season, FSU has posted a fielding percentage of .974 committing 58 errors in 2,204 total chances. The 2005 and 2006 squads rank as two of the top five best defensive teams in FSU history posting a .967 fielding percentage in each of the last two years. Here is a look at the top five fielding teams in school history dating back to 1973:

#### Top 5 Fielding % in School History (dating back to 1973)

974
.973
.969
.968
.967
.967

#### FIELDING THE INFIELD

Florida State's starting infield of Buster Posey at catcher, Brandon Reichert at first, Tony Thomas at second, Mark Hallberg at shortstop and Jason Stidham at third, have combined to post a fielding percentage of .977. Four of those five Seminoles have started all 58 games at the listed position, while Stidham has started in 57 games at third. Posey has committed the fewest errors (3) while Stidham has the most errors with 13.

#### PERFECT FEBRUARY

Florida State posted a perfect 14-0 record in the month of February for just the fifth time in the 60-year history of Seminole baseball. It was the first time the Seminoles went undefeated in the first month of the season since 1979 when the Garnet and Gold went 2-0. The previous record for the best undefeated mark in the month of February was 5-0 registered back in 1976.

#### WALK-OFF JACK

FSU played its first extra inning game of the season on March 16 against Wake Forest and came through with a victory defeating the Deacs 7-6 in 11 innings. Junior Jack Rye, who has come through in clutch situations for the Seminoles this season, provided FSU with its first walk-off hit of the season singling home the winning run with two outs in the bottom of the 11th. Rye registered his third RBI of the game as his single glanced off the glove of the leaping second baseman. The ball trickled away just enough to allow Rye to reach first and pinch runner Ryan Strauss to score from third for the game-winner.

#### **ONE IS A LONELY NUMBER**

Florida State was the last remaining unbeaten team in Division I baseball until a March 21 tilt against Jacksonville. JU handed the Seminoles their first loss of the season, snapping FSU's 23-game winning streak to start the season.

#### FSU IN THE ACC

Following the ACC Tournament in Jacksonville, Florida State ranks as the top hitting and second best fielding team in the conference. FSU has posted an average of .355 through 58 games, while registering a team fielding percentage of .974. The Seminoles are third in the ACC in team ERA at 3.55.

Tony Thomas, Jr. leads the league in seven offensive categories, while ranking in the top 10 in four others including triples per game (2nd), stolen bases per game (3rd), home runs per game (6th) and walks per game (8th). Listed below are the following categories that Thomas leads the ACC in:

Batting Average
Hit/Game 1.84
Runs/Game 1.50
Doubles/Game 0.55
Total Bases/Game 3.17
On Base %
Slugging %

Buster Posey also ranks in the top 10 in at least four offensive categories each. The sophomore catcher is second in runs batted in, third in hits/ game, sixth in runs scored and seventh in doubles per game.

Bryan Henry leads the league in four categories including wins (14), starts (17), innings pitched (109.2) and strikeouts (112). He also ranks in the top 5 in four other pitching categories including:

Strikeouts/Game	9.19	(4th)
ERA	2.54	(4th)
Innings Pitched/Game	6.45	(5th)
Opp. Batting Average	.240	(7th)

#### FIRST COLLEGIATE HOME RUNS

D'Vontrey Richardson and Jason Stidham each hit their first collegiate home run against the Florida Gators in the Seminoles 14-6 victory in Gainesville. Stidham connected on a solo shot in the top of the fifth off reliever Josh Edmondson. The freshman third baseman sent a 1-2 offering over the wall in right for his first digger of the season. Richardson hit a three-run shot in the top of the eighth to put a stamp on the Seminole victory. The freshman center fielder sent a rocket shot that cleared the bleacher seats in left for his first career round tripper.

Stephen Cardullo got in on the action as he hit his first collegiate home run against North Florida. The freshman from Coral Springs, Fla., took the first offering he saw from Osprey reliever Paul Morales and sent the ball over the wall in left center for a three-run shot.

Ohmed Danesh registered his first collegiate home run in game two against North Carolina. Danesh blasted a solo shot over the right field to lead off the Seminole fourth.

#### 2007 HONORS & AWARDS

**Bryan Henry** was named Louisville Slugger National Player of the Week on Monday, February 5, 2007 for his performance on the mound against Tennessee on opening day. He added ACC Pitcher of the Week for his masterful performance against No. 2 North Carolina and again on May 14 in a win over No. 16 Clemson.

Rivals.com recognized first-year third baseman **Jason Stidham** as the Freshman of the Week for his performance against Tennessee. Stidham became the ninth Seminole to earn ACC Player of the Week honors as he hit .571 with 10 RBI's in leading FSU to a three-game sweep over GT. He was also honored as the NCBWA National Hitter of the Week for his performance against the Jackets.

**Tony Thomas, Jr.**, has been honored by the league office three times in 2007 (2/12, 3/5, 4/2). He was also honored as the Louisville Slugger and NCBWA National Player of the Week for his play at Duke.

**Brandon Reichert** received ACC Player of the Week honors thanks to his play against NC State. Catcher

**Buster Posey** joined the list of ACC honorees as he was recognized as the Player of the Week for his play against Jacksonville and Virginia Tech.

**Danny Rosen** received ACC Pitcher of the Week accolades for his 12-strikeout performance against Maryland - a season, team-high.

Thomas, Henry, Reichert and Posey have each received accolades on the National Honor Roll by the College Baseball Foundation.

	I	SU HOM	E RUNS IN 'O'	7		SER	IES	STA	TS V	VS.	<b>'07 (</b>	OPPONE	NTS
Nan			<u>Opponent (Date)</u>	Inn	<u>Type</u>				р	A (TYT)			
1. 2.			Tennessee (2/2) Hofstra (2/17)	5th 8th	3-run 3-run		AVG	AB	<u>в</u> R	ATTI H	RBI	2B-3B-HR	BB-SO
2. 3.			Hofstra (2/17)	2nd	3-run	Tenn	.387	А <b>Б</b> 111	<b>K</b> 32	43	31	2 <b>D-3D-11K</b> 11-1-1	8-14
4.	Jason Stidham		at Florida (2/20)	5th	Solo	UNCA	.387	116	44	49	38	10-0-0	22-20
5. 6.			at Florida $(2/20)$	8th 4th	3-run 2-run	Hofstra	.449	118	37	53	33	14-2-2	16-14
0. 7.			achian State (2/25) Iorth Florida (2/27)	4th 1st	2-run 2-run	Florida	.369	122	25	45	21	4-1-4	13-16
8.			orth Florida (2/27)	8th	3-run	App St	.346	107	28	37	20	10-1-1	17-12
9. 10.			Indiana (3/9) Wake Forest (3/18)	4th 1st	Solo Solo	UNF	.338	68	22	23	21	5-1-2	18-6
10.			ston College (3/25)	1st	2-run	Siena	.466	116	44	54	42	13-3-0	23-8
12.	Dennis Guinn	Во	ston College (3/25)	7th	3-run	Indiana	.309	94	23	29	20	7-0-1	14-9
13. 14.			at Duke (3/30) at Duke (3/30)	1st 2nd	Solo 2-run	WFU	.308	104	22	32	17	5-1-1	11-27
14.			at Duke (3/30)	2nd 2nd	3-run	JU	.308	65	10	20	8	2-0-2	10-10
16.			at Duke (3/31)	3rd	Solo	BC	.346	107	22	37	19	10-1-2	8-16
17. 18.	•		at Duke (3/31) at Duke (3/31)	7th 9th	Solo Solo	Duke	.333	117	28	39	25	7-1-9	11-15
19.			at Duke (3/31)	1st	2-run	NC State	.321	112	22	36	20	10-2-2	12-16
20.	•		at Duke (4/1)	2nd	2-run	VT	.396	111	26	44	24	7-0-1	14-6
21. 22.			at Duke (4/1) - Jacksonville (4/3)	8th 1st	2-run 2-run	UNC	.290	93	15	27	14	7-1-2	13-22
22.	•		at NC State $(4/6)$	9th	Solo	Miami	.301	113	21	34	19	7-2-5	13-22
24.			at NC State (4/8)	6th	2-run	Maryland	.393	122	32	48	29	9-0-7	13-13
25. 26.			Jacksonville (4/10) Jacksonville (4/10)	3rd 3rd	2-run 2-run	Clemson	.330	103	23	34	19	7-2-2	18-21
20.			/irginia Tech (4/13)	3rd	2-run 2-run	Ga. Tech	.350	117	44	41	41	11-0-2	30-18
28.	Mark Gildea		Florida (4/18)	2nd	Solo	ACC	.272	103	15	28	13	7-2-1	8-17
29. 30.			rth Carolina (4/21) rth Carolina (4/21)	4th 5th	Solo 2-run	NCAA							
31.			at Miami (4/27)	6th	Solo	SUPER							
32.	•		at Miami (4/27)	9th	2-run	CWS							
33. 34.	0		at Miami (4/27) at Miami (4/28)	9th 1st	Solo 2-run								
35.			at Miami (4/28)	6th	GS					ТСН			
36.			. at Maryland (5/4)	1st	Solo		W-L	ERA	п		Н	R ER	BB-SO
37. 38.			. at Maryland (5/4) . at Maryland (5/4)	2nd 3rd	Solo 3-run	Tenn	3-0	3.00	27		20	9 9	11-31
39.			. at Maryland (5/4)	6th	2-run	UNCA	3-0	3.67	27		25	15 11	13-26
40.			. at Maryland (5/4)	7th	Solo	Hofstra	3-0	1.00	27		18	5 3	8-21
41. 42.			. at Maryland (5/4) . at Maryland (5/5)	7th 9th	Solo 3-run	Florida	1-2	9.00	26		33	27 26	21-22
43.			Clemson (5/12)	3rd	2-run	App St	3-0	4.33	27		25	13 13	11-23
44.	2		Clemson (5/13)	7th	2-run	UNF	2-0	1.50	18		9	3 3	3-18
			Georgia Tech (5/17) Georgia Tech (5/18)	7th 6th	Solo 2-run	Siena Indiana	3-0	1.33	27			10 4	7-23
			Jacksonville (5/25)	3rd	Solo	WFU	3-0 3-0	0.67 3.10	27	.0	16 22	2 2 10 10	3-29 16-30
*=W	alk-off, != Lead-o	ff; GS=Grand	Slam										6-11
		HOME I	RUN WATCH			JU BC	1-1 3-0	1.06 1.33	17 27		11 16	7 2 4 4	6-11
						Duke	2-1	5.54	27			4 4 16 16	0-23 7-17
Pla	<u>ver</u>	<u>Career</u>	2007		Latest	NC State	2-1	4.15	26			10 10 17 12	13-22
						VT	3-0	2.33	20		19	9 7	10-21
						UNC	2-1	5.33	27			16 16	10-22
						Miami	2-1	5.19	26			21 15	10-15
						Maryland		2.67	27			10 8	5-29
						Clemson		6.00	27			19 18	13-26
						Ga. Tech	3-0	3.67	27			15 11	16-26
						ACC	1-2	5.04	25	.0	28	16 14	14-18
Gild	lea	4			5/4/07	NCAA							
						SUPER							
						CWS							
							£		- <b>1</b> -	•	£		
							tsu	sbo	rts			mation	-
			0			Contact:						ırmy@mailer.f	
						Phone: (			6			/ww.seminoles 25 Stadium D	
						Cell: (33 Fax: (85					D-103		ive vest
	rand Slam include								-1553			e, FL 32306	
L							1	,					

### THE PLAY THAT WON THE GAME

<b>OPPONENT</b>	<b>SCORE</b>	THE PLAY
Tennessee	9-2	Rye's 3-run HR in bottom of 5th
Tennessee	4-0	RBI single by Rye scoring Thomas in 1st
Tennessee	19-7	9-run second
UNC Asheville	17-8	7-run fourth highlighted by Rye's two-run single
UNC Asheville	12-6	Stidham's high towering RBI double off fence in RF
UNC Asheville	15-1	RBI double to right center by Stidham in the 1st
Hofstra	10-1	2-RBI double to right center by Hallberg in the 3rd
Hofstra	16-1	A 7-run third including an RBI single by Stidham
Hofstra	11-3	Rye's second 3-run HR of the season in the 3rd
Florida	14-6	Posey's RBI groundout scoring Thomas in the 4th
Appalachian St.	6-3	Hallberg's running, over shoulder catch in LF in 9th
Appalachian St.	10-2	Bases loaded double by Richardson in the 1st
Appalachian St.	12-8	Guinn's two-run home run, his first of the season
North Florida	16-3	Guinn's two-out walk with the bases loaded in the 3rd
Siena	14-4	RBI triple by Richardson highlighting 6-run 1st
Siena	8-3	Thomas singled home Stidham in the 6th
Siena	22-3	School-record 15-run 7th breaks game wide open
Indiana	6-0	Bryan Henry's eight shut out innings with 7 strikeouts
Indiana	8-2	Hallberg's double down RF line plates Reichert in 2nd
Indiana	9-0	Ryan Strauss' career-high IP (8.0) and strikeouts (8)
Wake Forest	7-6 (11)	Rye's walk-off single in the 11th scoring Strauss from 3rd
Wake Forest	4-3	Hallberg's single in the fifth
Wake Forest	11-1	2-RBI double off the fence in right by Guinn in the 6th
Boston College	5-1	Thomas scores winning run on fielding error in the 5th
Boston College	10-3	2-RBI doubles by both Gildea, Reichert in the 2nd
Boston College	7-0	Strauss takes no-hitter into 7th
North Florida	6-0	Graham's six shut out innings for first collegiate win.
Duke	15-3	Thomas' back-to-back home runs in the 1st & 2nd innings
Duke	8-5	Guinn's RBI single to left in the fourth scoring Posey
NC State	10-4	Oravetz' singling through ride side plates two in 7th
NC State	6-5	Reichert's bases clearing double in the top of the 6th
Jacksonville	7-2	Guinn's 2-run HR in 3rd; second straight game with HR
Virginia Tech	14-1	5-run 1st & 7-run 3rd; Henry allowed 2 hits over 7 inn.
Virginia Tech	4-3	Reichert's SF RBI in the bottom of the 8th
Virginia Tech	8-5	Danesh RBI double in the 6th pushed across 6th run
North Carolina	4-2	2-run double to right by Gildea in the bottom of the 8th
North Carolina	5-4	Rye's 2-out, 2-run home run in 5th; Rosen's 2 inning save
Miami	7-6	Hallberg solo home run in the top of the 9th
Miami	13-8	Posey's first career grand slam in the 6th
Maryland	9-3	2 home runs by Anderson including 3-run blast in the 3rd
Maryland	20-5	6-run, 7 hit third highlighted by Gildea's 2-run single
Maryland	3-2	Posey scoring on a muffed groundball hit by Oravetz
Clemson	11-1	RBI single by Jack Rye in the third to score Hallberg
Georgia Tech	17-2	2-out, 2-RBI single by Stidham in the third
Georgia Tech	10-2	6-run 1st with Stidham's 2-RBI double with bases loaded
Georgia Tech	17-11	15 combined runs in the 2nd, 3rd and 4th innings
Wake Forest	11-2	5-run 4th, Posey 4-RBI night

### FSU ON TV / INTERNET

#### SUN SPORTS BASEBALL SCHEDULE

Tue.	Feb. 20	at Florida W, 14-6
Sat.	Mar. 10	Indiana W, 8-2
Fri.	Mar. 16	Wake Forest W, 7-6 (11) (FSN)
Sat.	Mar. 24	Boston College W, 10-3 (FSN FL)
Sun.	Mar. 25	Boston College W, 7-0
Sun	Apr. 1	at Duke W, 8-5
Fri	Apr. 13	Virginia Tech W, 14-1
Sat.	Apr. 28	at Miami W, 13-8
Sun	Apr. 29	at Miami L, 1-7
Fri	May 4	at Maryland W, 9-3

#### SS/CSS BASEBALL SCHEDULE

Thurs.	May 17	at Georgia Tech (SS) W, 17-2
Fri.	May 18	at Georgia Tech (SS) W, 10-2
Sat.	May 19	at Georgia Tech (CSS) W, 17-11

#### ACC GAME OF THE WEEK (RSN)

Sat.	Apr. 21	North Carolina W, 5-4
Sat.	May 12	Clemson L, 6-7

#### ACC TOURNAMENT SCHEDULE

Wed.	May 23	vs. Wake Forest W, 11-2
Fri.	May 25	vs. Miami L, 3-9
Sat.	May 26	vs. Clemson L, 1-5

#### ACC SELECT SCHEDULE

Fri.	Feb. 2	Tennessee W, 9-2 (On Demand)
Sat.	Feb. 3	Tennessee W, 4-0 (On Demand)
Fri.	Feb. 16	Hofstra W, 10-1 (On Demand)
Sat.	Mar. 3	Siena W, 8-3 (On Demand)
Fri.	Mar. 9	Indiana W, 6-0 (On Demand)
Sun.	Mar. 18	Wake Forest W, 11-1 (On Demand)
Tues.	Mar. 27	North Florida W, 6-0 (On Demand)
Fri.	Apr. 6	at NC State W, 10-4 (On Demand)
Sat.	Apr. 7	at NC State L, 6-8 (On Demand)
Sun.	Apr. 8	at NC State W, 6-5 (On Demand)
Tues.	Apr. 10	Jacksonville W, 7-2 (On Demand)
Wed.	Apr. 18	Florida L, 4-5 (On Demand)
Fri.	Apr. 20	North Carolina W, 4-2 (On Demand)
Fri.	Apr. 27	at Miami W, 7-6 (On Demand)
Sat.	Apr. 28	at Miami W, 13-8 (On Demand)
Sun.	Apr. 29	at MiamiL, 1-7 (On Demand)
Sun.	May 6	at Maryland W, 3-2 (On Demand)
Fri.	May 11	Clemson W, 11-1 (On Demand)
Sun.	May 13	Clemson L, 6-11 (On Demand)
Sat.	May 19	at Georgia Tech W, 17-11 (On Demand)

## FLORIDA STATE GAME-BY-GAME BATTING ORDER

2/3	Tennessee	Hallberg	~								
		manuerg	Stidham	Posey	Rye	Guinn	Oravetz	O'Connor	Thomas	Reichert	Henry
A 1 -	Tennessee	Hallberg	Thomas	Posey	Rye	Guinn	O'Connor	Richardson	Stidham	Reichert	Hyde
2/4	Tennessee	Hallberg	Thomas	Posey	Rye	Guinn	O'Connor	Richardson	Stidham	Reichert	Strauss
2/9	UNC Asheville	Hallberg	Thomas	Posey	Rye	Guinn	Stidham	O'Connor	Oravetz	Reichert	Henry
2/10	UNC Asheville	Hallberg	Thomas	Posey	Rye	Guinn	Stidham	O'Connor	Richardson	Reichert	Hyde
2/11	UNC Asheville	Hallberg	Thomas	Posey	Rye	Guinn	Stidham	O'Connor	Richardson	Reichert	O'Dell
2/16	Hofstra	Thomas	Hallberg	Posey	Rye	Guinn	Stidham	O'Connor	Richardson	Reichert	Henry
2/17	Hofstra	Thomas	Hallberg	Posey	Rye	Guinn	Stidham	Anderson	Richardson	Reichert	Hyde
		Thomas	Hallberg	Posey	Rye	Guinn	Stidham	O'Connor	Richardson		Strauss
	at Florida	Thomas	Hallberg	Posey	Rye	Guinn	Stidham	O'Connor	Richardson	Reichert	O'Dell
	Appalachian State		Hallberg	Posey	Rye	Guinn	Stidham	O'Connor	Richardson		Henry
	Appalachian State		Hallberg	Posey	Rye	Stidham	Richardson	Oravetz	Danesh	Reichert	Hyde
	Appalachian State	Thomas	Hallberg	Posey	Rye	Stidham	Guinn	O'Connor	Richardson		Strauss
		Thomas	Hallberg	Posey	Rye	Stidham	Guinn	O'Connor	Richardson		O'Dell
		Thomas	Hallberg	Posey	Rye	Guinn	Stidham	Danesh	Richardson		Henry
		Thomas	Hallberg	Posey	Rye	Guinn	Stidham	Anderson	Richardson		Strauss
		Thomas	Hallberg	Posey	Rye	Guinn	Stidham	O'Connor	Richardson		Hyde
		Thomas	Hallberg	Posey	Rye	Guinn	Stidham	O'Connor	Richardson		Henry
		Thomas	Hallberg	Posey	Rye	Guinn	Stidham	O'Connor	Richardson		Hyde
		Thomas	Hallberg	Posey	Rye	Guinn	Stidham	O'Connor	Richardson		Strauss
		Thomas	Hallberg	Posey	Rye	Guinn	Stidham	Danesh	Richardson		Henry
		Thomas	Hallberg	Posey	Rye	Guinn	Stidham	Anderson	Richardson		Hyde
		Thomas	Hallberg	Posey	Rye	Guinn	Stidham	Anderson	Richardson		Strauss
		Thomas	Hallberg	Posey	Rye	Guinn	Stidham	Oravetz	Richardson		Graham
	e	Thomas	Hallberg	Posey	Rye	Guinn	Oravetz	O'Connor	Gildea	Reichert	Henry
	U	Thomas	Hallberg	Posey	Rye	Guinn	Stidham	Anderson	Gildea	Reichert	Hyde
	e	Thomas	Hallberg	Posey	Rye	Guinn	Stidham Stidham	O'Connor O'Connor	Richardson Richardson		Strauss Graham
		Thomas	Hallberg	Posey	Rye	Guinn		O'Connor			
		Thomas Thomas	Hallberg	Posey	Rye	Guinn	Stidham Stidham	O'Connor O'Connor	Richardson Richardson		Henry
		Thomas	Hallberg Hallberg	Posey Posey	Rye Rye	Guinn Guinn	Stidham	Oravetz	Richardson		Hyde Strauss
		Thomas	Hallberg	Posey	Rye	Guinn	Stidham	Danesh	Richardson		Graham
		Thomas	Hallberg	Posey	Rye	Guinn	Stidham	Anderson		Reichert	Henry
		Thomas	Hallberg	Posey	Rye	Guinn	Stidham	Danesh	Richardson		Hyde
		Thomas	Hallberg	Posey	Rye	Guinn	Stidham	Anderson	Gildea	Reichert	Strauss
		Thomas	Hallberg	Posey	Rye	Guinn	Stidham	Danesh	Gildea	Reichert	O'Dell
		Thomas	Hallberg	Posey	Rye	Guinn	Stidham	Danesh	Gildea	Reichert	Henry
	e	Thomas	Hallberg	Posey	Rye	Guinn	Stidham	GIldea	Richardson		Hyde
	Virginia Tech	Thomas	Hallberg	Posey	Rye	Guinn	Stidham	Danesh	Gildea	Reichert	Strauss
	-	Thomas	Hallberg	Posey	Rye	Anderson	Stidham	Gildea	Richardson		O'Dell
		Thomas	Hallberg	Posey	Rye	Stidham	Anderson	Danesh	Gildea	Reichert	Henry
		Thomas	Hallberg	Posey	Rye	Stidham	Danesh	Oravetz	Gildea	Reichert	Hyde
4/22	North Carolina	Thomas	Hallberg	Posey	Rye	Stidham	Oravetz	Danesh	Gildea	Reichert	Strauss
4/27	Miami	Thomas	Hallberg	Posey	Rye	Anderson	Stidham	Gildea	O'Connor	Reichert	Henry
4/28	Miami	Thomas	Hallberg	Posey	Rye	Anderson	Stidham	Danesh	Gildea	Reichert	Strauss
4/29	Miami	Thomas	Hallberg	Posey	Rye	Anderson	Stidham	O'Connor	Gildea	Reichert	Rosen
5/4	Maryland	Thomas	Hallberg	Posey	Rye	Anderson	Stidham	Gildea	O'Connor	Reichert	Henry
5/5	Maryland	Thomas	Hallberg	Posey	Rye	Anderson	Stidham	Gildea	O'Connor	Reichert	Hyde
5/6	Maryland	Thomas	Hallberg	Posey	Rye	Anderson	Stidham	Gildea	Richardson	Reichert	Rosen
5/11	Clemson	Thomas	Hallberg	Posey	Rye	Guinn	Stidham	Anderson	Gildea	Reichert	Henry
5/12	Clemson	Thomas	Hallberg	Posey	Rye	Danesh	Stidham	Anderson	Gildea	Reichert	Rosen
5/13	Clemson	Thomas	Hallberg	Posey	Rye	Danesh	Stidham	Anderson	Gildea	Reichert	Strauss
5/17	Georgia Tech	Thomas	Hallberg	Posey	Rye	Anderson	Stidham	Gildea	O'Connor	Reichert	Henry
5/18	Georgia Tech	Thomas	Hallberg	Posey	Rye	Anderson	Stidham	Gildea	O'Connor	Reichert	Hyde
5/19	Georgia Tech	Thomas	Hallberg	Posey	Rye	Danesh	Stidham	Oravetz	Gildea	Reichert	Strauss
5/23	vs. Wake Forest	Thomas	Hallberg	Posey	Rye	Anderson	Stidham	Gildea	O'Connor	Reichert	Hyde
5/25		Thomas	Hallberg	Posey	Rye	Anderson	Stidham	Gildea	O'Connor	Reichert	Strauss
	CI	Thomas	Hallberg	Posey	Rye	Danesh	Stidham	Gidlea	Oravetz	Reichert	Henry
5/26	vs. Clemson	inomas	manoers		5						2

## FLORIDA STATE GAME-BY-GAME BY POSITION

	Opponent	Times (Record)	С	1B	2B	3B	SS	LF	CF	RF	DH
2/2	Tennessee	1 (1-0)	Posey	Reichert	Thomas	Stidham	Hallberg	Guinn	O'Connor	Rye	Oravetz
2/3	Tennessee	1 (1-0)	Posey	Reichert	Thomas	Stidham	Hallberg	Guinn	O'Connor	Rye	Richardson
2/4	Tennessee	2 (2-0)	Posey	Reichert	Thomas	Stidham	Hallberg	Guinn	O'Connor	Rye	Richardson
2/9	UNC Asheville	2 (2-0)	Posey	Reichert	Thomas	Stidham	Hallberg	Guinn	O'Connor	Rye	Oravetz
2/10	UNC Asheville	1 (1-0)	Posey	Reichert	Thomas	Stidham	Hallberg	Guinn	Richardson	O'Cor	5
	UNC Asheville	1 (1-0)	Posey	Reichert	Thomas	Stidham	Hallberg	O'Connor	Richardson	Rye	Guinn
	Hofstra	2 (2-0)	Posey	Reichert	Thomas	Stidham	Hallberg	O'Connor	Richardson		Guinn
	Hofstra	1 (1-0)	Posey	Reichert	Thomas	Stidham	Hallberg	Guinn	Richardson	•	Anderson
	Hofstra	1 (1-0)	Posey	Reichert	Thomas	Stidham	Hallberg	Guinn	Richardson	Rye	O'Connor
2/20	at Florida	2 (2-0)	Posey	Reichert	Thomas	Stidham	Hallberg	Guinn	Richardson	Rye	O'Connor
2/23	Appalachian St.		Posey	Reichert	Thomas	Stidham	Hallberg	Guinn	Richardson	Rye	O'Connor
2/24	Appalachian St.		Posey	Reichert	Thomas	Stidham	Hallberg	Danesh	Richardson	Rye	Oravetz
2/25	Appalachian St.		Posey	Reichert	Thomas	Stidham	Hallberg	Guinn	Richardson	•	O'Connor
2/27	North Florida	5 (5-0)	Posey	Reichert	Thomas	Stidham	Hallberg	Guinn	Richardson	•	O'Connor
3/2	Siena	1(1-0)	Posey	Reichert	Thomas	Stidham	Hallberg	Danesh	Richardson	Rye	Guinn
3/3 3/4	Siena	2 (2-0)	Posey	Reichert	Thomas	Stidham	Hallberg	Guinn	Richardson	Rye	Anderson
3/4 3/9	SIena Indiana	6 (6-0) 3 (3-0)	Posey	Reichert Reichert	Thomas Thomas	Stidham Stidham	Hallberg Hallberg	Guinn O'Connor	Richardson Richardson	Rye Rye	O'Connor Guinn
	Indiana	4 (4-0)	Posey Posey	Reichert	Thomas	Stidham	Hallberg	O'Connor	Richardson	Rye	Guinn
	Indiana	5 (5-0)	Posey	Reichert	Thomas	Stidham	Hallberg	O'Connor	Richardson	Rye	Guinn
3/16	Wake Forest	2 (2-0)	Posey	Reichert	Thomas	Stidham	Hallberg	Danesh	Richardson	Rye	Guinn
3/17	Wake Forest	3 (3-0)	Posey	Reichert	Thomas	Stidham	Hallberg	Guinn	Richardson	Rye	Anderson
3/18	Wake Forest	4 (4-0)	Posey	Reichert	Thomas	Stidham	Hallberg	Guinn	Richardson	Rye	Anderson
3/21	at Jacksonville	1 (0-1)	Posey	Reichert	Thomas	Stidham	Hallberg	Guinn	Richardson		Oravetz
3/23	Boston College	1 (1-0)	Posey	Reichert	Thomas	Oravetz	Hallberg	Guinn	Gildea	Rye	O'Connor
3/24	Boston College	1 (1-0)	Posey	Reichert	Thomas	Stidham	Hallberg	Guinn	Gildea	Rye	Anderson
3/25	Boston College	7 (7-0)	Posey	Reichert	Thomas	Stidham	Hallberg	Guinn	Richardson		O'Connor
	North Florida	8 (8-0)	Posey	Reichert	Thomas	Stidham	Hallberg	Guinn	Richardson	•	O'Connor
3/30	at Duke	9 (9-0)	Posey	Reichert	Thomas	Stidham	Hallberg	Guinn	Richardson	•	O'Connor
3/31	at Duke	10 (9-1)	Posey	Reichert	Thomas	Stidham	Hallberg	Guinn	Richardson	Rye	O'Connor
4/1	at Duke	2 (1-1)	Posey	Reichert	Thomas	Stidham	Hallberg	Guinn	Richardson	Rye	Oravetz
4/3	vs Florida	3 (2-1)	Posey	Reichert	Thomas	Stidham	Hallberg	Danesh	Richardson	Rye	Guinn
4/6	at NC State	5 (5-0)	Posey	Reichert	Thomas	Stidham	Hallberg	Guinn	Richardson	Rye	Anderson
4/7	at NC State	1 (0-1)	Posey	Reichert	Thomas	Stidham	Hallberg	Guinn	Richardson	Rye	Danesh
4/8	at NC State	2 (2-0)	Posey	Reichert	Thomas	Stidham	Hallberg	Guinn	Gildea	Rye	Anderson
4/10	Jacksonville	1 (1-0)	Posey	Reichert	Thomas	Stidham	Hallberg	Guinn	Gildea	Rye	Danesh
4/13	Virginia Tech	2 (2-0)	Posey	Reichert	Thomas	Stidham	Hallberg	Guinn	Gildea	Rye	Danesh
4/14	Virginia Tech	1 (1-0)	Posey	Reichert	Thomas	Stidham	Hallberg	Guinn	Gildea	Rye	Richardson
4/15	Virginia Tech	3 (3-0)	Posey	Reichert	Thomas	Stidham	Hallberg	Guinn	Gildea	Rye	Danesh
	Florida	1 (0-1)	Posey	Reichert	Thomas	Stidham	Hallberg	Richardson	Gildea	Rye	Anderson
	North Carolina	1 (1-0)	Posey	Reichert	Thomas	Stidham	Hallberg	Danesh	Gildea	Rye	Anderson
	North Carolina	1 (1-0)	Posey	Reichert	Thomas	Stidham	Hallberg	Danesh	Gildea	Rye	Oravetz
	North Carolina	2 (1-1)	Posey	Reichert	Thomas	Stidham	Hallberg	Danesh	Gildea	Rye	Oravetz
4/27	at Miami	1 (1-0)	Posey	Reichert	Thomas	Stidham	Hallberg	O'Connor	Gildea	Rye	Anderson
4/28	at Miami	2 (2-0)	Posey	Reichert	Thomas	Stidham	Hallberg	Danesh	Gildea	Rye	Anderson
4/29	at Miami	2 (1-1)	Posey	Reichert	Thomas	Stidham	Hallberg	O'Connor	Gildea	Rye	Anderson
5/4	at Maryland	3 (2-1)	Posey	Reichert	Thomas	Stidham	Hallberg	O'Connor	Gildea	Rye	Anderson
5/5	at Maryland	4 (3-1)	Posey	Reichert	Thomas	Stidham	Hallberg	O'Connor	Gildea	Rye	Anderson
5/6	at Maryland	2 (1-1)	Posey	Reichert	Thomas	Stidham	Hallberg	Richardson		Rye	Anderson
	Clemson	1(1-0)	Posey	Reichert	Thomas	Stidham Stidham	Hallberg	Anderson	Gildea	Rye	Guinn
5/12 5/13	Clemson Clemson	3 (2-1) 4 (2-2)	Posey Posey	Reichert Reichert	Thomas Thomas	Stidham Stidham	Hallberg Hallberg	Danesh Danesh	Gildea Gildea	Rye Rye	Anderson Anderson
			•	Reichert		Stidham		O'Connor	Gildea	Rye Rye	Anderson
5/17	at Georgia Tech	5 (4-1) 6 (5 1)	Posey	Reichert	Thomas Thomas	Stidham	Hallberg	O'Connor O'Connor	Gildea	Rye Rye	
	at Georgia Tech at Georgia Tech	6 (5-1) 3 (2-1)	Posey Posey	Reichert	Thomas Thomas	Stidham	Hallberg Hallberg	Danesh	Gildea	Rye Rye	Anderson Oravetz
	vs. Wake Forest		•			Stidham	•	O'Connor	Gildea	Rye Rye	
	vs. Wake Forest vs. Miami	7 (6-1) 8 (6-2)	Posey Posey	Reichert Reichert	Thomas Thomas	Stidham	Hallberg Hallberg	O'Connor O'Connor	Gildea	Rye Rye	Anderson Anderson
	vs. Miami vs. Clemson	8 (0-2) 4 (2-2)	•	Reichert	Thomas	Stidham	Hallberg	Danesh	Gildea	Rye Rye	Oravetz
177.0	vs. Cicilisofi	+ (2-2)	Posey	Reichent	rnomas	Suunam	rianoerg	Danesh	Unuea	куе	Oravelz

## NATIONAL POLLS

### **BASEBALL AMERICA**

### USA TODAY/ESPN COACHES' POLL

	F	F	F	F	М	м	М	М	Α	A	Α	A	A	М	М	М	М		М	М	м	М	Α	А	A	A	A	М	MI	ми	м
Team PS	5	12	19	26	5	12	19	26	2	9	16	23	30	7	14	21 2	28	Team PS	5	12	19	26	2	9	16	23	30	7	14 2	1 2	28
Vanderbilt8	8	4	3	3	2	2	1	3	1	1	1	1	1	1	1	1	1	Vanderbilt 10	1	1	1	4	1	1	1	1	1	1	1	1	1
Rice1		7	6	6	8	8	8	8	8	7	7	4	4	4	2	2	2	Rice1	9	8	8	9	9	5	6	3	2	3	2	2	2
North Carolina 5	3	2	1	1	1	1	7	6	4	2	2	6	6	5	4	4	3	North Carolina5	3	2	6	5	5	3	3	6	t5	5	3	3	3
San Diego NR				16	22	22	21	20	-	21	19	17	9	6	5	5	4	Texas6	13	11	9	7	6	6	4	4	4	6	5	5	4
Texas4				13	12	10	10	9	7	6	5	5	5	7	7	6	5	Florida State 17	4	3	2	1	2	2	2	2	3	2	4	-	5
Arizona State				14	15	18	17	16	15	12	11	11	11	10	8	7	6	Arizona State 14	11	14	13	10	12	11	10	10	10	9			6
Florida State 18				8	5	4	3	2	2	3	3	2	2	2	3		7	Virginia	5	7	5	6	3	7	7	7	t5	4			7
Virginia 9		8		7	4	7	5	5	3	5	6	3	3	3	6	8	8	San Diego NR	-	25	22	22	-	23	22	20					8
UC Irvine NR							24	24	23	17	18	16	12	13	12		9	South Carolina	2	4	3	3	4	4	5	5	8	7		-	9
Coastal Carolina NR			_	22	17	15	15	15	14	19	21	21	21	20		14		Texas A&M NR	16	10	10	14	13	13	14	16		12	-	, 11 1	-
Arkansas				5	10	9	9	7	6	9	9	7	7	8		15		Arkansas	12	12	11	8	7	10	8	8	7			2 1	
South Carolina 6				4	3	3	2	1	5	4	4	, 9	14	12	11	9 ·		Coastal Carolina NR	25	20	17	17	16	19	20	19				4 1	
Texas A&M NR			-	25	18	16	16	18	16	16	16	18	13	11		17 ·		Missouri NR	25	20			10	13	20	13				5 1	
MissouriNR		-	-	25	10	10	10	10	10	25	10	10	15			11 ·		Wichita State 13	- 14	16	14	13	- 11	- 14	- 13	- 11				0 1	
Wichita State 10		11	12	11	14	12	11	10	10	23 11	10	10	10	9		12 ·		Arizona NR	-	10	14	25	18	12	12	13				3 1	
TCU 24					14	12		10	10		10	10	23	9 23		12 18		UC IrvineNR		-		25 24	21	20	21					5 1 7 1	
Arizona NR		24	22	-	-	-	-	-	17	13	12	- 14	23 15	23 14		10 13		Clemson 2	7	6	7	24 11	21 17	20 15	21 15	22 17				6 1	
Clemson 3		- 1	-	-	6	6	-	- 11		13 14	12													15							
UC Riverside NR	2		2	2 20	0	0	0	11	18	14	14	19	18 25	18 25		19 16		Long Beach State NR	19 21	18	20 18	23 19	23 19		25 19						
Creighton NR	-		-	20	-	-	-	-	-	-	-	-	25	25		10 25 2		Mississippi 18 TCU 22	21	19	10	19	19	16	19	18	13			• •	
•			-	-	-	-	-	-	-	-	-	-	-	-						-	-	-	-	-	-	-	-			1 2	
Long Beach State NR	-		-	19	19	17	18	23	-	-	-	-	24	22	18	22 2		UC Riverside NR	-	-	-	-	-	-	-	-	-	-	- 2	2 2	
Charlotte NR	-		-	-	-	-	-	-	-	-	-	-	-	-	-		22 23	Creighton NR		-	-	-	-	-	-	-	-	-	-	- 2	
Rutgers NR			-	-	-	-	-	-	-	-	-	-	-	-	-			Charlotte NR	-	-	-	-	-	-	-	25	-	-		25 t2	
Pepperdine 19		23	20	17	13	11	12	12	11	10	13	13	17	17		24 2		Oklahoma State 23	24	21	19	18	15	17	17		19 t			8 t2	
MississippiNR	-	-	-	-	-	23	23	21	20	20	24	23	19	24	-	- 2	25	Oregon State 15	8	5	4	2	8	9	9	9	9	11	16 2	3 2	.5
St. John's NR	-	-	-	-	-	-	-	-	-	-	-	-	-	-	23	20	-	UL Lafayette NR	-	-	-	-	-	25	-		-	-	- 2	4	-
Oklahoma State 22	22	17	17	21	16	14	14	14	13	15	15	12	20	19	16	21	-	NC State NR	-	-	-	-	-	-	23	-	-	-	- 2	25	-
MichiganNR	-	-	-	-	-	-	-	-	-	-	22	20	16	16	24	23	-	Pepperdine 20	10	9	12	12	10	8	11	12	14	17	22	-	-
Oregon State 16	15	10	9	9	9	5	4	4	9	8	8	8	8	15	22	-	-	Mississippi State NR	-	-	-	-	-	21	18	21	23 t	19	24	-	-
UCLA 13	11	15	15	23	23	-	-	-	-	-	-	25	22	21	-	-	-	Cal State Fullerton 8	6	15	15	15	14	18	16	14	20	- :	25	-	-
Cal State Fullerton . 14	12	12	10	10	7	13	13	13	12	18	17	15	-	-	-	-	-	MichiganNR	-	-	-	-	-	-	-	23	22	24	-	-	-
Mississippi State 25	-	-	24	-	-	-	-	-		22	20	22	-	-	-	-	-	UCLA 21	-	-	-	-	-	-	-	-	-	25	-	-	-
Georgia Tech 12	13	16	16	15	21	-	-	-	-	-	-	24	-	-	-	-	-	College of Charleston NR	-	-	-	-	-	-	-	-	25	-		-	-
Tulane 15	18	22	21	-	-	-	-	-	21	24	23	-	-	-	-	-	-	Stetson NR	-	-	-	-	-	-	24	24	-	-	-	-	-
NC State NR	-	-	-	-	-	-	-	-	-	-	25	-	-	-	-	-	-	Kentucky NR	20	17	16	16	20	22	-	-	-	-	-	-	-
Oklahoma NR		-	-	-	-	21	20	17	19	23	-	-	-	-	-	-	-	OklahomaNR	-	-	-	21	22	24	-	-		-		-	-
East Carolina NR	-	-	-	-	-	25	22	19	22	-	-	-	-	-	-	-	-	East Carolina NR	-	-	24	20	24	-	-	-	-	-	-	-	-
Kentucky NR		-	-	-	-	24	25	22	24		-	-	-	-	-	-	-	Tulane	-	-	-		25	-	-	-		-		-	-
USC NR		-	-	-	20	19	19	25	25		-	-	-	-	-	-	-	Auburn NR	17	13	21			-	-	-		-		-	-
Auburn NR	-	-	-	-	24	20	-	-	-	-	-	-	-	-	-	-	-	USC NR	-	24	23	-	-	-	-	-	-	-	-	-	-
Miami2		5	11	12	11		-	-	-	-	-	-	-	-	-	-	-	Alabama NR	22	_	25	-	-	-	-	-	-	-		-	-
Evansville 21					25	-	-	-	-	-	-	-	-	-	-	-	-	Nebraska 12	18	22	-	-	-	-	-	-	-	-		-	-
Nebraska 17				18	-	-	-	-	-	-	-	-	-	-	-	-	-	Miami	15	23	-	-	-	-	-	-	-	-		-	-
NC State NR			-		_	-	-	-	-	-	-	-	_	_	-	-	-	Georgia Tech11	23		-	_	-	-	-	-	-	-	-	-	
Winthrop				- 27		-	-	-				-	-		-	_	_	Tennessee 19	20	-			-	-	-	-		_	_	_	_
Tennessee 11				-	-	_	_	_	_	_	_	_	_	-	_	_	-	Baylor 24	-	_	_	_	_	-	_	_	_	_	-	-	-
	20	20		-	-	_	_	_	-	_	_	_	_	-	_	-		Stanford 25		_	_	_	_	_	_	_	_	_		_	
																		Stanioru 20	-	-	-	-	-	-	-	-	-	-	-	-	-

## NATIONAL POLL

### COLLEGIATE BASEBALL

### **NCBWA**

	F	F	F	F	м	м	м	М	A	A	A	Α	А	М	м	м	м			F	F	F	м	м	м	М	А	A	А	A	A	м	м	мм
Team PS	г 5	г 12	г 19	г 26	5	12	19	26	2	9		23	30	7		21		Team	PS	г 12	г 19	г 26	5	12	19	26	2	9	А 16	23	30			21 28
Vanderbilt 8	6	3	1	1	1	1	2	5	4	3	3	2	1	1	1	1	1	Vanderbilt	11	4	1	1	1	1	1	3	1	1	1	1	1	1	1	1 1
Rice 1	1	6	6	6	10	9	9	15	14	12	12	8	6	3	2	2	2	Rice	1	6	8	6	9	7	7	9	8	5	6	3	3	3	2	22
Florida State 13	10	5	2	2	2	2	1	1	1	1	1	1	2	2	3	3	3	North Carolina	4	3	3	3	3	2	5	5	3	2	2	6	5	4	3	4 3
North Carolina 5	4	4	3	3	3	3	4	3	2	2	2	4	5	5	4	4	4	Texas	6	15	17	14	11	10	9	8	7	6	5	5	4	6	5	54
Virginia 10	8	10	11	8	5	7	7	6	6	7	8	5	4	4	5	5	5	Arizona State	14	12	13	10	12	19	14	12	15	12	11	10	10	8	6	65
San Diego NR	18	22	21	21	-	-	24	24	-	24	18	16	10	7	6	6	6	Florida State	15	10	6	5	4	3	2	1	2	4	3	2	2	2	4	36
Texas7	13	23	22	22	19	19	12	9	7	6	6	9	7	8	7	7	7	Virginia	7	8	9	8	5	9	8	6	5	8	8	7	6	5	8	87
Arizona State 14	12	11	14	12	14	18	14	10	12	10	9	6	9	11	8	8	8	San Diego	NR	-	-	-	-	-	27	24	28	ť25	22	21	16	14	12	98
Arkansas 4	5	9	10	10	11	11	10	7	3	5	4	3	3	6	9		9	South Carolina	3	1	2	2	2	4	3	2	4	3	4	4	8	7	7	79
South Carolina 3	3	2	4	4	4	4	5	4	5	4		10	17	14		10	10	Coastal Carolina	NR	-	30	26	24	23	20	19	18	20	21	20	19			11 10
Arizona 27	25	17	17	17	24	21	23	23	15	8	7	12	18	15				Texas A&M	NR	-	-	30	21	16	13	17	17	17	16	16	11	10		13 11
Coastal Carolina NR	-	-	30	26	29	23	20	19	19	23	-	-	-	29		18		Arizona	NR		23	20	25	24	21	20	14	11	10	13	15			10 12
Clemson 2	2	1	5	5	6	6	6	12	16	14	13	21		23		15		Arkansas	8	11	10	11	15	11	10	7	6	9	7	8	7			17 13
UC Riverside NR	-	29	-	-	-	-	-	-	-	-	-	-		17		13		Wichita State	18	17	24	16	23	20	18	15	13		14	11	12			12 14
UC Irvine NR	-	-	-	-	-	29	29	27	24	20	20	23	26	26		17		UC Irvine	NR	-	-	-	-	-	-	-	30		t27	23	22			16 15
Long Beach State . 30	30	20	20		20	17	18	18	27	- 11	-	-7	-	16		16 10		Clemson	2 NR	2	4	4	7	6	6	11 28	16	13		17	14			18 16
Wichita State 17 Missouri NR	17	18	19	18	25	20	15	11 25	8 29	29	10	-	12	9 19		12 14		Missouri Charlotte	NR	-	-	-	-	-	-	20	- 29		- 23	- 22	28 25			14 17 20 18
Texas A&M NR	-	- 28	- 24	- 19	9	8	8	25 14	29 13	29 15	- 14	- 22				14 23		Long Beach State	NR	- 25	- 26	- 19	- 19	- 17	- 19	- 22	29		23 29	22 28	25 23			20 10
Mississippi	- 19	20 15		16	9 16	14	13	14	10	13		22				23 20		TCU	22	23 21	20 18	-	-		-	-	-	-	-	-	23 29			22 20
La-Lafayette NR	-	-		- 10	-	-	-	28	30	30	20	- 25	-	-		20		Mississippi	13	13	11	18	16	15	17	18	19	15	19	18	13			19 21
Creighton NR	-		-	-	-			-	-	-		-	-	-	-			Oklahoma State	21	16		24	20	18	16	16		14			17			15 22
TCU 15	15	16	12	23	23	28	28	26	28	28	27	27	27	27		24		Creighton	NR	-	-			-	-	-	-		-					25 23
Oral Roberts 29	29	27	-								-	-	-	-		-		Louisiana-Lafayette	NR	-	-	29	-		-	-	27	23	25	-	-			24 24
Charlotte NR	-	-	-	-	-	-	-	-	-	-	26	26	-	-	-	-	25	Oregon State	17	9	7	7	8	5	4	4	10	10	9	9	9			23 25
Rutgers NR	-		-	-	-	-		-	-	-	-	29	-	-	-	-	26	Pepperdine	20	18	15	12	10	8	11	10	9	7	12	15	21			26 26
Mississippi State NR	-	-	-	-	-	-	-	-	23	18	15	17	15	13	20	19	27	UC Riverside	NR	-	-	-	-	-	-	-	-	-	-	-	-	-	- :	28 27
Miami 6	14	13	16	15	15	-	-	-	-	-	-	-	-	-	-	25	28	East Carolina	NR	-	-	-	-	27	23	21	22	-	-	t25	-	30	29	- 28
Oregon State NR	22	12	9	9	7	5	3	2	9	9	11	11	8	12	19	28	29	NC State	NR	-	29	25	27	-	30	27	21	21	20	24	27	28	30	27 29
Pepperdine 19	23	19	18	13	12	13	17	17	18	16	16	15	19	20	28	29	30	Oral Roberts	NR	-	-	-	-	-	-	-	-	-	-	-	-	-	-	- 30
Oklahoma State 24	24	24	23	-	-	22	19	22	20	22	19	13	22	22	18	21	-	Cal State Fullerton	9	5	5	9	6	12	12	14	12	18	17	14	18	25	23	29 -
UCLA 26	27	-	-	-	-	-	-	-	-	-	24	18	11	10	12	26	-	Miami	5	7	14	15	14	25	26	-	-	-	-	-	-	-	- ;	30 -
St. John's NR	-	-	-	-	-	-	-	-	-	-	-	-	29	30	30	30	-	Mississippi State	NR	-	-	-	-	-	-	-	26	19	18	19	20	18	24	
NC State NR	-	30	26	25	28	-	-	-	-	26	25	-	-	-	-	27	-	Michigan	NR	-	-	-	-	-	-	-	-	-	-	29	26	26	-	
Cal State Fullerton 12	9	8	8	11	8	15	16	16	17	21	21	14	20	-	24	-	-	College of Charleston	NR	-	-	-	30	30	-	-	-	-	-	t25	24	27	-	
Stetson NR	-	-	-	-	-	-	-	-	-	-	22	24	28	28	26	-	-	Minnesota	NR	-	-	-	-	-	-	-	-	-	-	-	30	-	-	
Georgia Tech 11	11	14	15	14	21	-	-	-	-	-	-	19	24	24	29	-	-	Oklahoma	30	-	-	-	-	-	29	23	23		26	27	-	-	-	
Michigan NR	-	-	-	-	-	-	-	-	-	25		20	13	21	-	-	-	Stetson	NR	-	-	-	-	-	-	-	-		30	30	-	-	-	
Col. of Charleston NR	-	-	-	-	30	-	-	-	-	27	30	30	30	-	-	-	-	Tulane	16			27	28	-	-	-	24		24	-	-	-	-	
Houston NR	-	-	-	-	-	-	-	-	-	-	-	28	-	-	-	-	-	Kentucky	27	26	25	21	17	13	15	13	20	22	ť27	-	-	-	-	
Tulane NR	-	-	-	-	-	-	-	29	25	-	28	-	-	-	-	-	-	Ohio State	NR	-	-	-	-	-	-	29	25	29	-	-	-	-	-	
Cal Poly SLO NR	-	-	-	-	-	-	-	-	-	-	29	-	-	-	-	-	-	Alabama	28			16	13	22	25	25	-	-	-	-	-	-	-	
Florida NR	-	-	-	-	-	-	-	-	22	17	-	-	-	-	-	-	-	Nebraska	12		12		22	21	24	26	-	-	-	-	-	-	-	
Kentucky NR	-	-	-	-	18	12	11	8	11	19	-	-	-	-	-	-	-	Southern Miss	NR	-	-	- 02	26	26	28 22	30	-	-	-	-	-	-	-	
Oklahoma NR	-	-	-	-	-	24	21	20	21	-	-	-	-	-	-	-	-	Auburn Kanaga Stata	NR		-		18	13 20	22	-	-	-	-	-	-	-	-	
East Carolina NR Texas State NR	-	-	-	-	-	27	22	21 30	26	-	-	-	-	-	-	-	-	Kansas State Florida Atlantic	NR NR	-	- 28	- 28	-	28 29	-	-	-	-	-	-	-	-	-	
USC 25	-	- 21	-	- 28		- 25	- 25	50	-	-	-	-	-	-	-	-	-	Florida Atlantic Georgia Tech	NR 10		28 21		- 29	29	-	-	-	-	-	-	-	-	-	
Nebraska	7	7	7		20 17	25 16	25 26	-	-	-	-	-	-	-	-	-		Winthrop	NR	79 24				-	-	-	-	-	-	-	-	-	-	
Auburn NR	-	-	29			10	20	-				-	-	-	-	-	-	UCLA	23		22	-	-		-	-	-	-	-	-	-		-	
VMI NR	-	-	- 25	-	-	30	30	-	-	-	-	-	-	-	-	-	-	Stanford	24	28		-	-	-	-	-	-	-	-	-	-	-	-	
Southern Miss NR	-	-	-		27	26		-	-	-	-	-	-	-	-	-	-	LSU	NR	29	-	-	-	-	-	-	-	-	-	-	-	-	-	
Alabama NR	-	-	28		22	-	-	-	-	-	-	-	-	-	-	-	-	Tennessee	25	30	-	-	-	-	-	-	-	-	-	-	-	-	-	
Florida Atlantic NR	-	-		27	-	-	-	-	-	-	-	-	-	-	-	-	-	Georgia	19	-	-	-	-	-	-	-	-	-	-	-	-	-	-	
Baylor 21	20	-		29	-	-	-	-	-	-	-	-	-	-	-	-	-	Baylor	26	-	-	-	-	-	-	-	-	-	-	-	-	-	-	
South Florida NR	-	-	-	30	-	-	-	-	-	-	-	-	-	-	-	-	-	Evansville	29	-	-	-	-	-	-	-	-	-	-	-	-	-	-	
Tulane 16	16	25	25	-	-	-		-	-	-	-	-	-	-	-	-	-																	
Evansville	28	26	-	-	-	-	-	-	-	-	-	-	-	-	-	-	-																	
Georgia 22	21	-	-	-	-	-	-	-	-	-	-	-	-	-	-	-	-																	
Tennessee 18	26	-	-	-	-	-	-	-	-	-	-	-	-	-	-	-	-																	
Stanford 23	-	-	-	-	-	-	-	-	-	-	-	-	-	-	-	-	-																	

### THE LAST TIME IT HAPPENED... A Seminole Hit A Grand Slam: Buster Posey vs. Miami, April 28, 2007 Final PITCHING

- Score: FSU 13 Miami 8 Florida State Hit Two Grand Slams: Stephen Drew & Jerrod Brown at Miami, April
- 14. 2002. Final Score: FSU 17 Miami 11 Hit A Walk Off Home Run: Ryne Malone vs. UNC, May 14, 2005, 3R (9th)
- Final Score: FSU 6 UNC 5 Had A Walk Off Hit: Aaron Cheesman vs. UNC, May 15, 2005, 1B (11th) Final Score: FSU 7 UNC 6
- Florida State Hit 2 Home Runs In An Inning: Travis Anderson and Mark Gildea, 7th Inning vs. Maryland, May 4, 2007; Final Score: FSU 9 Maryland 3
- Florida State Hit 3 Home Runs In An Inning: Tony Thomas, Jr., Bryan Henry and
- Ryne Malone, 5th Inning, Jacksonville, April 6, 2005; Final Score: FSU 11 JU 4 Florida State Hit 4 Home Runs In An Inning: Ryne Malone (2), Jack Rye, Dennis
- Guinn, 5th Inning, Brown, March 4, 2006 Final Score: FSU 21 Brown 5 Florida State Hit 5 Home Runs In A Game: 5 - Ryne Malone (2), Jack Rye (2), Dennis Guinn, Brown, March 4, 2006 Final Score: FSU 21 Brown 5
- Florida State Hit 6 Home Runs In A Game: 6 Travis Anderson (2), Tony Thomas, Mark Gildea, Ruairi O'Connor, Brandon Reichert, May 4, 2007 Final Score: FSU 9 Maryland 3
- Florida State Hit 7+ Home Runs In A Game: 7 Stephen Drew (2), Tony McQuade, Tony Richie, Jerrod Brown, Daniel Wardell and Bryan Zech vs. South Alabama, June 1, 2003. Final Score: FSU 12 South Alabama 2
- A Seminole Hit Two Or More Home Runs In An Inning: Ryne Malone (2) vs. Brown, 5th Inning, March 4, 2006 Final Score: FSU 21 Brown 5
- A Seminole Led Off The Game With A Home Run: Tony Thomas, Jr., vs. Maryland, May 4, 2007, Final Score: FSU 9 Maryland 3
- A Seminole Hit Back-To-Back Home Runs In Consecutive At-Bats: Tony Thomas, Jr., vs. Duke, March 30, 2007, Final Score: FSU 15 Duke 3
- Florida State Hit Back-To-Back Home Runs: Tony Thomas, Jr. and Mark Hallberg, vs. Miami, April 27, 2007, Final Score: FSU 7 Miami 6
- A Seminole Hit Two Home Runs In One Game: Travis Anderson, vs. Maryland, May 4, 2007. Final Score: FSU 9 Maryland 3
- A Seminole Hit Three Home Runs In One Game: Mike Futrell (3) vs. Stanford, Feb. 10, 2002, Final Score: FSU 7 Stanford 6
- A Seminole Hit For The Cycle: Stephen Drew at Wake Forest, May 20, 2004, Final Score: FSU 11 Wake Forest 10
- A Seminole Had 5 Hits In One Game: Mark Hallberg (5-for-7) at Maryland, May 5, 2007, Final Score: FSU 20 Maryland 5
- A Seminole Had 6 Hits In One Game: Marshall McDougall (7) at Maryland, May 9, 1999, Final Score: FSU 26 Maryland 2
- A Seminole Had 6 Consecutive Hits: Travis Anderson at the 2006 ACC Tournament versus Virginia and NC State 5/26-27, 2006
- A Seminole Had 7 Hits In One Game: Marshall McDougall (7) at Maryland, May 9, 1999, Final Score: FSU 26 UMD 2
- A Seminole Had 3 Doubles In One Game: Tony Thomas, Jr., (3) vs. Siena, March 4, 2007, Final Score: FSU 22 Siena 3
- A Seminole Had 6 RBIs In One Game: Jack Rye (6) vs. North Florida, February 27, 2007, Final Score: FSU 16, North Florida 3
- A Seminole Had 7 RBIs In One Game: Buster Posey (7) vs. Miami, April 28, 2007, Final Score: FSU 13 Miami 8
- A Seminole Had 8 or more RBIs In One Game: Marshall McDougall (16) at Maryland, May 9, 1999, Final Score: FSU 26 Maryland 2
- Florida State Had Multiple Players With 4+ RBI: Mark Hallberg (5) & Tony Thomas, Jr., (4) vs. Siena, March 4, 2007, Final Score: FSU 22 Siena 3
- A Seminole Stole 5 Bases In One Game: Chip Bifano (6) vs. Keamey State, April 7, 1977, Final Score: FSU 11 Kearney St. 1
- A Seminole Struck Out Four Or More Times In A Game: Ryne Malone (4) vs. Georgia Tech April 21, 2006
- A Seminole Recorded 12 Total Bases: Stephen Drew (12) vs. South Florida (NCAA Reg.), June 2, 2002, Final Score: FSU 13 USF 6
- A Seminole Scored 5 Runs In A Game: Ryan Barthelemy (5) at WFU, March 30, 2002, Final Score: FSU 18 WFU 10
- Florida State Left 15 Or More Runners On: 19 vs. North Carolina, May 15, 2005, Final Score: FSU 7 UNC 6 (11)
- An Opposing Player Hit Two Or More Home Runs In A Game: Andy D'Alessio (2) Clemson, May 13, 2007, Final Score: Clemson 11 FSU 6
- An Opponent Hit Back-To-Back Home Runs: Harbin & D'Alessio at Clemson, May 14, 2006, Final Score: Clemson 11 FSU 2
- An Opponent Hit Back-To-Back-To-Back Home Runs: Jeroloman, McArthur and Leclerc at Florida, June 10, 2005, Final Score: UF 8 FSU 1

- A Seminole Pitcher Threw A No-Hitter: Chris Chavez vs. Charleston Southern, February 18, 1998, Final Score: FSU 13 CSU 0
- Florida State Was No-Hit: Terry Harvey, NC State, March 26, 1993, Final Score: FSU 0 NC State 8
- A Seminole Pitcher Threw A Complete Game: Tyler Chambliss vs. Maryland, March11, 2006, Final Score: FSU 6 Maryland 2
- A Seminole Pitcher Thew A Complete Game Shutout: Rhett James at Virginia. May 7, 2004, Final Score: FSU 8 Virginia 0
- A Seminole Pitcher Threw A Complete Game (7 INN): Mike Hyde vs. Virginia, May 26, 2006, Final Score: FSU 11 UVA 0
- A Seminole Pitcher Thew A Complete Game Shutout (7 INN): Mike Hyde vs. Virginia, May 26, 2006, Final Score: FSU 11 UVA 0
- An Opposing Pitcher Threw A Complete Game: David Kopp (9.0), Clemson, May 26, 2007, Final Score: Clemson 5, FSU 1
- Florida State Shut Out An Opponent: vs. North Florida, March 27, 2007, Final Score: FSU 6 UNF 0
- Florida State Was Shut Out: at North Carolina, March 31, 2006, Final Score: UNC 4 FSU 0
- A Seminole Pitcher Gave Up Three HR In a Game: Bryan Henry vs. Miami, April 27, 2007, Final Score: FSU 7 Miami 6
- A Seminole Pitcher Gave Up Four HR in a Game: Bryan Henry vs. Florida, June 10, 2005, Final Score: UF 8 FSU 1
- A Seminole Pitcher Gave Up A Grand Slam: Bryan Henry vs. Ga. Tech, April 21, 2006, Final Score: GT 15, FSU 8
- A Seminole Struck Out 10 Or More Batters: Danny Rosen (12) vs. Maryland, May 6, 2007 Final Score: FSU 3 Maryland 2
- A Seminole Struck Out 10 Or More Batters in Consecutive Games: Tyler Chambliss 15 vs. Maryland, March 11, 2006 & 10 vs. Virginia Tech, March 19.2006
- A Seminole Struck Out 15 Or More Batters: Tyler Chambliss (15) vs. Maryland, March 11, 2006, Final Score: FSU 6 Maryland 2
- Florida State Walked 10 or More Batters: 11 vs. Florida, April 3, 2007, Final Score: UF 16 FSU 7
- Florida State Did Not Walk A Batter: vs. Clemson, May 11, 2007, Final Score: FSU 11 Clemson 1
- A Seminole Pitcher Won 13+ Games In A Season: Bryan Henry, 2007, 14-0 A Seminole Pitcher Won 20 Games In A Season: Mike Loynd, 1986, 20-1

#### SCORING & MISCELLANEOUS

- Florida State Recorded 20 Or More Hits: 26 vs. Maryland, May 5, 2007, Final Score: FSU 20 Maryland 5
- Florida State Scored 20 Or More Runs: 20 vs. Maryland, May 5, 2007, Final Score: FSU 20 Maryland 5
- Florida State Scored 30 Or More Runs: 34 vs. Marshall, February 4, 1996, Final Score: FSU 34 Marshall 0
- Florida State Scored 10 Or More Runs In An Inning: 15 (7th Inn) vs. Siena, March 4, 2007, Final Score: FSU 22 Siena 3
- An Opponent Scored 10 Or More Runs In An Inning: 11 (2nd Inning) at Clemson, May 3, 2004, Final Score: Clemson 18, FSU 9
- Florida State Swept A Three-Game ACC Series At Home: Virginia Tech, April 13-15, 2007, Scores: 14-1, 4-3, 8-5
- Florida State Swept A Three-Game ACC Series On The Road: Georgia Tech, May 17-19, 2007, Scores: 17-2, 10-2, 17-11
- Florida State Was Swept In An ACC Series At Home: Georgia Tech, April 21-23, 2006, Scores: 15-8, 10-4, 8-7
- Florida State Was Swept In An ACC Series On The Road: Clemson, May 12-14, 2007, Scores: 9-1, 4-3, 11-2
- Florida State Lost An ACC Series At Home: Clemson, May 11-13, 2007, Scores: 11-1, 6-7, 6-11
- Florida State Was Swept At Home: Georgia Tech, April 21-23, 2006, Scores: 8-15, 4-10, 7-8
- Florida State Was Swept In A Non-ACC Series: Hawai'i, March 10-12, 2005, Scores: 15-0. 7-6. 9-6
- Florida State Played 20 or more innings: Wake Forest, May 6, 2006, Score: FSU 4 Wake 3 (20)
- Florida State recorded a walk-off win: Wake Forest, March 16, 2007, Score: FSU 7 Wake 6 (11)
- A Florida State opponent recorded a walk-off win: Clemson, May 13, 2006, Score: CLEM 4 FSU 3 (10)

#### 2007 Florida State Baseball Overall Statistics for Florida State (as of May 28, 2007) (All games Sorted by Batting avg)

Record: 47-11 Home: 33-4 Away: 13-4 Neutral: 1-3 ACC: 24-6

Player	AVG	GP-GS	AB	R	н	2B	3B	HR	RBI	TB	SLG%	BB	HBP	SO	GDP	OB%	SF	SH	SB-ATT	PO	A	E	FLD%
23 Tony Thomas Jr	.442	58-58	242	87	107	32	6	11	49	184	.760	42	10	36	2	.537	2	1	30-35	113	167	10	.966
18 Mark Gildea	.389	54-26	113	34	44	9	1	2	27	61	.540	24	5	29	4	.507	2	1	8-11	73	0	2	.973
46 Jack Rye	.383	58-58	222	51	85	12	0	8	57	121	.545	32	4	19	4	.462	4	1	6-7	108	2	0	1.000
8 Buster Posey	.375	58-58	232	62	87	20	2	2	61	117	.504	29	3	26	11	.444	4	4	4-8	404	41	3	.993
13 Jason Stidham	.371	57-57	221	55	82	17	3	4	46	117	.529	28	8	32	3	.450	5	1	5-7	37	96	13	.911
7 Mark Hallberg	.365	58-58	233	65	85	12	3	3	53	112	.481	40	1	19	11	.455	3	14	10-12	91	165	7	.973
5 D'Vontrey Richard	.363	47-33	124	38	45	4	3	2	20	61	.492	10	7	26	5	.434	2	0	2-3	53	2	4	.932
2 Ohmed Danesh	.338	41-16	77	15	26	6	1	2	20	40	.519	14	1	17	1	.446	0	0	2-2	30	0	1	.968
17 Brandon Reichert.	.305	58-58	210	39	64	14	0	3	46	87	.414	16	7	26	9	.370	2	5	1-2	466	29	5	.990
24 Dennis Guinn	.302	41-39	139	28	42	13	1	4	33	69	.496	19	5	12	4	.398	3	0	0-0	52	4	0	1.000
9 Ruairi O'Connor	.299	43-29	97	18	29	10	0	1	22	42	.433	11	3	16	4	.381	2	1	4-5	14	0	0	1.000
20 Travis Anderson	.284	42-22	88	19	25	7	1	3	11	43	.489	7	1	21	2	.340	1	2	0-0	3	0	0	1.000
19 Brady Thomas	.313	20-0	16	2	5	3	0	0	3	8	.500	1	1	3	1	.389	0	0	0-0	48	0	0	1.000
6 Tommy Oravetz	.292	49-10	72	15	21	4	0	1	16	28	.389	11	7	14	0	.429	1	2	0-0	5	13	4	.818
45 Josh Spivey	.286	11-0	7	1	2	0	0	0	2	2	.286	5	1	2	0	.615	0	0	0-0	0	0	0	.000
38 Stephen Cardullo.	.200	11-0	10	2	2	0	0	1	5	5	.500	1	0	2	0	.250	1	0	0-0	0	3	1	.750
3 Devin Gonzalez	.133	14-0	15	3	2	0	0	0	3	2	.133	2	0	2	0	.222	1	0	0-0	28	0	0	1.000
26 Jimmy Marshall	.000	1-0	1	0	0	0	0	0	0	0	.000	0	0	0	0	.000	0	0	0-0	2	3	0	1.000
14 Ryan Strauss	.000	1-0	0	1	0	0	0	0	0	0	.000	0	0	0	0	.000	0	0	0-0	6	12	0	1.000

LOB - Team (536), Opp (430). DPs turned - Team (50), Opp (66). CI - Team (2), Posey, B. 2, Opp (3). IBB - Team (5), Thomas, T. 2, Gildea, M. 1, Posey, B. 1, Rye, J. 1, Opp (8). Picked off - Thomas, T. 5, Rye, J. 2, Reichert, B. 2, Posey, B. 1, Gildea, M. 1, Danesh, O. 1, Hallberg, M 1, Stidham, J. 1.

#### (All games Sorted by Earned run avg)

Player	ERA	W-L	APP	GS	CG	SHO/CBC	) sv	IP	H	R	ER	BB	SO	2B	3B	HR	AB	B/Avg	WP	HBP	BK	SFA	SHA
22 Bryan Henry	2.54	14-1	17	17	0	0/1	0	109.2	97	36	31	25	112	19	1	8	404	.240	2	8	1	0	7
25 Michael Hyde	3.35	10-2	18	15	0	0/1	0	78.0	69	39	29	28	58	16	1	2	283	.244	5	9	0	3	7
14 Ryan Strauss	3.70	9-3	16	15	0	0/2	0	80.1	80	40	33	34	52	14	1	5	306	.261	3	8	0	2	2
8 Buster Posey	0.00	0-0	1	0	0	0/0	0	1.0	2	0	0	1	0	0	0	0	4	.500	0	0	0	0	0
26 Jimmy Marshall	1.42	2-0	22	0	0	0/2	0	31.2	23	5	5	16	25	3	1	1	110	.209	4	2	0	3	0
10 Matt Fairel	2.73	1-0	19	0	0	0/1	1	26.1	20	10	8	12	19	4	0	1	100	.200	1	2	1	0	0
30 Brian Chambers	3.99	3-0	30	0	0	0/1	1	38.1	39	21	17	16	26	13	0	0	143	.273	1	6	2	2	3
27 Caleb Graham	4.00	1-2	13	3	0	0/1	1	27.0	21	18	12	15	23	6	0	3	102	.206	1	3	0	1	1
32 Casey Whitmer	4.40	1-0	12	0	0	0/1	0	14.1	13	7	7	10	17	3	0	0	53	.245	1	3	0	0	0
40 Danny Rosen	4.60	2-1	25	3	0	0/2	8	43.0	39	24	22	17	61	4	1	4	161	.242	2	4	0	1	4
1 Travis Burge	4.67	1-0	25	0	0	0/1	1	27.0	25	14	14	9	26	6	1	2	99	.253	2	4	0	1	1
16 Bo O'Dell	5.06	3-1	13	5	0	0/1	0	32.0	32	18	18	12	24	9	1	3	125	.256	3	3	0	1	1
33 Trenton Jarvis	7.71	0-0	4	0	0	0/0	0	2.1	1	4	2	3	4	1	0	0	10	.100	0	1	0	0	0
31 Luke Tucker	9.00	0-1	8	0	0	0/0	1	6.0	6	8	6	5	8	1	0	0	25	.240	1	2	0	0	0
Totals	3.55	47-11	58	58	0	5/5	13	517.0	467	244	204	203	455	99	7	29	1925	.243	26	55	4	14	26
Opponents	7.78	11-47	58	58	1	0/0	5	490.2	753	535	424	292	302	163	21	47	2119	.355	52	64	11	33	32

PB - Team (15), Posey, B. 11, Thomas, B. 3, O'Connor, R. 1, Opp (19). Pickoffs - Team (13), Posey, B. 5, Henry, B. 3, Hyde, M. 2, Fairel, M. 1, Chambers, B. 1, Marshall, J. 1, Opp (12). SBA/ATT - Posey, B. (24-41), Henry, B. (6-11), Strauss, R. (4-9), Hyde, M. (7-8), Rosen, D. (2-5), Fairel, M. (2-3), Graham, C. (1-2), Thomas, B. (2-2), Chambers, B. (0-2), Tucker, L. (1-1), Jarvis, T. (1-1), Burge, T. (1-1), Marshall, J. (0-1), O'Dell, B. (1-1).

#### 2007 Florida State Baseball Overall Statistics for Florida State (as of May 28, 2007) (All games Sorted by Fielding pct)

Pla	ayer	C	PO	A	E	FLD%	DPs	SBA	CSB	SBA%	PB	CI
46	Jack Rye	110	108	2	0	1.000	0	0	0		0	0
24	Dennis Guinn	56	52	4	0	1.000	0	0	0		0	0
19	Brady Thomas	48	48	0	0	1.000	0	2	0	1.000	3	0
3	Devin Gonzalez	28	28	0	0	1.000	3	0	0		0	0
14	Ryan Strauss	18	6	12	0	1.000	1	4	5	.444	0	0
25	Michael Hyde	15	3	12	0	1.000	1	7	1	.875	0	0
9	Ruairi O'Connor	14	14	0	0	1.000	0	0	0		1	0
16	Bo O'Dell	8	2	6	0	1.000	0	1	0	1.000	0	0
27	Caleb Graham	6	1	5	0	1.000	0	1	1	.500	0	0
26	Jimmy Marshall	5	2	3	0	1.000	0	0	1	.000	0	0
10	Matt Fairel	4	1	3	0	1.000	0	2	1	.667	0	0
32	Casey Whitmer	3	1	2	0	1.000	0	0	0		0	0
20	Travis Anderson	3	3	0	0	1.000	0	0	0		0	0
8	Buster Posey	448	404	41	3	.993	4	24	17	.585	11	2
17	Brandon Reichert.	500	466	29	5	.990	43	0	0		0	0
7	Mark Hallberg	263	91	165	7	.973	41	0	0		0	0
18	Mark Gildea	75	73	0	2	.973	0	0	0		0	0
2	Ohmed Danesh	31	30	0	1	.968	0	0	0		0	0
23	Tony Thomas Jr	290	113	167	10	.966	37	0	0		0	0
5	D'Vontrey Richard	59	53	2	4	.932	0	0	0		0	0
13	Jason Stidham	146	37	96	13	.911	4	0	0		0	0
22	Bryan Henry	20	7	11	2	.900	0	6	5	.545	0	0
1	Travis Burge	7	1	5	1	.857	1	1	0	1.000	0	0
6	Tommy Oravetz	22	5	13	4	.818	1	0	0		0	0
30	Brian Chambers	11	1	8	2	.818	1	0	2	.000	0	0
40	Danny Rosen	9	1	6	2	.778	0	2	3	.400	0	0
38	Stephen Cardullo.	4	0	3	1	.750	0	0	0		0	0
33	Trenton Jarvis	1	0	0	1	.000	0	1	0	1.000	0	0
45	Josh Spivey	0	0	0	0	.000	0	0	0		0	0
31	Luke Tucker	0	0	0	0	.000	0	1	0	1.000	0	0
Tot	tals	2204	1551	595	58	.974	50	26	19	.578	15	2
Opj	ponents	2215	1472	636	107	.952	66	72	20	.783	19	3

Hitting minimums - 75 AB Pitching minimums - 3 Games 50 IP

#### 2007 Florida State Baseball Games Summary for Florida State (as of May 28, 2007) (All games)

Inning-by-inning	1	2	3	4	5	6	7	8	9	EX	Total			
Florida State         71         53         86         62         27         77         73         66         19         1         535           Opponents         28         35         24         30         22         24         27         23         31         0         244														
Win-Loss Record When														
Overall					Aft	er (	6 lea	ndin	g	45	-1			
Conference							. tra		-		-10			
Non-Conference Home games							. tie 7 lea			45	-0 -1			
Away games							. tra		-		-10			
Neutral site	1-3						. tie				-0			
Day games										46				
Night games vs Left starter							. tra		-		-10 -0			
vs Right starter 24-8         1-Run games														
1-Run games														
2-Run games 1-2 1 home run 12-5														
5+Run games 33-4 2+ home runs 10-1														
Extra innings       1-0         Shutouts       5-0         Opponent 0 home runs 34-5														
Extra innings 1-0 Shutouts 5-0 Opponent 0 home runs 34-5														
Extra innings 1-0 Shutouts 5-0 Scoring 0-2 runs 0-2 3-5 runs 7-4 Deponent 0 home runs 34-5 1 home run. 9-4 2+ HRs 4-2														
Extra innings 1-0         Shutouts 5-0       Opponent 0 home runs 34-5         Scoring 0-2 runs 0-2       1 home run. 9-4         3-5 runs 7-4       2+ HRs 4-2         6-9 runs 15-5       Made 0 errors 21-2														
Extra innings 1-0         Shutouts 5-0       Opponent 0 home runs 34-5         Scoring 0-2 runs 0-2       2+ HRs 4-2         3-5 runs 7-4														
Shutouts														
Shutouts														
Shutouts														
Scoring 0-2 runs       0-2														
·····	1-3				•••	•••	•••• 4	те	1101	5. 30	-3			
Scored in 1st inning	25-8				Out	-hi	t opp	one	nt	44	-3			
Opp. scored in 1st							t by				-7			
Scores first					Hit	s a	re ti	.ed.	••••	1	-1			
Opp. scores first	13-6													
Record when team scor	es:													
Runs 0 1 2	3		4	5		6	7		8	9	10+			
W-L 0-0 0-2 0-0	1-:	2	4-1	2-1	4	1-4	4-1	-	4-0	3-0	25-0			
Record when opponent	score	s:												
Runs 0 1 2	3		4	5		6	7		8	9	10+			
W-L 5-0 7-0 9-0	10-	0	3-0	4-3	4	1-0	1-2	2	3-2	0-1	1-3			
Record when leading a	ftore													
Inn. 1 2 3	4		5	6		7	8							
W-L 23-4 28-3 37-1	. 38-2	14		45-1	45	5-1	46-1	_						
	<i>.</i> .													
Record when trailing Inn. 1 2 3	after 4		5	6		7	8							
	.0 4-:		3-10		0 1	, L-10		.0						
Record when tied afte			_	_		_								
Inn. 1 2 3 W-L 18-2 15-1 8-0	4		5 4_0	6 0-0	1	7 L-0	8 0-0	<b>`</b>						
W-D 10-2 13-1 0-0	5-1	0	0	0-0	-	-0	0-0	,						
Current losing streak	: 2													
Longest winning stream														
Longest losing streak	: : 2													
Home attendance : 168	863 (	37	dat	es av	g =	4	563)							
Away attendance : 69					-		333)							
Total attendance: 238	857 (	58	dat	es av	g =	4:	118 )							

#### 2007 Florida State Baseball Game Results for Florida State (as of May 28, 2007) (All games)

Period 2, 2007         Bil Period	Game date	Opposing team	Score		e/r 1		Inns	Overall	ACC	Pitcher of record	Attend Time
Teb 02, 2007         #11 Temmossee         M         4-0         4 7         0/1         2         9         2-0         0         0-0         0			 W 9-2		'			1- 0- 0	0- 0- 0	Henry, B. (W 1-0)	
Teb 06, 2007         #11 Tennessee         M 19-7         19 22         0/ 7 11 4         9         3-0-0         0         0-0         0											
Pab 09, 2007       UNC Abschrille       W17-8       17 18       0 / 8 12       3       9       4 - 0       0       0 - 0       0       0 - 0       0       W 2-01       4460       312         Pab 11, 2007       UNC Abschlile       W15-1       15 17       1 / 1 7       3       9       6 - 0       0 - 0       0       0       W 2-01       4552       2357         Pab 15, 2007       Hofstra       W 16-1       16 19       1 / 1 3       0       9       0 - 0       0 <td></td>											
Teb         11         10         12         1         1         13         9         6         0         0         0         0         0         10         12         12         12         12         12         12         12         12         13         10         0								4-0-0	0-0-0		
Teb 16, 2007       Hofetra       W 10-1       10 19       2/1       8       9       7.0       0 <th0< th="">       &lt;</th0<>	Feb 10, 2007	UNC Asheville	W 12-6	12 14	4/6	52	9	5- 0- 0	0- 0- 0	Hyde, M. (W 2-0)	4290 2:45
Fab 17, 2007       Hofstra       M 16-1       16 15 3/3 7 2       9       9       9       0	Feb 11, 2007	UNC Asheville	W 15-1	15 17	1/1	73	9	6- 0- 0	0- 0- 0	O'Dell, B. (W 1-0)	4156 2:54
reb 18, 2007       Hofstra       W 11-3       11 15       3/3       7       2       9       9       0-0       0       0-0       Detruss, R. (W 2-0)       3842 1:31         Feb 23, 2007       Appalachian State       W 10-3       11 12       2       1       9       11-0       0       0       0-0       Detruss, R. (W 2-0)       4403 3:24         Feb 23, 2007       Appalachian State       W 10-8       12 14       3/8       7       1       9       12-0       0       0-0       0       Detruss, R. (W 4-0)       3832 2:42         Feb 23, 2007       North Filtorida       W 14-4       14 83 3/4       2       9       15-0       0       0-0       0       Detruss, R. (W 4-0)       3882 2:42         Kar 04, 2007       Siana       W 2-3       22 22 0/3       7       0       9       17-0       0       0-0       0       Detruss, R. (W 4-0)       3892 5:20         Mar 10, 2007       Indiana       W 2-3       22 22 0/3       7       9       17-0       0       0-0       0       Detruss, R. (W 4-0)       3895 2:20         Mar 10, 2007       Indiana       W 2-2       3       21-0       0       0-0       Detruss, R. (W 5-0)       557 2:75	Feb 16, 2007	Hofstra	W 10-1			B 2	9		0- 0- 0	Henry, B. (W 2-0)	3859 2:35
Peb 20, 2007 at Florida       W 14-6       14 20       0 / 0 / 3       9       10-0 - 0       0 - 0 - 0       Durge, T. (W 1-0)       5140 3:19         Peb 24, 2007       Appalachian State       W 10-2       10 11 2/2 6       1       9       12-0 - 0       0 - 0 - 0       Durge, T. (W 1-0)       4732 2:36         Peb 25, 2007       March Florida       W 16-3       12 4 14       1/3 8       1       9       12-0 - 0       0 - 0       0 - 0       Dise, T. (W 1-0)       3734 3:30         Var 02, 2007       Sinna       W 16-3       15 4 1 3/3 9       9       9       15 - 0 - 0       0 - 0       0 - 0       Dise, T. (W 1-0)       382 2:40         Mar 04, 2007       Indiana       W 6-3       6 18 3/4 6 2       9       15 - 0 - 0       0 - 0       0 - 0       Bite N 1-0       305 2:25         Mar 10, 2007       Indiana       W 6-2       8 8 2/ 2 6       9       15 - 0       0 - 0       0 - 0       Barte N, (W -0)       382 2:40         Mar 11, 2007       Indiana       W 6-2       8 8 2/ 2 6       9       15 - 0       0 - 0       0 - 0       Barte N, (W -0)       382 3:30         Mar 11, 2007       Make Forcet       W 7-6       7 12 1/ 6 8       0 (1 3 9 2 2:0       1 - 0       0 - 0<											
reb 21, 2007       Appalachian State       W       6-3       6       12       0       9       12.0       0       0       0       0       Benzy, B. (W       4-00       3493         Feb 25, 2007       Appalachian State       W       12.4       3/8       7       1       9       12.0       0       0       0       0       Benzy, B. (W       3-0)       3493       330         Feb 25, 2007       North Fiorida       W       14.4       18       3/4       2       9       15.0       0       0       0       Del Netry, B. (W       3082       21.0         Mar 04, 2007       Siana       W       22.3       22       2       0/3       7       0       9       15.0       0       0       0       Del Netry, B. (W       0       3882       21.6       0 <td></td>											
Preb 24, 2007         Appealachian State         W 10-2         10 11         2/2         6         1         9         12-0         0 <td></td> <td></td> <td></td> <td></td> <td></td> <td></td> <td></td> <td></td> <td></td> <td>• • • •</td> <td></td>										• • • •	
Feb 25, 2007       Appealachian State       W 12-6       11 14       1/4										••••••	
Preb Z7, 2007         North Florida         W 16-3         16 14         1/3         6         2         9         14-0         1         1         1         1         1         1         1         1         1         1         1         1         1											
Mar 03       2007       Siena       W 14-4       14 18       3/ 4       6       2       9       15-0       0       0       0       Ency, B, (W 4-0)       3830       2422         Mar 04, 2007       Siena       W 22-3       22 22       2/2       0/3       7       0       9       17-0       0											
Hare G3, 2007       Siema       W 8-3       8 14       3/3       9       16-0       0       0       Chambers, B. (W 1-0)       382 2:45         Mare (M 2007)       Indiana       W 6-0       10       1/0       7       3       9       16-0       0											
Mar 04, 2007         Siena         W 22-3         22         20         3         7         0         9         17-0-0         1         1 <th1< th=""> <th1< <="" td=""><td></td><td></td><td></td><td></td><td></td><td></td><td></td><td></td><td></td><td></td><td></td></th1<></th1<>											
Mar 11, 2007         Indiana         W         B         2         8         B         2         2         9         10         0		Siena		22 22			9	17- 0- 0	0- 0- 0		
Mar         II.         Ord         S         II         O/O         S         II         O/O         <	Mar 09, 2007	Indiana	W 6-0	6 10	1/0	73	9	18- 0- 0	0- 0- 0	Henry, B. (W 5-0)	3905 2:20
****         16, 2007         Wake Forest         W         7-6         7         12         1/6         8         0         1         1         1         0         1         0         1         0         1         0         1         0         1         0         1         0         1 </td <td>Mar 10, 2007</td> <td>Indiana</td> <td>W 8-2</td> <td>88</td> <td>2/2</td> <td>52</td> <td>9</td> <td>19- 0- 0</td> <td>0- 0- 0</td> <td>Hyde, M. (W 6-0)</td> <td>4396 3:00</td>	Mar 10, 2007	Indiana	W 8-2	88	2/2	52	9	19- 0- 0	0- 0- 0	Hyde, M. (W 6-0)	4396 3:00
*Mar         17.         2007         Wake Forest         W         4         3         4         6         0         3         9         22-0-0         2-0-0         3-0-0         Strauss, R. (W 7-0)         4588         2:44           *Mar         21, 2007         at Jackstorville         3-5         1 </td <td>Mar 11, 2007</td> <td>Indiana</td> <td>W 9-0</td> <td>9 11</td> <td>0/0</td> <td>32</td> <td>9</td> <td>20- 0- 0</td> <td>0- 0- 0</td> <td>Strauss, R. (W 4-0)</td> <td>4086 2:08</td>	Mar 11, 2007	Indiana	W 9-0	9 11	0/0	32	9	20- 0- 0	0- 0- 0	Strauss, R. (W 4-0)	4086 2:08
<ul> <li>*Mar 12, 2007 wake Forcest</li> <li>War 12, 2007 at Jacksonville</li> <li>3 - 5 L</li> <li>3 7 2/5 5</li> <li>0 9 23-1-0</li> <li>0 - 0 3-0-0</li> <li>3 - 0 - 0 3reaus, R. (W 5-0)</li> <li>3 - 0 - 0 3reaus, R. (W 5-0)</li> <li>3 - 0 - 0 3reaus, R. (W 5-0)</li> <li>3 - 0 - 0 3reaus, R. (W 5-0)</li> <li>3 - 0 - 0 3reaus, R. (W 5-0)</li> <li>3 - 0 - 0 3reaus, R. (W 8-0)</li> <li>3 - 0 - 0 3reaus, R. (W 8-0)</li> <li>3 - 0 - 0 3reaus, R. (W 8-0)</li> <li>3 - 0 - 0 3reaus, R. (W 8-0)</li> <li>3 - 0 - 0 3reaus, R. (W 8-0)</li> <li>3 - 0 - 0 3reaus, R. (W 8-0)</li> <li>3 - 0 - 0 3reaus, R. (W 8-0)</li> <li>3 - 0 - 0 3reaus, R. (W 8-0)</li> <li>3 - 0 - 0 3reaus, R. (W 8-0)</li> <li>3 - 0 - 0 3reaus, R. (W 8-0)</li> <li>3 - 0 - 0 3reaus, R. (W 8-0)</li> <li>3 - 0 - 0 3reaus, R. (W 8-0)</li> <li>3 - 0 - 0 3reaus, R. (W 8-0)</li> <li>3 - 0 - 0 3reaus, R. (W 8-0)</li> <li>3 - 0 - 0 3reaus, R. (W 8-0)</li> <li>3 - 0 - 0 3reaus, R. (W 8-0)</li> <li>3 - 0 - 0 3reaus, R. (W 7-0)</li> <li>3 - 0 - 0 3reaus, R. (W 7-0)</li> <li>3 - 0 - 0 3reaus, R. (W 7-0)</li> <li>3 - 0 - 0 3reaus, R. (W 7-0)</li> <li>3 - 0 - 0 - 0 3reaus, R. (W 7-0)</li> <li>3 - 0 - 0 - 0 3reaus, R. (W 7-0)</li> <li>3 - 0 - 0 - 0 3reaus, R. (W 7-0)</li> <li>3 - 0 - 0 - 0 3reaus, R. (W 7-0)</li> <li>3 - 0 - 0 - 0 3reaus, R. (W 7-0)</li> <li>3 - 0 - 0 - 0 3reaus, R. (W 7-0)</li> <li>3 - 0 - 0 - 0 3reaus, R. (W 7-0)</li> <li>3 - 0 - 0 - 0 - 0 3reaus, R. (W 7-0)</li> <li>3 - 0 - 0 - 0 - 0 3reaus, R. (W 7-0)</li> <li>3 - 0 - 0 - 0 - 0 3reaus, R. (W 7-0)</li> <li>3 - 0 - 0 - 0 - 0 - 0 3reaus, R. (W 7-0)</li> <li>3 - 0 - 0 - 0 - 0 - 0 - 0 - 0 - 0 - 0 -</li></ul>	*Mar 16, 2007	Wake Forest	W 7-6	7 12	1/6	B 0	(11)			Marshall, J. (W 1-0)	5089 3:32
Mar 21, 2007 at Jacksonville         3-5 L         3         7         2/5 S         0         9         23-1         0         3-0         0         Graham, C. (L 0-1)         3109 2:50           *Mar 23, 2007         Boston College         W 10-3         10 12 0/3         9         2         1         0         4-0         0         Beston College         W 10-3         10 12 0/3         9         2         2         1         0         0         North Florida         W 10-3         1         9         2         2         2         10         0         0         1         0         0         3         1         9         27-1         0         6         0         0         3         1         9         27-1         0         6         0         0         3         1         9         27-1         0         0         0         13         0         2         2         2         1         0         13         0         2         2         0         1         0         3         1         0         2         1         0         2         1         1         1         1         1         1         1         1         1											
*Mar 23, 2007         Boston College         W 5-1         5 13         1/1         5         1         9         24-1         0         4-0         Henry, B. (W 8-0)         5037 2:25           *Mar 24, 2007         Boston College         W 10-3         10         12         0/3         9         2         9         25-1         0         5         0         N(W 8-0)         5532 2:26           *Mar 22, 2007         Boston College         W 7-0         712         0/0         2         9         25-1         0         6         0         0         Cance         0         236         212         237         10         6         0         0         Cance         0         236         211         29         22-1         0         6         0         Destrons, R. (W 7-0)         663         2133           *Mar 31, 2007 at buke         W 8-5         8         14         0         10         29         22-2         0         8 -1         0         10         10         29         23-3         0         8 -1         0         10         210         220         210         2420         3207         10         2007         2307         210         2100					•						
Mar 24, 2007         Boston College         W 10-3         10 12         0/3 9         2         9         25-1-0         5-0-0         Hyde, M. (W 8-0)         5532 2:26           Mar 27, 2007         North Florida         W 6-0         6         0         0         3         1         9         27-1-0         6-0-0         Strauss, R. (W 6-0)         4386 2:27           Mar 30, 2007         At Duke         W 15-3         15.18         0/3 9         5         9         28-1-0         7-0         Henry, B. (W 7-0)         568 2:53           Mar 31, 2007         at Duke         W 8-5         8 14         0/5 11         4         9         29-2-0         8-1-0         Strauss, R. (W 7-0)         688 2:36           Apr 05, 2007         at 22 Florida         7-16 L         7 13         2/16 13         1         9         30-3-0         8-1-0         Graham, C. (W 8-0)         1528 2:49           Apr 05, 2007         at 21 NC State         6-68         L         6.10         0/1 8 11         4         9         30-40         9-2-0         Hyde, M. (L 8-2)         1012 2:45           Apr 04, 2007         Jarginia Tech         W 4-1         14 16         1/1 3         1<9         33-40         11-2-0         Henry,											
*Mar 25, 2007       Boston College       W       7-0       7       12       0/0       0       2       9       26-1-0       6-0-0       Strauss, R. (W 6-0)       4386       2:27         Mar 27, 2007       North Florida       W       6-0       6       9       0/0       3       1       9       27-1-0       6-0-0       Graham, C. (W 1-1)       4386       2:14         *Mar 31, 2007 at Duke       W       15-3       15       18       0/3       9       28-1-0       7-1-0       0       Henzy, B. (W 7-0)       568       2:37         *Apr 01, 2007 at Duke       W       8-5       8       1       0/5       11       4       9       29-2-0       8-1-0       Strauss, R. (W 7-0)       663       2:36         *Apr 06, 2007 at #21 NC State       W       10-4       10       16       0/4       9       30-3-0       9-1-0       Hyde, M. (L 8-1)       12280       3:28         *Apr 06, 2007 at #21 NC State       W       6-5       6       10       1/8       11       4       9       30-4-0       10-2-0       Whitmer, C. (W 1-0)       1076       2:50         Apr 18, 2007       Virginia Tech       W       4-3       12       1/3		-								••••••	
Mar 27, 2007         North Florida         W 6-0         6         9         0/0         3         1         9         27-1-0         6-0-0         Graham, C. (W 1-1)         4368 2:14           *Mar 31, 2007 at Duke         W 15-3         15         18         0/3         9         5         9         28-1-0         7-0-0         Henry, B. (W 7-0)         568 2:53           *Apr 01, 2007 at Duke         W 8-5         8         14         0/5         11         4         9         29-2-0         8-1-0         Graham, C. (L 1-2)         12208 3:23           *Apr 01, 2007 at #21 NC State         7-16 L         7         13         2/16         1         4         9         30-4-0         9-2-0         Henry, B. (W 8-0)         1528 2:49           *Apr 07, 2007 at #21 NC State         W 6-5         6         10         1/8         11         4         9         30-4-0         9-2-0         Hyde, M. (L 8-1)         1070 2:55           *Apr 13, 2007         Virginia Tech         W 14-1         14         16         1/1         3         1         9         33-4-0         11-2-0         Henry, B. (W 2-0)         4483 2:25           *Apr 13, 2007         Virginia Tech         W 4-3         4         1/2 <td></td> <td>-</td> <td></td> <td></td> <td></td> <td></td> <td></td> <td></td> <td></td> <td></td> <td></td>		-									
*Mar 30, 2007 at Duke       W 15-3       15 18       0/3 9       5       9       28-1-0       7-0-0       Henry, B. (W 7-0)       568 2:53         *Mar 31, 2007 at Duke       5-8       L       5       7       0/8 10       2       9       28-2-0       7-1-0       Hyde, M. (L 8-1)       842 2:33         *Apr 01, 2007 at Duke       W 8-5       8 14 0/5 11       4       9       29-2-0       8-1-0       Graham, C. (L 1-2)       12280 3:23         *Apr 03, 2007 vs #22 Florida       7-16 L       7 13       2/16 13       1       9       30-3-0       9-1-0       Henry, B. (W 8-0)       1528 2:23         *Apr 07, 2007 at #21 NC State       W 10-4       10 16       1/ 8 11       4       9       30-4-0       9-2-0       Henry, B. (W 8-0)       1528 2:43         *Apr 03, 2007 virginia Tech       W 16-1       14 16       1/1 13       9       32-4-0       10-2-0       Whitmer, C. (W 1-0)       1076 2:50         Apr 13, 2007 Virginia Tech       W 4-3       4 12       1/ 3 7       2       9       35-4-0       11-2-0       Hemry, B. (W 9-0)       4843 2:23         *Apr 14, 2007       Virginia Tech       W 4-3       4 12       1/ 3 7       2       9       35-4-0       13-2-0       Orha		-									
*Mar 31, 2007 at Duke       5-8       L       5       7       0/8       10       2       9       28-2-0       7-1-0       Hyde, M. (L 8-1)       842       2:37         *Apr 01, 2007 at Duke       W       8-5       8       14       0/5       11       4       9       29-2-0       8       1-0       Grauss, R. (W 7-0)       683       2:36         *Apr 03, 2007 at #22       NC State       M       10       16       0/4       9       1       9       30-3-0       9-1-0       Henry, B. (W 8-0)       1528       2:49         *Apr 03, 2007 at #21       NC State       6-8       L       610       1/4       1       1       9       30-3-0       9-1-0       Henry, B. (W 8-0)       1528       2:49         *Apr 04, 2007 at #21       NC State       6-6       6       0       0/5       1       0       9       32-4-0       10-2-0       Whenry, B. (W 1-0)       1488       2:43         *Apr 14, 2007       Virginia Tech       W 14-1       14       1       1       1       9       35-4-0       13-2-0       Stauss, R. (W 8-0)       4135       2:38         Apr 13, 2007       Virginia Tech       W 4-2       4       1       1/											
*Apr 01, 2007 at Duke       W 8-5       8 14       0/5       11       4       9       29-2-0       8-1-0       Strauss, R. (W 7-0)       683 2:36         Apr 03, 2007 vs #22 Florida       7-16 L       7 13       2/16 13       1       9       29-3-0       8-1-0       Graham, C. (L 1-2)       12280 3:23         *Apr 05, 2007 at #21 NC State       W 10-4       10 16       0/4       9       13       2/16 13       1       9       30-3-0       9-1-0       Henry, B. (W 8-0)       1528 2:49         *Apr 07, 2007 at #21 NC State       W 6-5       6 10       0/5 11       4       9       30-4-0       9-2-0       Hyde, M. (L 8-2)       1012 245         *Apr 10, 2007 Jacksonville       W 7-2       7 13       1/2 C       0       9       31-4-0       10-2-0       Obel1, B. (W 3-0)       4188 2:43         *Apr 11, 2007 Virginia Tech       W 14-1       14 16       1/1 3       1       9       35-4-0       13-2-0       Strauss, R. (W 8-0)       4135 2:38         Apr 18, 2007 Virginia Tech       W 4-3       4 12       1/5 11       9       35-5-0       13-2-0       Strauss, R. (W 8-0)       4135 2:38         Apr 12, 2007 #2 North Carolina       W 4-2       4 11       0/2 6       9       36-5-0 <td></td> <td></td> <td></td> <td></td> <td></td> <td></td> <td></td> <td></td> <td></td> <td>••••••</td> <td></td>										••••••	
Apr 03, 2007 vs #22 Florida       7-16 L       7 13       2/16 13       1       9       29-3-0       8-1-0       Graham, C. (L 1-2)       12280 3:23         *Apr 06, 2007 at #21 NC State       W 10-4       10 16       0 / 4       9       30-3-0       9-1-0       Henry, B. (W 8-0)       1528 2:49         *Apr 07, 2007 at #21 NC State       W 6-5       6 10       0 / 5 11       0       9       30-4-0       9-2-0       Whitmer, C. (W 1-0)       1076 2:50         Apr 10, 2007       Jacksonville       W 6-5       6 10       0 / 5 11       0       9       32-4-0       10-2-0       Whitmer, C. (W 1-0)       1076 2:50         Apr 11, 2007       Virginia Tech       W 1-1       14 16       1/ 1 3       1       9       33-4-0       11-2-0       Henry, B. (W 9-0)       4843 2:25         *Apr 15, 2007       Virginia Tech       W 4-3       4 12       1/ 3 7       2       9       34-4-0       13-2-0       Strauss, R. (W 8-0)       4135 2:38         Apr 18, 2007       Florida       W 4-2       4 11       1/ 2 6       1       9       35-5-0       13-2-0       Strauss, R. (W 8-0)       5135 2:38         Apr 12, 2007       #2 North Carolina       W 5-4       5       6 1/ 4 5       9											
*Apr 06, 2007 at #21 NC State       W 10-4       10 16 0/4 9 1       9       30-3-0       9-1-0       Henry, B. (W 8-0)       1528 2:49         *Apr 07, 2007 at #21 NC State       6-8       L       6 10       1/8 11       4       9       30-4-0       9-2-0       Hyde, M. (L 8-2)       1012 245         *Apr 08, 2007 at #21 NC State       W 6-5       6 10       0/5 11       0       9       31-4-0       10-2-0       Whitmer, C. (W 1-0)       1076 2:50         Apr 10, 2007 Jacksonville       W 7-2       713 1/2 6       0       9       32-4-0       11-2-0       Ohenry, B. (W 9-0)       4843 2:25         *Apr 13, 2007 Virginia Tech       W 4-3       4 12       1/3 7       2       9       34-40       12-2-0       Chambers, B. (W 2-0)       5806 2:48         *Apr 12, 2007 Virginia Tech       W 8-5       E 16 2/5 9       3       9       35-5-0       13-2-0       Ohambers, B. (W 2-0)       5806 2:48         *Apr 12, 2007 #2 North Carolina       4-5 L       4 12       1/5 11       9       35-5-0       13-2-0       Ohenry, B. (W 10-0)       5179 2:36         *Apr 22, 2007 #2 North Carolina       6-10 L       6 10       1/10 20       2       9       37-5-0       15-2-0       Harshall, J. (W 2-0)       5036 2:48 <td></td>											
*Apr 07, 2007 at #21 NC State       6-8 L       6 10       1/8 11       4       9       30-4-0       9-2-0       Hyde, M. (L 8-2)       1012 245         *Apr 08, 2007 at #21 NC State       W 6-5       6 10       0/5 11       0       9       31-4-0       10-2-0       Whitmer, C. (W 1-0)       1076 2:50         Apr 10, 2007       Jacksonville       W 7-2       7 13       1/2 6       0       9       32-4-0       10-2-0       Whitmer, C. (W 1-0)       488 2:43         *Apr 13, 2007       Virginia Tech       W 14-1       14 16       1/1<3							9				
Apr 10, 2007       Jacksonville       W       7-2       7 13       1/2       6       0       9       32-4-0       10-2-0       O'Dell, B. (W 3-0)       4188       2:43         *Apr 13, 2007       Virginia Tech       W 14-1       14       16       1/1       3       1       9       33-4-0       11-2-0       Henry, B. (W 9-0)       4843       2:25         *Apr 14, 2007       Virginia Tech       W 4-3       4       12       1/3       7       2       9       34-4-0       12-2-0       Chambers, B. (W 2-0)       586       2:38         Apr 18, 2007       Florida       4-5       L       4       1       0/2       6       1       9       35-5-0       13-2-0       O'Dell, B. (W 3-0)       5172       2:36         *Apr 20, 2007       #2 North Carolina       W 4-2       4       11       0/2       6       1       9       35-5-0       14-2-0       Henry, B. (W 10-0)       5179       2:36         *Apr 21, 2007       #2 North Carolina       6-10       1/0       20       9       37-6-0       15-3-0       Strauss, R. (U 8-1)       2763       3:47         *Apr 22, 2007 at Miami       W 7-6       712       1/6       9 <td< td=""><td>*Apr 07, 2007 at</td><td>#21 NC State</td><td>6-8 L</td><td>6 10</td><td>1/ 8 1</td><td>14</td><td>9</td><td>30- 4- 0</td><td>9-2-0</td><td>Hyde, M. (L 8-2)</td><td>1012 245</td></td<>	*Apr 07, 2007 at	#21 NC State	6-8 L	6 10	1/ 8 1	14	9	30- 4- 0	9-2-0	Hyde, M. (L 8-2)	1012 245
<pre>*Apr 13, 2007 Virginia Tech W 14-1 14 16 1/1 3 1 9 33-4-0 11-2-0 Henry, B. (W 9-0) 4843 2:25 *Apr 14, 2007 Virginia Tech W 4-3 4 12 1/3 7 2 9 34-4-0 12-2-0 Chambers, B. (W 2-0) 5806 2:48 *Apr 15, 2007 Virginia Tech W 8-5 8 16 2/5 9 3 9 35-4-0 13-2-0 Strauss, R. (W 8-0) 4135 2:38 Apr 18, 2007 Florida 4-5 L 4 12 1/511 1 9 35-5-0 13-2-0 O'Dell, B. (L 3-1) 6574 3:21 *Apr 20, 2007 #2 North Carolina W 4-5 L 4 12 1/511 1 9 35-5-0 13-2-0 O'Dell, B. (L 3-1) 6574 3:21 *Apr 21, 2007 #2 North Carolina W 4-5 L 4 12 1/511 1 9 36-5-0 14-2-0 Henry, B. (W 10-0) 5179 2:36 *Apr 21, 2007 #2 North Carolina 6-10 L 6 10 1/10 20 2 9 37-5-0 15-2-0 Marshall, J. (W 2-0) 5036 2:48 *Apr 22, 2007 #2 North Carolina 6-10 L 6 10 1/10 20 2 9 37-6-0 15-3-0 Strauss, R. (L 8-1) 4985 3:47 *Apr 27, 2007 at Miami W 7-6 7 12 1/6 9 0 9 38-6-0 16-3-0 Henry, B. (W 11-0) 2763 2:43 *Apr 28, 2007 at Miami W 13-8 13 14 3/8 11 2 9 39-6-0 17-3-0 Chambers, B. (W 3-0) 3000 3:28 *Apr 29, 2007 at Miami W 13-8 13 14 3/8 11 2 9 39-7-0 17-4-0 Rosen, D. (L 1-1) 3000 2:51 *May 04, 2007 at Maryland W 9-3 9 14 0/3 8 1 9 40-7-0 18-4-0 Henry, B. (W 12-0) 495 2:52 *May 05, 2007 at Maryland W 20-5 20 26 1/5 7 2 9 41-7-0 19-4-0 Rosen, D. (W 2-0) 718 2:19 *May 11, 2007 #16 Clemson 6-7 L 6 12 0/7 11 1 9 43-8-0 21-6-0 Strauss, R. (L 8-2) 4526 3:01 *May 13, 2007 #16 Clemson 6-11 L 6 7 2/11 12 1 9 43-9-0 21-6-0 Strauss, R. (L 8-2) 4526 3:01 *May 13, 2007 #16 Clemson 6-11 L 6 7 2/11 12 1 9 43-9-0 21-6-0 Strauss, R. (L 8-2) 4526 3:01 *May 17, 2007 at #29 Georgia Tech W 17-2 17 15 0/2 6 3 9 44-9-0 22-6-0 Henry, B. (W 14-0) 1942 3:02 *May 18, 2007 at #29 Georgia Tech W 17-2 17 15 0/2 6 3 9 44-9-0 22-6-0 Fairel, M. (W 14-0) 1942 3:02 *May 19, 2007 at #29 Georgia Tech W 17-2 17 15 0/2 6 3 9 44-9-0 22-6-0 Fairel, M. (W 14-0) 1942 3:02 *May 19, 2007 at #29 Georgia Tech W 17-2 17 15 0/2 6 3 9 44-9-0 24-6-0 Strauss, R. (L 8-2) 4526 3:01 *May 19, 2007 at #29 Georgia Tech W 17-2 17 15 0/2 6 3 9 44-9-0 24-6-0 Strauss, R. (L 9-3) 3856 3:23 May 23, 2007 vs Wake Forest W 11-2 11 14 2/2 7 7 9</pre>	*Apr 08, 2007 at	#21 NC State	W 6-5	6 10	0/ 5 1	10	9	31- 4- 0	10- 2- 0	Whitmer, C. (W 1-0)	1076 2:50
*Apr 14, 2007       Virginia Tech       W 4-3       4 12       1/3       7       2       9       34-4-0       12-2-0       Chambers, B. (W 2-0)       5806       2:48         *Apr 15, 2007       Virginia Tech       W 8-5       8       16       2/5       9       3       9       35-4-0       13-2-0       Strauss, R. (W 8-0)       4135       2:38         Apr 18, 2007       Florida       4-5       L       4       12       1/5       1       9       35-5-0       13-2-0       O'Dell, B. (L 3-1)       6574       3:21         *Apr 20, 2007       #2 North Carolina       W 4-2       4       11       0/2       6       1       9       35-5-0       13-2-0       Marshall, J. (W 2-0)       5036       2:48         *Apr 21, 2007       #2 North Carolina       W 5-4       5       6       1/4       5       9       37-5-0       15-2-0       Marshall, J. (W 2-0)       5036       2:43         *Apr 22, 2007       # Miami       W 7-6       7       12       1/6       9       9       38-6-0       16-3-0       Henry, B. (W 11-0)       2763       2:43         *Apr 28, 2007 at Miami       1-7       L       1       8       2/7       12	Apr 10, 2007	Jacksonville	W 7-2	7 13	1/2	50	9	32- 4- 0	10- 2- 0	O'Dell, B. (W 3-0)	4188 2:43
*Apr 15, 2007       Virginia Tech       W 8-5       8 16       2/5       9       35-4-0       13-2-0       Strauss, R. (W 8-0)       4135       2:38         Apr 18, 2007       Florida       4-5       L       4 12       1/5       11       9       35-5-0       13-2-0       O'Dell, B. (L 3-1)       6574       3:21         *Apr 20, 2007       #2 North Carolina       W 4-2       4 11       0/2       6       1       9       35-5-0       14-2-0       Henry, B. (W 10-0)       5179       2:36         *Apr 21, 2007       #2 North Carolina       W 5-4       5       6       1/4       5       9       37-5-0       15-2-0       Marshall, J. (W 2-0)       5036       2:48         *Apr 22, 2007       #2 North Carolina       W 5-6       7 12       1/6       9       9       38-6-0       16-3-0       Henry, B. (W 11-0)       2763       2:43         *Apr 28, 2007 at Miami       W 13-8       13       14       3/8       11       2       9       39-6-0       17-3-0       Chambers, B. (W 3-0)       3000       3:28         *Apr 29, 2007 at Maryland       W 9-3       9       14       0/3       8       1       9       40-7-0       18-4-0       Henry, B. (W 12	*Apr 13, 2007	Virginia Tech	W 14-1	14 16	1/1	31	9	33- 4- 0	11- 2- 0	Henry, B. (W 9-0)	4843 2:25
Apr 18, 2007       Florida       4-5       L       4 12       1/5       1       1       9       35-5-0       13-2-0       0'Dell, B. (L 3-1)       6574 3:21         *Apr 20, 2007       #2 North Carolina       W       4-2       4       11       0/2       6       1       9       36-5-0       14-2-0       Henry, B. (W 10-0)       5179 2:36         *Apr 21, 2007       #2 North Carolina       W       5-4       5       6       1/4       5       2       9       37-6-0       15-2-0       Marshall, J. (W 2-0)       5036 2:48         *Apr 22, 2007       #2 North Carolina       G-10       L       6       10       1/10       20       9       37-6-0       15-3-0       Strauss, R. (L 8-1)       4985 3:47         *Apr 22, 2007       at Miami       W       7-6       7       12       1/6       9       9       38-6-0       16-3-0       Henry, B. (W 11-0)       2763 2:43         *Apr 29, 2007 at Miami       W       1-7       L       1       8       2/7       12       0       9       39-7-0       17-4-0       Rosen, D. (L 1-1)       3000       2:51         *May 04, 2007 at Maryland       W 20-5       20       2       7	*Apr 14, 2007	-	W 4-3				9			Chambers, B. (W 2-0)	5806 2:48
<pre>*Apr 20, 2007 #2 North Carolina W 4-2 4 11 0/2 6 1 9 36-5-0 14-2-0 Henry, B. (W 10-0) 5179 2:36 *Apr 21, 2007 #2 North Carolina W 5-4 5 6 1/4 5 2 9 37-5-0 15-2-0 Marshall, J. (W 2-0) 5036 2:48 *Apr 22, 2007 #2 North Carolina 6-10 L 6 10 1/10 20 2 9 37-6-0 15-3-0 Strauss, R. (L 8-1) 4985 3:47 *Apr 27, 2007 at Miami W 7-6 7 12 1/6 9 0 9 38-6-0 16-3-0 Henry, B. (W 11-0) 2763 2:43 *Apr 28, 2007 at Miami W 13-8 13 14 3/8 11 2 9 39-6-0 17-3-0 Chambers, B. (W 3-0) 3000 3:28 *Apr 29, 2007 at Miami W 13-8 13 14 3/8 11 2 9 39-6-0 17-4-0 Rosen, D. (L 1-1) 3000 2:51 *May 04, 2007 at Maryland W 9-3 9 14 0/3 8 1 9 40-7-0 18-4-0 Henry, B. (W 12-0) 495 2:52 *May 05, 2007 at Maryland W 20-5 20 26 1/5 7 2 9 41-7-0 19-4-0 Hyde, M. (W 9-2) 755 2:46 *May 06, 2007 at Maryland W 3-2 3 8 0/2 5 2 9 42-7-0 20-4-0 Rosen, D. (W 2-0) 718 2:19 *May 11, 2007 #16 Clemson 6-7 L 6 12 0/7 11 1 9 43-8-0 21-5-0 Tucker, L. (L 0-1) 4846 3:06 *May 13, 2007 #16 Clemson 6-11 L 6 7 2/11 12 1 9 43-8-0 21-5-0 Tucker, L. (L 0-1) 4846 3:06 *May 13, 2007 at #29 Georgia Tech W 17-2 17 15 0/2 6 3 9 44-9-0 22-6-0 Henry, B. (W 14-0) 1942 3:02 *May 18, 2007 at #29 Georgia Tech W 17-11 17 13 2/11 2 3 9 46-9-0 24-6-0 Strauss, R. (L 8-2) 4526 3:01 *May 23, 2007 vs Make Forest W 17-11 17 13 2/11 2 3 9 47-9-0 24-6-0 Strauss, R. (L 9-3) 13546 2:51</pre>		-									
*Apr 21, 2007       #2 North Carolina       W 5-4       5 6 1/4 5 2       9 37-5-0       15-2-0       Marshall, J. (W 2-0)       5036 2:48         *Apr 22, 2007       #2 North Carolina       6-10 L       6 10 1/10 20       2       9 37-6-0       15-3-0       Strauss, R. (L 8-1)       4985 3:47         *Apr 27, 2007 at Miami       W 7-6       7 12 1/6 9       0       9 38-6-0       16-3-0       Henry, B. (W 11-0)       2763 2:43         *Apr 28, 2007 at Miami       W 13-8       13 14 3/8 11       2       9 39-6-0       17-3-0       Chambers, B. (W 3-0)       3000 3:28         *Apr 29, 2007 at Miami       1-7 L       1 8 2/7 712       0       9 39-7-0       17-4-0       Rosen, D. (L 1-1)       3000 2:51         *May 05, 2007 at Maryland       W 2-5       20 26 1/5 7       2       9 41-7-0       18-4-0       Henry, B. (W 12-0)       495 2:52         *May 06, 2007 at Maryland       W 3-2       3 8 0/2 5       2       9 42-7-0       20-4-0       Rosen, D. (W 2-0)       718 2:19         *May 11, 2007       #16 Clemson       6-7 L       6 12 0/7 11 1       9 43-7-0       21-4-0       Henry, B. (W 13-0)       5324 2:27         *May 13, 2007       #16 Clemson       6-7 L       6 12 0/7 11 1       9 43-9-0       21-6-0       Strau											
*Apr 22, 2007       #2 North Carolina       6-10 L       6 10       1/10 20       2       9       37-6-0       15-3-0       Strauss, R. (L 8-1)       4985 3:47         *Apr 27, 2007 at Miami       W 7-6       7 12       1/69       0       9       38-6-0       16-3-0       Henry, B. (W 11-0)       2763 2:43         *Apr 28, 2007 at Miami       W 13-8       13       14       3/8       11       2       9       39-6-0       17-3-0       Chambers, B. (W 3-0)       3000 3:28         *Apr 29, 2007 at Miami       1-7 L       1       8       2/7       12       0       9       39-7-0       17-4-0       Rosen, D. (L 1-1)       3000 2:51         *May 04, 2007 at Maryland       W 9-3       9       14       0/3       8       1       9       40-7-0       18-4-0       Henry, B. (W 12-0)       495 2:52         *May 05, 2007 at Maryland       W 3-2       3       8       0/2       5       2       9       41-7-0       19-4-0       Hyde, M. (W 9-2)       755 2:46         *May 11, 2007       #16 Clemson       W 11-1       11       15       0/1       10       1       9       43-7-0       21-4-0       Henry, B. (W 13-0)       5324 2:27         *May 12, 2007											
*Apr 27, 2007 at Miami       W 7-6       7 12       1/6       9       38-6-0       16-3-0       Henry, B. (W 11-0)       2763 2:43         *Apr 28, 2007 at Miami       W 13-8       13       14       3/8       11       2       9       39-6-0       17-3-0       Chambers, B. (W 3-0)       3000 3:28         *Apr 29, 2007 at Miami       1-7       L       1       8       2/7       12       0       9       39-6-0       17-4-0       Rosen, D. (L 1-1)       3000 2:51         *May 04, 2007 at Maryland       W 9-3       9       14       0/3       8       1       9       40-7-0       18-4-0       Henry, B. (W 12-0)       495 2:52         *May 05, 2007 at Maryland       W 3-2       3       8       0/2       5       2       9       41-7-0       19-4-0       Hyde, M. (W 9-2)       755 2:46         *May 06, 2007 at Maryland       W 3-2       3       8       0/2       5       2       9       42-7-0       20-4-0       Rosen, D. (W 2-0)       718 2:19         *May 11, 2007       #16 Clemson       6-71       6       12       0/7       11       19       43-7-0       21-4-0       Henry, B. (W 13-0)       5324 2:27         *May 12, 2007       #16 Clemson											
*Apr 28, 2007 at Miami       W 13-8       13 14       3/ 8 11       2       9       39- 6-0       17- 3-0       Chambers, B. (W 3-0)       3000 3:28         *Apr 29, 2007 at Miami       1-7       1       8       2/ 7       12       0       9       39- 7-0       17- 4-0       Rosen, D. (L 1-1)       3000 2:51         *May 04, 2007 at Maryland       W 9-3       9       14       0/ 3       8       1       9       40- 7-0       18- 4-0       Henry, B. (W 12-0)       495 2:52         *May 05, 2007 at Maryland       W 20-5       20       26       1/ 5       7       2       9       41- 7-0       19- 4-0       Hyde, M. (W 9-2)       755 2:46         *May 06, 2007 at Maryland       W 3-2       3       8       0/ 2       5       2       9       42- 7-0       20- 4-0       Rosen, D. (W 2-0)       718 2:19         *May 11, 2007       #16 Clemson       W 11-1       11 15       0/ 1 10       1       9       43- 7-0       21- 4-0       Henry, B. (W 13-0)       5324 2:27         *May 12, 2007       #16 Clemson       6-11 L       6       7       2/11 12       1       9       43- 9-0       21- 6-0       Strauss, R. (L 8-2)       456 3:01         *May 13, 2007											
*Apr 29, 2007 at Miami       1-7 L       1 8       2/7 12       0       9       39-7-0       17-4-0       Rosen, D. (L 1-1)       3000 2:51         *May 04, 2007 at Maryland       W 9-3       9 14       0/3 8       1       9       40-7-0       18-4-0       Henry, B. (W 12-0)       495 2:52         *May 05, 2007 at Maryland       W 20-5       20 26       1/5 7       2       9       41-7-0       19-4-0       Hyde, M. (W 9-2)       755 2:46         *May 06, 2007 at Maryland       W 3-2       3 8       0/2 5       2       9       42-7-0       20-4-0       Rosen, D. (W 2-0)       718 2:19         *May 11, 2007       #16 Clemson       W 11-1       11 15       0/1 10       1       9       43-7-0       21-4-0       Henry, B. (W 13-0)       5324 2:27         *May 12, 2007       #16 Clemson       6-7 L       6 12       0/7 11       1       9       43-8-0       21-5-0       Tucker, L. (L 0-1)       4846 3:06         *May 13, 2007       #16 Clemson       6-71 L       6 7       2/11 12       1       9       43-9-0       21-6-0       Strauss, R. (W 4-0)       1942 3:02         *May 13, 2007 at #29 Georgia Tech       W 17-2       17 15       0/2 6       3       9       45-9-0										••••••	
*May 04, 2007 at Maryland       W 9-3       9 14       0/3       8       1       9       40-7-0       18-4-0       Henry, B. (W 12-0)       495       2:52         *May 05, 2007 at Maryland       W 20-5       20       26       1/5       7       2       9       41-7-0       19-4-0       Hyde, M. (W 9-2)       755       2:46         *May 06, 2007 at Maryland       W 3-2       3       8       0/2       5       2       9       42-7-0       20-4-0       Rosen, D. (W 2-0)       718       2:19         *May 11, 2007       #16 Clemson       W 11-1       11       15       0/1       10       1       9       43-7-0       21-4-0       Henry, B. (W 13-0)       5324       2:27         *May 13, 2007       #16 Clemson       6-7       L       6       12       0/7       11       1       9       43-8-0       21-5-0       Tucker, L. (L 0-1)       4846       3:06         *May 13, 2007       #16 Clemson       6-11       6       7       2/1       12       9       43-9-0       21-6-0       Strauss, R. (L 8-2)       456       3:01         *May 14, 2007 at #29 Georgia Tech       W 17-2       17       15       0/2       6       9       45-9-											
*May 05, 2007 at Maryland       W 20-5       20 26 1/5 7 2       9       41-7-0       19-4-0       Hyde, M. (W 9-2)       755 2:46         *May 06, 2007 at Maryland       W 3-2       3       8       0/2 5       2       9       42-7-0       20-4-0       Rosen, D. (W 2-0)       718 2:19         *May 11, 2007       #16 Clemson       W 11-1       11 15       0/1 10       1       9       43-7-0       21-4-0       Henry, B. (W 13-0)       5324 2:27         *May 12, 2007       #16 Clemson       6-7 L       6 12       0/7 11       1       9       43-8-0       21-5-0       Tucker, L. (L 0-1)       4846 3:06         *May 13, 2007       #16 Clemson       6-11 L       6       7 2/11 12       1       9       43-9-0       21-6-0       Strauss, R. (L 8-2)       4526 3:01         *May 17, 2007 at #29 Georgia Tech       W 17-2       17 15 0/2 6       3       9       44-9-0       22-6-0       Henry, B. (W 14-0)       1942 3:02         *May 18, 2007 at #29 Georgia Tech       W 10-2       10 13       1/2 8       4       9       45-9-0       23-6-0       Fairel, M. (W 1-0)       3075 3:01         *May 23, 2007 vs Wake Forest       W 11-2       11 14       2/2 7       3       9       47-9-0							-				
*May 06, 2007 at Maryland       W 3-2       3 8       0/2       5 2       9       42-7-0       20-4-0       Rosen, D. (W 2-0)       718 2:19         *May 11, 2007       #16 Clemson       W 11-1       11 15       0/1 10       1       9       43-7-0       21-4-0       Henry, B. (W 13-0)       5324 2:27         *May 12, 2007       #16 Clemson       6-7 L       6 12       0/7 11       1       9       43-8-0       21-5-0       Tucker, L. (L 0-1)       4846 3:06         *May 13, 2007       #16 Clemson       6-11 L       6 7       2/11 12       1       9       43-9-0       21-6-0       Strauss, R. (L 8-2)       4526 3:01         *May 17, 2007 at #29 Georgia Tech       W 17-2       17 15       0/2 6       3       9       44-9-0       22-6-0       Henry, B. (W 14-0)       1942 3:02         *May 18, 2007 at #29 Georgia Tech       W 10-2       10 13       1/2 8       4       9       45-9-0       23-6-0       Fairel, M. (W 1-0)       3075 3:01         *May 23, 2007 vs Wake Forest       W 10-2       10 13       1/2 8       4       9       45-9-0       24-6-0       Strauss, R. (L 9-3)       3856 3:23         May 23, 2007 vs Wake Forest       W 11-2       11 14       2/2 7       3       9 </td <td></td> <td>-</td> <td></td> <td></td> <td></td> <td></td> <td>9</td> <td></td> <td></td> <td></td> <td></td>		-					9				
*May 11, 2007       #16 Clemson       W 11-1       11 15       0/1 10       1       9       43-7-0       21-4-0       Henry, B. (W 13-0)       5324 2:27         *May 12, 2007       #16 Clemson       6-7 L       6 12       0/7 11       1       9       43-8-0       21-5-0       Tucker, L. (L 0-1)       4846 3:06         *May 13, 2007       #16 Clemson       6-11 L       6       7       2/11 12       1       9       43-9-0       21-6-0       Strauss, R. (L 8-2)       4526 3:01         *May 17, 2007 at #29 Georgia Tech       W 17-2       17 15       0/2 6       3       9       44-9-0       22-6-0       Henry, B. (W 14-0)       1942 3:02         *May 18, 2007 at #29 Georgia Tech       W 10-2       10 13       1/2 8       4       9       45-9-0       23-6-0       Fairel, M. (W 1-0)       3075 3:01         *May 19, 2007 at #29 Georgia Tech       W 17-11       17 13       2/11 12       3       9       46-9-0       24-6-0       Strauss, R. (W 9-2)       3856 3:23         May 23, 2007 vs Wake Forest       W 11-2       11 14       2/2 7       3       9       47-9-0       24-6-0       Hyde, M. (W 10-2)       10606 2:49         May 25, 2007 vs Miami       3-9 L       3       8       1/9 1		-									
*May 12, 2007       #16 Clemson       6-7 L       6 12       0/7 11       1       9       43-8-0       21-5-0       Tucker, L. (L 0-1)       4846 3:06         *May 13, 2007       #16 Clemson       6-11 L       6       7       2/11 12       1       9       43-9-0       21-6-0       Strauss, R. (L 8-2)       4526 3:01         *May 17, 2007 at #29 Georgia Tech       W 17-2       17 15       0/2 6       3       9       44-9-0       22-6-0       Henry, B. (W 14-0)       1942 3:02         *May 18, 2007 at #29 Georgia Tech       W 10-2       10 13       1/2 8       4       9       45-9-0       23-6-0       Fairel, M. (W 1-0)       3075 3:01         *May 19, 2007 at #29 Georgia Tech       W 17-11       17 13       2/11 12       3       9       46-9-0       24-6-0       Strauss, R. (W 9-2)       3856 3:23         May 23, 2007 vs Wake Forest       W 11-2       11 14       2/2 2       7       3       9       47-9-0       24-6-0       Hyde, M. (W 10-2)       10606 2:49         May 25, 2007 vs Miami       3-9 L       3       8       1/9 11       1       9       47-10-0       24-6-0       Strauss, R. (L 9-3)       13546 2:51		-					9				
*May 13, 2007       #16 Clemson       6-11 L       6       7       2/11 12       1       9       43-9-0       21-6-0       Strauss, R. (L 8-2)       4526 3:01         *May 17, 2007 at #29 Georgia Tech       W 17-2       17 15       0/2       6       3       9       44-9-0       22-6-0       Henry, B. (W 14-0)       1942 3:02         *May 18, 2007 at #29 Georgia Tech       W 10-2       10 13       1/2       8       4       9       45-9-0       23-6-0       Fairel, M. (W 1-0)       3075 3:01         *May 19, 2007 at #29 Georgia Tech       W 17-11       17 13       2/11 12       3       9       46-9-0       24-6-0       Strauss, R. (W 9-2)       3856 3:23         May 23, 2007 vs Wake Forest       W 11-2       11 14       2/2       7       3       9       47-9-0       24-6-0       Hyde, M. (W 10-2)       10606 2:49         May 25, 2007 vs Miami       3-9       L       3       8       1/9       11       9       47-10-0       24-6-0       Strauss, R. (L 9-3)       13546 2:51											
*May 18, 2007 at #29 Georgia Tech       W 10-2       10 13 1/2 8 4 9 45-9-0       23-6-0       Fairel, M. (W 1-0)       3075 3:01         *May 19, 2007 at #29 Georgia Tech       W 17-11       17 13 2/11 12 3 9 46-9-0       24-6-0       Strauss, R. (W 9-2)       3856 3:23         May 23, 2007 vs Wake Forest       W 11-2       11 14 2/2 7 3 9 47-9-0       24-6-0       Hyde, M. (W 10-2)       10606 2:49         May 25, 2007 vs Miami       3-9 L       3 8 1/9 11 1       9 47-10-0       24-6-0       Strauss, R. (L 9-3)       13546 2:51	*May 13, 2007	#16 Clemson					9	43- 9- 0	21- 6- 0	Strauss, R. (L 8-2)	
*May 19, 2007 at #29 Georgia Tech       W 17-11       17 13 2/11 12 3       9       46-9-0       24-6-0       Strauss, R. (W 9-2)       3856 3:23         May 23, 2007 vs Wake Forest       W 11-2       11 14 2/2 7 3       9       47-9-0       24-6-0       Hyde, M. (W 10-2)       10606 2:49         May 25, 2007 vs Miami       3-9 L       3       8       1/911 1       9       47-10-0       24-6-0       Strauss, R. (L 9-3)       13546 2:51	*May 17, 2007 at	#29 Georgia Tech	W 17-2	17 15	0/2	53	9		22- 6- 0		1942 3:02
May 23, 2007 vs Wake Forest         W 11-2         11 14         2/2         7         3         9         47-9-0         24-6-0         Hyde, M. (W 10-2)         10606         2:49           May 25, 2007 vs Miami         3-9         L         3         8         1/9         9         47-10-0         24-6-0         Strauss, R. (L 9-3)         13546         2:51		-	W 10-2				9	45- 9- 0	23- 6- 0	Fairel, M. (W 1-0)	3075 3:01
May 25, 2007 vs Miami 3-9 L 3 8 1/911 1 9 47-10-0 24-6-0 Strauss, R. (L 9-3) 13546 2:51											
										• • • •	
May 26, 200/ vs #15 Clemson 1-5 L I 6 1/ 5 10 1 9 47-11- 0 24- 6- 0 Henry, B. (L 14-1) 0 2:17											
	may 20, 200/ VS	#15 Clemson	т-р Г	тр	1/51	ιT	У	4/-11- 0	<b>∠</b> 4- 6- 0	пенту, в. (L 14-1)	0 2:17

() extra inning game

#### 2007 Florida State Baseball Team Game-by-Game for Florida State (as of May 28, 2007) Batting (All games)

							-													
Date Opponent	AB	R	н	RBI	2B	3B	HR	BB	IBB	SB	CS	HBP	SAC	SF	GDP	K	PO	A	E	Avg
Feb 02, 2007 Tennessee	36	9	14	9	5	1	1	1	0	0	0	1	1	0	0	4	27	7	0	.389
Feb 03, 2007 Tennessee	31	4	7	4	2	0	0	3	0	2	1	0	1	1	0	7	27	10	0	.313
Feb 04, 2007 Tennessee	44	19	22	18	4	0	0	4	0	1	0	3	0	1	3	3	27	12	0	.387
Feb 09, 2007 UNC Asheville	39	17	18	15	5	0	0	11	0	0	1	1	0	0	1	8	27	10	0	.407
Feb 10, 2007 UNC Asheville	35	12	14	11	1	0	0	5	0	1	0	2	1	2	2	6	27	12	4	.405
Feb 11, 2007 UNC Asheville	42	15	17	12	4	0	0	6	0	2	0	0	0	1	0	6	27	13	1	.405
Feb 16, 2007 Hofstra	40	10	19	8	6	0	0	2	0	0	1	0	0	0	1	2	27	12	2	.416
Feb 17, 2007 Hofstra	40	16	19	15	6	2	1	7	0	2	0	1	0	3	0	5	27	7	1	.423
Feb 18, 2007 Hofstra	38	11	15	10	2	0	1	7	0	0	0	0	0	1	0	7	27	17	3	.420
Feb 20, 2007 at Florida	47	14	20	12	1	1	2	1	0	2	0	3	0	0	1	6	27	11	0	.421
Feb 23, 2007 Appalachian State	38	6	12	4	1	1	0	4	0	4	0	0	0	0	0	4	27	12	0	.412
Feb 24, 2007 Appalachian State	32	10	11	7	6	0	0	7	0	1	1	1	0	0	2	4	27	9	2	.407
Feb 25, 2007 Appalachian State	37	12	14	9	3	0	1	6	0	2	0	0	0	1	1	4	27	13	3	.405
Feb 27, 2007 North Florida	36	16	14	15	4	1	2	12	0	0	0	2	0	2	1	4	27	8	1	.404
Mar 02, 2007 Siena	39	14	18	14	5	2	0	9	0	0	0	2	0	1	2	3	27	13	3	.408
Mar 03, 2007 Siena	35	8	14	7	2	1	0	6	0	3	2	1	0	0	0	4	27	15	3	.407
Mar 04, 2007 Siena	42	22	22	21	6	0	0	8	0	2	0	3	1	1	0	1	27	11	0	.415
Mar 09, 2007 Indiana	31	6	10	6	0	0	1	4	1	1	1	0	0	1	1	2	27	13	1	.411
Mar 10, 2007 Indiana	31	8	8	5	3	0	0	8	0	2	1	2	0	0	1	6	27	8	2	.404
Mar 11, 2007 Indiana	32	9	11	9	4	0	0	2	0	0	1	0	3	1	0	1	27	13	0	.401
Mar 16, 2007 *Wake Forest	41	7	12	7	1	0	0	7	0	0	0	0	1	0	0	9	33	10	1	.396
Mar 17, 2007 *Wake Forest	30	4	6	1	1	1	0	2	0	3	0	1	1	0	0	11	27	7	0	.388
Mar 18, 2007 *Wake Forest	33	11	14	9	3	0	1	2	0	0	1	2	1	1	2	7	27	8	1	.390
Mar 21, 2007 at Jacksonville	31	3	7	3	0	0	0	7	0	0	0	2	2	0	1	5	24	13	2	.384
Mar 23, 2007 *Boston College	36	5	13	4	3	0	0	2	0	2	0	0	1	0	1	8	27	4	1	.383
Mar 24, 2007 *Boston College	33	10	12	9	4	0	0	3	0	0	1	3	0	0	2	5	27	11	0	.383
Mar 25, 2007 *Boston College	38	7	12	6	3	1	2	3	0	0	0	2	0	0	0	3	27	10	0	.380
Mar 27, 2007 North Florida	32	6	9	6	1	0	0	6	0	3	0	0	0	1	1	2	27	9	0	.377
Mar 30, 2007 at *Duke	43	15	18	12	3	1	3	6	0	1	0	4	0	1	2	6	27	10	0	.379
Mar 31, 2007 at *Duke	33	5	7	5	3	0	3	3	0	1	0	0	0	1	2	5	24	11	0	.374
Apr 01, 2007 at *Duke	41	8	14	8	1	0	3	2	0	3	1	1	0	0	1	4	27	12	0	.372
Apr 03, 2007 vs Florida	38	7	13	7	2	0	1	7	0	0	0	1	0	1	2	5	24	10	2	.371
Apr 06, 2007 at *NC State	40	10	16	10	3	1	1	4	1	0	0	0	1	1	1	9	27	11	0	.372
Apr 07, 2007 at *NC State	37	6	10	4	4	1	0	3	0	3	0	0	0	2	2	5	24	10	1	.369
Apr 08, 2007 at *NC State	35	6	10	6	3	0	1	5	0	1	0	1	1	0	1	2	27	17	0	.367
Apr 10, 2007 Jacksonville	34	7	13	5	2	0	2	3	1	3	0	2	0	1	2	5	27	11	1	.367
Apr 13, 2007 *Virginia Tech	39	14	16	14	3	0	1	5	0	1	0	1	1	0	1	4	27	9	1	.369
Apr 14, 2007 *Virginia Tech	34	4	12	4	1	0	0	3	0	3	1	0	0	1	1	0	27	11	1	.368
Apr 15, 2007 *Virginia Tech	38	8	16	6	3	0	0	6	0	0	0	2	0	0	1	2	27	10	2	.370
Apr 18, 2007 Florida	37	4	12	2	1	0	1	5	0	3	0	1	1	0	1	5	27	6	1	.369
Apr 20, 2007 *North Carolina	30	4	11	4	3	0	0	3	0	1	0	0	4	0	0	8	27	8	0	.368
Apr 21, 2007 *North Carolina	26	5	6	5	2	0	2	3	0	0	0	1	2	1	2	6	27	6	1	.366
Apr 22, 2007 *North Carolina	37	6	10	5	2	1	0	7	0	0	0	2	1	0	1	8	27	7	1	.364
Apr 27, 2007 at *Miami	37	7	12	6	3	1	3	3	0	0	0	1	1	0	0	6	27	4	1	.363
Apr 28, 2007 at *Miami	42	13	14	12	2	1	2	8	0	2	1	2	0	0	0	10	27	12	3	.362
Apr 29, 2007 at *Miami	34	1	8	1	2	0	0	2	0	0	1	2	0	0	0	6	24	10	2	.360
May 04, 2007 at *Maryland	39	9	14	9	0	0	6	4	0	1	0	1	0	0	3	6	27	6	0	.360
May 05, 2007 at *Maryland	52	20	26	19	8	0	1	7	0	3	0	0	1	0	2	1	27	11	1	.364
May 06, 2007 at *Maryland	31	3	8	1	1	0	0	2	0	1	2	2	2	0	1	6	27	8	0	.362
May 11, 2007 *Clemson	36	11	15	10	4	1	0	5	0	2	0	1	1	1	1	6	27	8	0	.363
May 12, 2007 *Clemson	35	6	12	5	1	1	1	4	0	0	1	1	1	0	2	9	27	14	0	.363
May 13, 2007 *Clemson	32	6	7	4	2	0	1	9	0	0	0	0	0	0	3	6	27	16	2	.360
May 17, 2007 at *Georgia Tech	41	17	15	16	4	0	1	10	1	2	0	2	1	2	0	5	27	7	0	.360
May 18, 2007 at *Georgia Tech	40	10	13	9	5	0	1	7	0	2	0	0	1	0	1	7	27	14	1	.360
May 19, 2007 at *Georgia Tech	36	17	13	16	2	0	0	13	1	2	0	3	0	2	2	6	27	5	2	.360
May 23, 2007 vs Wake Forest	36	11	14	9	3	1	0	7	0	0	1	1	0	1	2	4	27	12	2	.360
May 25, 2007 vs Miami	34	3	8	3	2	1	1	1	0	2	1	0	Ő	0	0	6	24	12	1	.358
May 26, 2007 vs Clemson	33	1	6	1	2	0	0	0	0	2	0	0	Ő	0	1	7	24		1	.355
			-			-	-	-	-			-	-	-				-		
Totals	2119	535	753	474	163	21	47	292	5	72	20	64	32	33	61	302	1551	595	58	.355

#### 2007 Florida State Baseball Team Game-by-Game for Florida State (as of May 28, 2007) Pitching (All games)

Date Opponent	IP	н	R	ER	BB	SO	2B	3B	HR	WP	BK	HBP	DP	IBB	Score	W-L	sv	ERA
Feb 02, 2007 Tennessee	9.0	7	2	2	2	13	2	0	0	0	0	1	0	0	9-2	1-0	0	2.00
Feb 03, 2007 Tennessee	9.0	2	0	0	5	12	0	0	0	1	0	0	1	0	4-0	2-0	0	1.00
Feb 04, 2007 Tennessee	9.0	11	7	7	4	6	2	1	1	2	0	2	3	0	19-7	3-0	0	3.00
Feb 09, 2007 UNC Asheville	9.0	12	8	7	4	14	2	0	1	0	0	1	0	0	17-8	4-0	0	4.00
Feb 10, 2007 UNC Asheville	9.0	6	6	3	5	5	2	0	0	1	0	2	0	0	12-6	5-0	0	3.80
Feb 11, 2007 UNC Asheville	9.0	7	1	1	4	7	0	0	0	0	0	0	1	0	15-1	6-0	0	3.33
Feb 16, 2007 Hofstra	9.0	8	1	1	2	5	1	0	0	1	0	1	2	0	10-1	7-0	0	3.00
Feb 17, 2007 Hofstra	9.0	3	1	1	4	9	1	0	0	0	0	1	0	0	16-1	8-0	0	2.75
Feb 18, 2007 Hofstra	9.0	7	3	1	2	7	2	0	0	0	0	0	2	0	11-3	9-0	0	2.56
Feb 20, 2007 at Florida	9.0 9.0	9 12	6 3	6 3	4 3	6 6	3 2	0 0	2 0	1 0	0	3 2	1 1	0	14-6 6-3	10-0	0 1	2.90 2.91
Feb 23, 2007 Appalachian State Feb 24, 2007 Appalachian State	9.0	6	2	2	0	8	1	0	0	0	0	1	1	0	10-2	11-0 12-0	1	2.91
Feb 25, 2007 Appalachian State	9.0	7	8	8	8	9	1	0	0	1	0	4	2	ő	12-8	13-0	2	3.23
Feb 27, 2007 North Florida	9.0	6	3	3	1	10	5	õ	0	0	Ő	1	õ	õ	16-3	14-0	2	3.21
Mar 02, 2007 Siena	9.0	6	4	1	2	10	1	Ō	Ō	0 0	Ő	1	Ő	Ō	14-4	15-0	3	3.07
Mar 03, 2007 Siena	9.0	9	3	0	3	5	2	0	0	0	0	3	2	0	8-3	16-0	3	2.88
Mar 04, 2007 Siena	9.0	7	3	3	2	8	3	0	0	2	0	1	1	0	22-3	17-0	3	2.88
Mar 09, 2007 Indiana	9.0	7	0	0	0	8	1	0	0	0	0	0	1	0	6-0	18-0	3	2.72
Mar 10, 2007 Indiana	9.0	6	2	2	3	13	1	0	0	1	0	1	0	0	8-2	19-0	3	2.68
Mar 11, 2007 Indiana	9.0	3	0	0	0	8	1	0	0	0	0	1	0	0	9-0	20-0	3	2.55
Mar 16, 2007 *Wake Forest	11.0	8	6	6	7	11	3	0	1	0	0	3	1	0	7-6	21-0	3	2.69
Mar 17, 2007 *Wake Forest	9.0	9	3	3	5	11	2	0	0	0	0	2	2	0	4-3	22-0	4	2.70
Mar 18, 2007 *Wake Forest	9.0	5	1	1	4	8	0	0	0	0	0	0	0	0	11-1	23-0	4	2.63
Mar 21, 2007 at Jacksonville	8.0	5	5	1	3	5	1	0	0	0	0	0	1	0	3-5	23-1	4	2.57
Mar 23, 2007 *Boston College	9.0	5	1	1	2	12	2	0	0	0	0	0	0	0	5-1	24-1	4	2.51
Mar 24, 2007 *Boston College	9.0	9	3	3	1	6	0	0	0	2	0	0	2	0	10-3	25-1	4	2.53
Mar 25, 2007 *Boston College Mar 27, 2007 North Florida	9.0	2 3	0 0	0 0	3 2	7 8	0	0 0	0 0	0 0	0	0 2	0 0	0	7-0 6-0	26-1 27-1	4 4	2.43 2.35
Mar 27, 2007 North Florida Mar 30, 2007 at *Duke	9.0 9.0	3 9	3	3	2	。 10	1	1	1	0	0	1	1	0	15-3	27-1	4	2.35
Mar 31, 2007 at *Duke	9.0 8.0	10	8	8	2	4	3	2	0	0	0	2	0	0	5-8	28-2	4	2.57
Apr 01, 2007 at *Duke	9.0	11	5	5	2	3	4	0	Ő	Ő	0	0	2	ő	8-5	29-2	5	2.65
Apr 03, 2007 vs Florida	8.0	13	16	15	11	7	2	õ	4	1	Ő	1	0	1	7-16	29-3	5	3.04
Apr 06, 2007 at *NC State	9.0	9	4	4	2	10	4	0	0	0	0	1	1	0	10-4	30-3	5	3.07
Apr 07, 2007 at *NC State	8.0	11	8	3	5	5	3	0	1	1	0	0	1	0	6-8	30-4	5	3.08
Apr 08, 2007 at *NC State	9.0	11	5	5	6	7	2	0	2	0	0	0	3	0	6-5	31-4	6	3.13
Apr 10, 2007 Jacksonville	9.0	6	2	1	3	6	2	0	0	1	0	0	1	0	7-2	32-4	6	3.07
Apr 13, 2007 *Virginia Tech	9.0	3	1	1	4	11	0	0	0	0	0	1	0	0	14-1	33-4	6	3.02
Apr 14, 2007 *Virginia Tech	9.0	7	3	2	2	6	1	0	0	0	0	2	1	1	4-3	34-4	7	2.99
Apr 15, 2007 *Virginia Tech	9.0	9	5	4	4	4	5	0	0	0	0	0	1	0	8-5	35-4	7	3.02
Apr 18, 2007 Florida	9.0	11	5	5	6	9	2	0	1	1	0	0	0	2	4-5	35-5	7	3.07
Apr 20, 2007 *North Carolina	9.0	6	2	2	2	8	0	0	1	1	0	0	0	0	4-2	36-5	8	3.04
Apr 21, 2007 *North Carolina	9.0	5	4	4	4	9	2	0	0	0	1	0	0	0	5-4	37-5	9	3.06
Apr 22, 2007 *North Carolina	9.0	20	10	10	4	5 8	3	0	0	2	0	1 1	0	1	6-10	37-6	9	3.23
Apr 27, 2007 at *Miami Apr 28, 2007 at *Miami	9.0 9.0	9 11	6 8	4 5	1 5	° 2	0 5	0 0	3 2	0 1	0	1	1 1	0 1	7-6 13-8	38-6 39-6	10 11	3.24 3.28
Apr 29, 2007 at *Miami	9.0 8.0	12	7	6	4	5	0	1	0	0	0	1	3	0	1-7	39-7	11	3.35
May 04, 2007 at *Maryland	9.0	8	3	3	4	10	1	0	1	1	0	1	2	0	9-3	40-7	11	3.35
May 05, 2007 at *Maryland	9.0	7	5	3	1	6	1	Ő	1	0	Ő	0	1	õ	20-5	41-7		3.34
May 06, 2007 at *Maryland	9.0	5	2	2	0	13	0	Ő	0	Ő	Ő	0	0	õ	3-2	42-7		3.31
May 11, 2007 *Clemson	9.0	10	1	1	Ő	9	1	Ő	1	Ő	Ő	0	Ő	õ	11-1	43-7		3.26
May 12, 2007 *Clemson	9.0	11	7	7	9	10	4	0	1	0	0	1	2	1	6-7	43-8		3.34
May 13, 2007 *Clemson	9.0	12	11	10	4	7	5	0	3	0	1	0	1	0	6-11		12	3.46
May 17, 2007 at *Georgia Tech	9.0	6	2	2	4	7	0	0	1	1	0	2	1	0	17-2	44-9	13	3.44
May 18, 2007 at *Georgia Tech	9.0	8	2	1	4	7	0	0	0	1	1	2	0	0	10-2	45-9	13	3.39
May 19, 2007 at *Georgia Tech	9.0	12	11	8	8	12	2	0	0	3	0	2	1	0	17-11	46-9		3.48
May 23, 2007 vs Wake Forest	9.0	7	2	2	5	6	1	0	0	0	0	1	1	0	11-2	47-9		3.45
May 25, 2007 vs Miami	8.0	11	9	9	5	4	1	1	1	0	0	1	1	1	3-9	47-10		3.55
May 26, 2007 vs Clemson	8.0	10	5	3	4	8	3	1	0	0	1	0	0	0	1-5	47-11	13	3.55
Totals	517.0	467	244	204	203	455	99	7	29	26	4	55	50	8	535-244	47-11	13	3.55

\* = ACC game

#### 2006 Florida State Baseball Overall Statistics for Florida State (as of May 30, 2007) (2006 NCAA Tournament Sorted by Batting avg)

Record: 2-2 Home: 0-0 Away: 1-2 Neutral: 1-0 ACC: 0-0

Player	AVG	GP-GS	AB	R	н	2В	3B	HR	RBI	TB	SLG%	BB	HBP	SO	GDP	OB%	SF	SH	SB-ATT	PO	A	E FI	LD%
2 Shane Robinson	.583	4-4	12	5	7	0	0	2	3	13	1.083	5	0	0	0	.706	0	0	1-2	16	0	0 1.0	000
18 Mark Gildea	.500	3-0	2	0	1	0	0	0	1	1	.500	1	0	0	0	.667	0	0	0-0	2	0	0 1.0	000
13 Charles Cleveland	.500	1-0	2	0	1	0	0	0	0	1	.500	0	0	1	0	.500	0	0	0-0	0	0	0.0	000
45 Josh Spivey	.500	2-0	2	1	1	0	0	1	1	4	2.000	0	0	0	0	.500	0	0	0-0	0	0	0.0	000
8 Buster Posey	.353	4-4	17	5	6	1	0	0	0	7	.412	2	0	3	2	.421	0	0	0-0	8	22	1.9	968
14 Ryan Strauss	.333	4-4	15	2	5	2	0	0	5	7	.467	2	0	3	0	.412	0	0	0-0	5	0	0 1.0	000
6 Tommy Oravetz	.333	3-0	3	0	1	0	0	0	0	1	.333	0	0	0	0	.333	0	0	0-0	1	2	0 1.0	000
23 Tony Thomas Jr	.313	4-4	16	3	5	1	0	1	5	9	.563	0	0	4	0	.294	1	0	0-0	9	6	0 1.0	000
46 Jack Rye	.267	4-4	15	2	4	0	0	0	1	4	.267	2	0	1	0	.353	0	0	0-0	2	0	0 1.0	000
20 Travis Anderson	.250	4-4	16	4	4	1	0	1	7	8	.500	1	1	4	0	.333	0	0	0-0	0	0	0.0	000
24 Dennis Guinn	.250	4-4	12	3	3	0	0	0	3	3	.250	4	0	2	0	.438	0	0	0-0	27	3	2.9	938
5 Danny Diaz	.182	4-4	11	1	2	0	0	1	1	5	.455	1	0	5	0	.250	0	1	0-0	24	2	1.9	963
3 Ryne Malone	.067	4-4	15	1	1	0	0	0	0	1	.067	1	1	1	0	.176	0	1	0-0	6	4	2.8	833
15 Kyle Maxie	.000	1-0	2	0	0	0	0	0	0	0	.000	0	0	1	0	.000	0	0	0-0	3	0	0 1.0	000
Totals	.293	4-4	140	27	41	5	0	6	27	64	.457	19	2	25	2	.383	1	2	1-2	105	42	6.9	961
Opponents	.206	4-4	131	14	27	2	0	3	14	38	.290	18	4	27	4	.318	1	0	2-3	105	36	4.9	972

LOB - Team (32), Opp (35). DPs turned - Team (5), Opp (3). IBB - Team (0), Opp (2). Picked off - Rye, J. 1.

#### (2006 NCAA Tournament Sorted by Earned run avg)

Player	ERA	W-L	APP	GS	CG	SHO/CBO	SV	IP	Н	R	ER	BB	SO	2B	3B	HR	AB	B/Avg	WP	HBP	BK	SFA	SHA
31 Luke Tucker	0.00	0-0	2	0	0	0/0	1	5.1	2	1	0	4	2	0	0	0	17	.118	1	1	2	0	0
25 Michael Hyde	0.00	1-0	1	1	0	0/1	0	5.0	2	0	0	1	5	0	0	0	17	.118	0	1	0	0	0
1 Travis Burge	0.00	0-0	1	0	0	0/1	1	4.0	1	0	0	1	3	0	0	0	12	.083	0	0	0	0	0
26 Jimmy Marshall	0.00	0-0	1	0	0	0/0	0	2.0	3	1	0	1	0	0	0	0	8	.375	1	0	0	1	0
30 Brian Chambers	0.00	0-0	1	0	0	0/0	0	1.1	0	0	0	1	0	0	0	0	4	.000	0	0	0	0	0
35 Brent Marsh	0.00	0-0	2	0	0	0/0	0	0.2	0	0	0	2	1	0	0	0	2	.000	0	0	0	0	0
32 Matt DiBlasi	0.00	0-0	2	0	0	0/0	0	0.0	0	0	0	2	0	0	0	0	0		0	0	0	0	0
21 Mark Sauls	4.15	0-1	1	1	0	0/0	0	4.1	5	2	2	2	4	0	0	1	18	.278	0	0	0	0	0
10 Tyler Chambliss	5.06	1-0	1	1	0	0/0	0	5.1	4	4	3	2	10	1	0	1	22	.182	0	1	0	0	0
22 Bryan Henry	6.43	0-1	1	1	0	0/0	0	7.0	10	6	5	2	2	1	0	1	31	.323	0	1	0	0	0
Totals	2.57	2-2	4	4	0	1/1	2	35.0	27	14	10	18	27	2	0	3	131	.206	2	4	2	1	0
Opponents	5.91	2-2	4	4	0	0/0	1	35.0	41	27	23	19	25	5	0	6	140	.293	6	2	0	1	2

Pickoffs - Team (0), Opp (1). SBA/ATT - Diaz, D. (2-3), Tucker, L. (1-1), Henry, B. (0-1), Sauls, M. (1-1).

#### 2006 Florida State Baseball Overall Statistics for Florida State (as of May 30, 2007) (2006 NCAA Tournament Sorted by Fielding pct)

Player	C	PO	A	E	FLD%	DPs	SBA	CSB	SBA%	PB	CI
2 Shane Robinson	16	16	0	0	1.000	0	0	0		0	0
23 Tony Thomas Jr	15	9	6	0	1.000	3	0	0		0	0
14 Ryan Strauss	5	5	0	0	1.000	0	0	0		0	0
15 Kyle Maxie	3	3	0	0	1.000	0	0	0		0	0
6 Tommy Oravetz	3	1	2	0	1.000	1	0	0		0	0
46 Jack Rye	2	2	0	0	1.000	0	0	0		0	0
18 Mark Gildea	2	2	0	0	1.000	0	0	0		0	0
35 Brent Marsh	1	0	1	0	1.000	0	0	0		0	0
10 Tyler Chambliss	1	0	1	0	1.000	0	0	0		0	0
1 Travis Burge	1	0	1	0	1.000	0	0	0		0	0
22 Bryan Henry	1	1	0	0	1.000	0	0	1	.000	0	0
31 Luke Tucker	1	1	0	0	1.000	0	1	0	1.000	0	0
8 Buster Posey	31	8	22	1	.968	4	0	0		0	0
5 Danny Diaz	27	24	2	1	.963	1	2	1	.667	0	0
24 Dennis Guinn	32	27	3	2	.938	4	0	0		0	0
3 Ryne Malone	12	6	4	2	.833	1	0	0		0	0
25 Michael Hyde	0	0	0	0	.000	0	0	0		0	0
32 Matt DiBlasi	0	0	0	0	.000	0	0	0		0	0
13 Charles Cleveland	0	0	0	0	.000	0	0	0		0	0
30 Brian Chambers	0	0	0	0	.000	0	0	0		0	0
21 Mark Sauls	0	0	0	0	.000	0	1	0	1.000	0	0
20 Travis Anderson	0	0	0	0	.000	0	0	0		0	0
45 Josh Spivey	0	0	0	0	.000	0	0	0		0	0
26 Jimmy Marshall	0	0	0	0	.000	0	0	0		0	0
Totals	153	105	42	6	.961	5	2	1	.667	0	0
Opponents	145	105	36	4	.972	3	1	1	.500	0	0

Hitting minimums - 1 Games 75 AB 1 TPA Pitching minimums - 1 Games 10 IP

#### 2005 Florida State Baseball Overall Statistics for Florida State (as of May 30, 2007) (2005 NCAA Tournament Sorted by Batting avg)

Record: 3-2 Home: 3-0 Away: 0-2 ACC: 0-0

Player	AVG	GP-GS	AB	R	н	2B	3B	HR	RBI	TB	SLG%	BB	HBP	SO (	GDP	OB%	SF	SH	SB-ATT	PO	A	E	FLD%
20 Gibbs Chapman	.400	5-5	15	3	6	1	1	0	2	9	.600	4	0	0	0	.500	1	1	2-2	4	0	0	1.000
27 Danny Wardell	.353	5-5	17	4	6	2	0	1	3	11	.647	1	1	5	0	.421	0	1	0-0	39	2	0	1.000
46 Jack Rye	.313	5-5	16	1	5	1	0	0	2	6	.375	3	0	1	0	.421	0	1	0-0	6	1	0	1.000
3 Ryne Malone	.250	5-5	20	2	5	0	0	0	1	5	.250	1	0	2	2	.286	0	1	0-1	2	12	1	.933
17 Brant Peacher	.250	2-2	4	1	1	0	0	0	1	1	.250	2	0	2	1	.500	0	0	0-0	0	0	0	.000
2 Shane Robinson	.235	5-5	17	5	4	0	0	1	3	7	.412	6	0	1	1	.435	0	0	3-4	15	0	0	1.000
45 Josh Spivey	.200	4-3	10	1	2	1	0	0	2	3	.300	2	1	1	1	.385	0	0	0-0	0	0	0	.000
23 Tony Thomas Jr	.188	5-5	16	3	3	0	0	1	1	6	.375	2	0	3	1	.278	0	0	1-1	13	11	3	.889
8 Ryne Jernigan	.176	5-5	17	2	3	1	0	0	2	4	.235	0	1	4	2	.222	0	1	0-0	11	13	2	.923
19 Aaron Cheesman	.176	5-5	17	1	3	1	0	0	3	4	.235	3	0	3	1	.300	0	1	0-0	39	3	0	1.000
14 Ryan Strauss	.000	4-0	1	0	0	0	0	0	0	0	.000	0	0	0	0	.000	0	0	0-0	1	0	0	1.000
9 Ruairi O'Connor	.000	1-0	0	0	0	0	0	0	0	0	.000	0	0	0	0	.000	0	0	0-0	0	0	0	.000
Totals	.253	5-5	150	23	38	7	1	3	20	56	.373	24	3	22	9	.365	1	6	6-8	132	50	6	.968
Opponents	.256	5-5	172	25	44	9	1	8	24	79	.459	12	5	39	2	.321	1	1	1-3	129	66	5	.975

LOB - Team (32), Opp (34). DPs turned - Team (3), Opp (9). IBB - Team (1), Peacher, B. 1.

#### (2005 NCAA Tournament Sorted by Earned run avg)

Player	ERA	W-L	APP	GS	CG	SHO/CBO	SV	IP	H	R	ER	BB	SO	2B	3B	HR	AB	B/Avg	WP I	HBP	BK	SFA	SHA
26 Kevin Lynch	0.00	2-0	2	0	0	0/0	0	6.2	4	0	0	3	7	4	0	0	24	.167	0	0	0	0	0
10 Tyler Chambliss	0.00	0-0	3	0	0	0/0	1	5.2	1	0	0	2	6	0	0	0	17	.059	1	2	0	0	0
30 Brian Chambers	0.00	0-0	1	0	0	0/0	0	1.0	1	0	0	0	1	0	0	0	4	.250	0	0	0	0	0
29 Barret Browning	0.00	0-0	1	0	0	0/0	0	0.1	1	0	0	0	0	1	0	0	2	.500	0	0	0	0	0
25 Michael Hyde	3.00	0-0	1	1	0	0/0	0	6.0	6	2	2	1	3	0	0	1	23	.261	0	1	0	0	1
35 Hunter Jones	4.50	0-0	1	0	0	0/0	0	2.0	2	1	1	1	1	0	0	0	7	.286	0	0	0	0	0
32 Matt DiBlasi	5.79	0-0	2	0	0	0/0	0	4.2	6	4	3	1	4	2	0	0	20	.300	0	0	0	0	0
22 Bryan Henry	6.43	1-1	2	2	1	0/0	0	14.0	13	10	10	3	13	1	1	5	54	.241	0	1	0	1	0
21 Mark Sauls	19.64	0-1	2	2	0	0/0	0	3.2	10	8	8	1	4	1	0	2	21	.476	0	1	0	0	0
_			_	_										_		_				_	_		
Totals	4.91	3-2	5	5	1	0/0	1	44.0	44	25	24	12	39	9	1	8	172	.256	1	5	0	1	1
Opponents	4.40	2-3	5	5	2	0/0	1	43.0	38	23	21	24	22	7	1	3	150	.253	4	3	0	1	6

PB - Team (0), Opp (2). Pickoffs - Team (1), Henry, B. 1. SBA/ATT - Cheesman, A. (1-3), Henry, B. (1-2), Chambliss, T (0-1).

#### 2005 Florida State Baseball Overall Statistics for Florida State (as of May 30, 2007) (2005 NCAA Tournament Sorted by Fielding pct)

Player	C	PO	A	Е	FLD%	DPs	SBA	CSB	SBA%	PB	CI
19 Aaron Cheesman	42	39	3	0	1.000	1	1	2	.333	0	0
27 Danny Wardell	41	39	2	0	1.000	2	0	0		0	0
2 Shane Robinson	15	15	0	0	1.000	0	0	0		0	0
46 Jack Rye	7	6	1	0	1.000	0	0	0		0	0
20 Gibbs Chapman	4	4	0	0	1.000	0	0	0		0	0
26 Kevin Lynch	4	1	3	0	1.000	0	0	0		0	0
22 Bryan Henry	2	0	2	0	1.000	0	1	1	.500	0	0
25 Michael Hyde	2	0	2	0	1.000	0	0	0		0	0
32 Matt DiBlasi	1	0	1	0	1.000	0	0	0		0	0
14 Ryan Strauss	1	1	0	0	1.000	0	0	0		0	0
35 Hunter Jones	1	1	0	0	1.000	0	0	0		0	0
3 Ryne Malone	15	2	12	1	.933	1	0	0		0	0
8 Ryne Jernigan	26	11	13	2	.923	2	0	0		0	0
23 Tony Thomas Jr	27	13	11	3	.889	2	0	0		0	0
17 Brant Peacher	0	0	0	0	.000	0	0	0		0	0
9 Ruairi O'Connor	0	0	0	0	.000	0	0	0		0	0
29 Barret Browning	0	0	0	0	.000	0	0	0		0	0
30 Brian Chambers	0	0	0	0	.000	0	0	0		0	0
21 Mark Sauls	0	0	0	0	.000	0	0	0		0	0
45 Josh Spivey	0	0	0	0	.000	0	0	0		0	0
10 Tyler Chambliss	0	0	0	0	.000	0	0	1	.000	0	0
Totals	188	132	50	6	.968	3	1	2	.333	0	0
Opponents	200	129	66	5	.975	9	6	2	.750	2	0

Hitting minimums - 5 Games 70 AB Pitching minimums - 20 IP



Mike Martin is one of the most successful coaches in the history of college baseball. The field at Dick Howser Stadium was named after him on April 2, 2005 during his 26th season as head coach of the Seminoles and in 2007 he was inducted into the American Baseball Coaches Hall of Fame. Martin, who played center field for the Seminoles in 1965 and 1966, is by far the winningest coach in FSU history. He has led the Seminoles to 12 College World Series appearances and 28 consecutive NCAA Regional Appearances. He has won 15 conference championships since taking over as head coach in 1980 with 11 from the Metro Conference and four in the ACC. He was six-time Metro Conference Coach of the Year and has been the ACC Coach of the Year five times. In 2006 Martin won his 1,400th game becoming just the eighth coach in NCAA history to reach that milestone. With his win over Wake Forest on May 6th, he passed Cliff Gustafson and moved into seventh place for all-time wins. Sixty-two Florida State players have earned All-America honors under Martin and 112 players earned first team all-conference recognition. He has coached four players, Mike Fuentes, Mike Loynd, J.D. Drew and Shane Robinson, who were named national players of the year. He was inducted into the Florida Sports Hall of Fame in 2005.

#### Mike Martin's Coaching Career Records

1980's:	552-189-3	.744
1990's:	527-175	.750
2000's:	403-140-1	.742
Overall:	1482-504-4	.746

ACC	Record:	442-160-1	

#### vs. 2007 Opponents

Tennessee	3-0
UNC Asheville	17-1
Hofstra	3-0
Florida	
Appalachian State	
North Florida	
Siena	9-0
Indiana	
Wake Forest	47-12
Jacksonville	
Boston College	
Duke	
NC State	45-16
Virginia Tech	
North Carolina	42-17
Miami	
Maryland	
Clemson	
Georgia Tech	
ACC Tournament	
NCAA Tournament	

#### ALL ABOUT MIKE MARTIN...

BORN: February 12, 1944 in Charlotte, NC

HIGH SCHOOL: Garinger High School, Charlotte, NC ALMA MATER, YEAR: Florida State, 1966

#### COLLEGIATE BASEBALL EXPERIENCE:

- 1965-66, Florida State Center Field 1963-64, Wingate Junior College – Center Field
- HONORS: 1966 All-District Selection 1963-64 Junior College All-American

WIFE: The former Carol Dellinger

CHILDREN: Mary Beth (36), Mike Jr. (32), Melanie (30) GRANDCHILDREN: Hannah Elizabeth (seven), Tyler (four), Thomas Joseph (two)

#### HEAD COACHING HONORS:


1980 Florida Diamond Club Coach of the Year • 1986 Florida Diamond Club Coach of the Year • 1986 Atlantic District Coach of the Year • 1987 Florida Diamond Club Coach of the Year • 1987 Atlantic District Coach of the Year • Six-Time Metro Conference Coach of the Year • 1996 ACC Coach of the Year • 1998 ACC Coach of the Year • 1999 ACC Coach of the Year • 2007 ACC Coach of the Year • 2000 ABCA Atlanta Region Coach of the Year • 2001 ACC Coach of the Year • 2004 Bernard F. Sliger Award for Service • 2004 Distinguished Alumnus at Wingate University • 2005 Florida Sports Hall of Fame inductee • 2005 Mike Martin Field at Dick Howser Stadium dedicated• 2007 Inductee into the American Baseball Coaches Hall of Fame •2007 ACC Coach of the Year

#### ACCOMPLISHMENTS AT FLORIDA STATE:

Second nationally among active Division I baseball coaches for winning percentage • Led Florida State to an unprecedented 12 consecutive 50-plus win seasons from 1980-91 • Led Florida State to 27 consecutive NCAA Regional appearances, extending FSU's streak of regional bids to 28, the second-longest string in Division I • His Seminole teams have made 12 trips to the College World Series since 1980 (1980, '86, '87, '89, '91, '92, '94, '95, '96, '98, '99, '00) • Reached 700-win milestone faster than any coach in collegiate baseball history • Has coached 62 All-Americans, 112 All-Conference selections, 120 players who signed professional contracts and three Golden Spikes Award winners

#### **MARTIN MILESTONES:**

FIRST WIN - Florida State 9, Miami 8 (Feb. 24, 1980) • 100th WIN - Florida State 5, Valdosta State 3 (April 27, 1981) • 200th WIN - Florida State 8, Georgia Southern 1 (April 20, 1983) • 300th WIN - Florida State 17, Southern Miss 6 (March 23, 1985) • 400th WIN - Florida State 8, Samford 7 (February 18, 1987) • 500th WIN - Florida State 8, Arizona State 3 (February 5, 1989) • 600th WIN - Florida State 4, Cincinnati 1 (May 13, 1990) • 700th WIN - Florida State 3, Miami 2 (April 26, 1992) • 800th WIN - Florida State 15, Furman 0 (April 24, 1994) • 900th WIN - Florida State 4, Jacksonville 1 (April 10, 1996) • 1,000th WIN -Florida State 4, Jacksonville 3 (April 8, 1998) • 1,100th WIN - Florida State 17, Duke 0 (March 10, 2000) • 1,200th WIN - Florida State 4, Appalachian State 2 (March 13, 2002) • 1,300th WIN - Florida State 4, Oral Roberts 3 (February 22, 2004) • Mike Martin Field dedication -Florida State 3, Clemson 1 (April 2, 2005) • 1,400th Win -Florida State 12, Minnesota 4 (February 25, 2006) • Moves Into Seventh Place for All-Time Wins - Florida State 4, Wake Forest 3 (20 Inn) (May 6, 2006) • Moves into fifthplace all-time for career wins - Florida State 14, Florida 6 (February 20, 2007)



#### Bold italic denotes Career High

NOTES: Has made 25 relief appearances in 2007...dating back to last season, has not allowed an earned run in 36 of 51 career appearances...registered his second career victory in the Seminoles win over Florida...is limiting left handers to a .231 average on the year...had a streak of 8.1 innings without giving up a run snapped in his second appearance in the ACC Tournament - a span covering five games...TENNESSEE: Pitched a perfect, 1-2-3 inning against the Volunteers in Florida State's 19-7 win in the series finale... UNC ASHEVILLE: Saw action in game-two of the series pitching an inning allowing just one walk while striking out one...HOFSTRA: Pitched an inning in relief in game two of the series and did not allow a hit, while striking out two of the three batters that he faced...FLORIDA: Earned his first win of the season pitching three effective innings in relief...threw a seasonhigh three innings allowing just one run on one hit, while striking out four...struck out the side in the Gator's bottom half of the fourth...APPALACHIAN STATE: Pitched a scoreless 1.1 innings, striking out two and only allowing one hit...**SIENA:** Pitched his fifth scorless inning of relief against the Saints striking out a batter...INDIANA: Relieved Bryan Henry in game one and pitched the ninth, keeping the shut out intact...allowed one hit and struck out a batter...WAKE FOREST: Made two appearance and pitched a combined 0.2 of an inning...was brought on in the eighth in game one recording a fly out to start the inning followed by a hit-by-pitch and a walk...appeared in the seventh inning in game two and gave up his first run since Feb. 20 vs. Florida (a span of four appearances)...BOSTON COLLEGE: Closed the second game of the series...recorded two strikeouts and no hits for one inning of work...DUKE: Appeared in the final two games of the series, pitching 2.1 innings, giving up three hits and one earned run...got the final out in the eighth in game two...pitched two innings in the series finale and allowed a run on two hits and struckout one...FLORIDA: Allowed a career-high four runs as he gave up a grand slam in a relief appearance in the second inning...NC STATE: Struck out one in an eighth inning appearance in game two...allowed a single up the middle before closing out the inning without giving up a run...JACKSONVILLE: Pitched the seventh inning, gave up a walk and struck out a batter...ended the inning with a groundball double play...VIRGINIA TECH: Pitched in game three of the series and threw just 0.1 inning in the eighth...faced four batters and allowed three runs on two hits and a walk...FLORIDA: Pitched a scoreless 1-2-3 eighth, striking out the last batter he faced in the inning...NORTH CARO-LINA: Threw nine pitches in an inning of relief in game two...registered three fly outs in a 1-2-3 seventh inning...MIAMI: Faced two batters in the fifth inning of game two...allowed two runs and gave up two hits...MARYLAND: Pitched 2.1 of an inning in relief in game two...struk out two batters and allowed only one hit and no runs...did not walk a batter for the fourth straight outing...CLEMSON: Appeared in two games and was not charged with a run in two innings of work...inherited two runners upon entering out of the pen in the top of the fifth in game two as only one scored...struck out a batter...entered in the sixth in game three and after giving up a run scoring single forced a

groundball double play to end the inning...GEORGIA TECH: Tied his career-high with 3.0 innings pitched in relief of Bryan Henry in the series opening 17-2 victory...allowed 0 runs and 0 hits in shutting down the Yellow Jackets in the seventh, eight and ninth innings...faced over one batter over the minimum (10 batters faced in 3.0 innings) as he got nine outs and allowed only one batter to reach base (via a walk)...retired the first eight batters he faced before walking and stranding one batter...registered his firt career save of the season...ACC TOURNAMENT: Made two appearances pitching against Wake Forest and Miami...one perfect inning of work in the Seminoles' first round victory over the Deacs...worked a scoreless and hitless ninth inning in facing the minimum three batters...one strikeout...allowed a career-high four hits and two runs (both earned) in 2/3 of an inning worked against Miami in the Seminoles' second game of the tournament...shortest outing since April 29 against Miami when he allowed two runs and got zero outs...

<u>Date</u> 2/4	<u>OPP</u> Tenn	<u>GS</u>	<u>IP</u> 1.0	<u>Н</u> 0	<u>R</u> 0	<u>ER</u> 0	<u>BB</u> 0	<u>so</u> 0	<u>2B</u> 0	<u>3B</u> 0	<u>HR</u> 0	<u>W-L</u> 0-0	<u>SV</u> 0
2/10	UNCA		1.0	0	0	0	1	1	0	0	0	0-0	0
				0	0	0	0	2	0	0	0		0
2/17			1.0	-	-	-	-	-	-	-	-	0-0	-
	UF		3.0	1	1	1	2	4	0	0	1	1-0	0
2/23	ASU		1.1	1	0	0	0	2	0	0	0	1-0	0
3/4	SIENA		1.0	1	0	0	0	1	0	0	0	1-0	0
3/9	IU		1.0	1	0	0	0	1	0	0	0	1-0	0
3/16	WF		0.1	0	0	0	1	0	0	0	0	1-0	0
3/17	WF		0.1	2	1	1	1	1	1	0	0	1-0	0
3/24	BC		1.0	0	0	0	0	2	0	0	0	1-0	0
3/31	Duke		0.1	1	0	0	0	0	0	0	0	1-0	0
4/1	Duke		2.0	2	1	1	0	1	1	0	0	1-0	0
4/3	UF		0.1	3	4	4	1	1	1	0	1	1-0	0
4/7	NCST		1.0	1	0	0	0	1	0	0	0	1-0	0
4/10	JU		1.0	0	Õ	õ	1	1	õ	Õ	Õ	1-0	Õ
	VT		0.1	2	3	3	1	0	2	õ	Õ	1-0	õ
4/18	UF		1.0	0	0	0	0	1	0	0	0	1-0	0
4/21	UNC		1.0	0	0	0	0	0	0	0	0	1-0	0
4/29	UM		0.0	2	2	2	0	0	0	0	0	1-0	0
				-	-	-	-	-			-		
5/5	MD		2.1	1	0	0	0	2	0	0	0	1-0	0
5/12	CU		1.0	2	0	0	0	1	1	0	0	1-0	0
5/13	CU		1.0	1	0	0	0	0	0	0	0	1-0	0
5/17	GT		3.0	0	0	0	1	2	0	0	0	1-0	1
5/23	WF		1.0	0	0	0	0	1	0	0	0	1-0	1
5/25	UM		0.2	4	2	2	1	1	0	1	0	1-0	1



<u>30 app: 3-0, 3.99 ERA, 38.1 IP, 39 H, 26 K, 16 ER, .275 OBA</u> ACC: 16 app: 2-0, 3.48 ERA, 21.1 IP, 8 ER, 12 K, 1 SV 2007 HIGHS: IP-3.2; *K-2 (tied)*; *BB-3*; R-4; *ER-4*; *H-4 (tied)* 

#### Bold italic denotes Career High

NOTES: His 30 appearances in 2007 leads all pitchers...sits in a tie for seventh with Chris Ginn (1998-01) in career relief appearances with 86...has worked a team-high 38.1 innings in relief...threw a season-high 3.2 innings against Florida in Gainesville on Feb. 20...tied his season-high down in Coral Gables with 3.2 innings against Miami in picking up his third win of the season...has allowed just 10 hits in 45 at-bats with two outs in an inning...recorded his first win of the season against Siena moving his career record to 5-3...notched win number two in two innings of relief in game two against Virginia Tech...registered his third win of the season in a game two victory down in Miami...earned his first collegiate save in the series finale against Duke...TENNESSEE: Pitched a combined 2.2 innings in two relief appearances...gave up just one hit and one walk, while striking out three...struck out a season-high two batters in the second game of the series... UNC ASHEVILLE: Saw action in two games pitching two inning combined...gave up his first two runs of the season, one of which was earned, in Friday's contest...struck out one Bulldog batter in each of his appearances...HOFSTRA: Pitched a scoreless and hitless eighth inning in game two of the series striking out two of the four batters faced that inning...FLORIDA: Pitched a season-high 3.2 innings in relief against the Gators in Gainesville giving up just one run on four hits...APPALACHIAN STATE: Appeared in two of three games, pitching 0.2 innings in both games, striking out two in the series finale...SIENA: Recorded his first win of the season pitching three scoreless innings in relief of starter Ryan Strauss in game two...INDIANA: Appeared in game two of the series and pitched an inning of relief striking out one...did not allow a hit for the fifth time in 10 appearances this season...WAKE FOREST: Pitched in all three games against the Deacs throwing 2.2 innings allowing two runs on two hits...after giving up two runs in game-two, returned in the series finale and threw a scoreless eighth while striking out one...did not allow a run in games one and three...BOSTON COLLEGE: Closed the first game of the series...gave up one hit and picked up two strikeouts...DUKE: Picked up his first collegiate save in the final game of the series...struck out one batter and gave up a hitas he closed out game three giving FSU the series victory...FLORIDA: Struck out two batters in an inning of relief...surrendered one hit and two runs, one of which was earned...issued two walks, his first free pass in four games...NC STATE: Made relief appearances in games one and three...pitched a combined 3.1 innings giving up an earned run in both games...struck out two in the first game, while striking out one in game three...VIRGINIA TECH: Made two appearances and pitched 2.2 innings in relief...pitched two innings in game two and allowed one run, unearned, on one hit to notch his second win of the season...he struck out one and worked out of a tough situation in the eighth with two on and two outs in rainy, wet conditions...redirected a groundball headed up the middle to Thomas, who flipped on to Hallberg at second to end the inning...in the series finale on Sunday worked the final two outs of the eighth and gave up just one hit...FLORIDA: Started the ninth and faced just two batters

giving up a pair of singles...NORTH CAROLINA: Pitched 0.2 inning in game two allowing two runs on three hits...closed out the top of the sixth with a strikeout...MIAMI: Pitched 3.2 innings in game two to record the victory...allowed three hits and only allowed one run to score...MARYLAND: Made relief appearances in games one and two only allowing a lone hit in each game...threw 1.0 inning and 0.2 of an inning in the respective outings...struck out two in his game one appearance...CLEMSON: Pitched a combined 2.2 innings in two relief appearances...in game two came on in the sixth and gave up a run on two hits and a walk...was the victim of two errors in the eighth of game three leading to an unearned run. **GEORGIA TECH:** Closed out Florida State's 10-2 victory in game two with 2.0 innings pitched with only one hit and zero runs allowed...allowed only two base runners and faced only two batters over the minumum in holding the Yellow Jackets scoreless...ACC TOURNAMENT: Two appearances in the ACC Tournament (against Wake Forest and Miami)...entered in relief of Matt Fairel with zero outs and two runners on base in the eighth inning of Florida State's opening round victory over Wake Fores...finished the scoreless inning as he allowed zero runs and zero hits while walking one...got out of the inning unscathed as he induced an inning-ending doubleplay...faced two batters in relief of starter Ryan Strauss against Miami in game two of the tournament...pitched to two batters in the fifth inning -- walking one and striking out one to end the Hurricane fifth inning...inherited one runner and left two on base without allowing a run to score during his appearance...

	<u>GS</u>	<u>IP</u>	<u>H</u>	<u>R</u>	<u>ER</u>	BB	<u>SO</u>	<u>2B</u>	<u>3B</u>	HR	W-L	<u>SV</u>
2/2 Tenn		1.0	1	0	0	0	1	0	0	0	0-0	0
2/3 Tenn		1.2	0	0	0	1	2	0	0	0	0-0	0
2/9 UNCA		1.0	2	2	1	0	1	1	0	0	0-0	0
2/11 UNCA		1.0	0	0	0	0	1	0	0	0	0-0	0
2/17 Hof		1.0	0	0	0	0	2	0	0	0	0-0	0
2/20 UF		3.2	4	1	1	0	0	2	0	0	0-0	0
2/23 ASU		0.2	0	0	0	1	0	0	0	0	0-0	0
2/25 ASU		0.2	2	4	4	3	2	0	0	0	0-0	0
3/3 SIENA		3.0	4	0	0	0	0	1	0	0	1-0	0
3/10 IU		1.0	0	0	0	0	1	0	0	0	1-0	0
3/16 WF		1.0	0	0	0	1	0	0	0	0	1-0	0
3/17 WF		0.2	2	2	2	0	0	1	0	0	1-0	0
3/18 WF		1.0	0	0	0	0	1	0	0	0	1-0	0
3/23 BC		1.0	1	0	0	0	2	0	0	0	1-0	0
4/1 Duke		1.0	1	0	0	0	1	0	0	0	1-0	1
4/3 UF		1.0	1	2	1	2	2	0	0	0	1-0	1
4/6 NCST		1.0	3	1	1	0	2	1	0	0	1-0	1
4/8 NCST		2.1	2	1	1	2	1	1	0	0	1-0	1
4/14 VT		2.0	1	1	0	1	1	0	0	0	2-0	1
4/15 VT		0.2	1	0	0	0	0	0	0	0	2-0	1
4/18 UF		0.0	2	0	0	0	0	0	0	0	2-0	1
4/21 UNC		0.2	3	2	2	0	1	2	0	0	2-0	1
4/28 UM		3.2	3	1	1	1	0	2	0	0	3-0	1
5/4 MD		1.0	1	0	0	0	2	0	0	0	3-0	1
5/6 MD		0.2	1	0	0	0	0	0	0	0	3-0	1
5/12 CU		1.0	2	1	1	1	0	1	0	0	3-0	1
5/13 CU		1.2	0	1	0	0	1	0	0	0	3-0	1
5/18 GT		2.0	1	0	0	1	0	0	0	0	3-0	1
5/23 WF		1.0	0	0	0	1	1	0	0	0	3-0	1
5/25 UM		0.1	1	2	2	1	1	0	0	0	3-0	1



19 app: 1-0 (1 SV), 2.73 ERA, 26.1 IP, 8 ER, 19 K, .200 OBA ACC: 10 app: 1-0 (1 SV), 2.93 ERA, 15.1 IP, 15 K, .272 OBA 2007 HIGHS: IP-4.1; K-5; BB-2; R-3; ER-3; H-4 (twice)

#### Bold italic denotes Career High

NOTES: Made his collegiate debut against Tennessee pitching 0.2 of an inning...has given-up 20 hits in 26.1 innings of work...went six appearances without giving up a run, a span of six innings...is holding right handed hitters to a .194 batting average...pitched a career-high 3.1 innings against Miami to pick up his first collegiate save...has pitched in four games where he has thrown at least two innings or more...registered his first collegiate victory against Georgia Tech as he threw a career-high 4.1 shutout innings in relief...he also struck out a career-high five batters in the win...TENNESSEE: Made his collegiate debut in game one of the series...lasted 0.2 of an inning and gave up two runs on one hit, while walking a pair...**UNC ASHEVILLE:** Bounced back nicely in his second career appearence pitching a scoreless inning and walking one in relief in the first game of the series...HOFSTRA: Pitched a relief inning in the second game of the series, striking out a pair. APPALACHIAN STATE: Pitched a scoreless inning in relief in the series finale versus the Mountaineers...WAKE FOR-**EST:** Made his first appearance since the Appalachian State series, pitching a scoreless ninth inning in game three...posted a career-high three strike outs as he struck out the side...did not allow a walk in an outing for the first time in his career. NORTH FLORIDA: Appeared in the eighth to pitch one inning...did not allow a hit or a run...DUKE: Pitched a perfect ninth inning in the series opener, notching one strikeout...FLORIDA: Surrendered just one hit in two innings of play against the Gators...struckout one while giving up his first run seven appearances, dating back to Feb. 2 vs. Tennessee...NC STATE: Had a solid eighth inning against the Wolfpack...struck out one in a three-up, three-down inning to help in a game one victory...JACKSONVILLE: Pitched the eighth inning and gave up an unearned run on one hit and a walk...VIRGINIA TECH: Closed out the series for the 'Noles in game three...secured an 8-5 win and a series sweep with his performance...pitched an inning and gave up an unearned run on two hits...FLORIDA: Came out of the bullpen in the top of the third and pitche a career-high 2.1 innings...alllowed just two hits and did not give up a run for the eighth time in 12 appearances...struck out one...NORTH CAROLINA: Made two appearances pitched 0.2 innings combined...faced three batters in game two giving up two runs in a game for the first time since his first outing against Tennessee...entered game three in the top of the fourth with runners on second and third and induced a groundout to first to end the inning...MIAMI: Pitched three and a third innings in game two, his longest career outing...allowed three runs on four hits, both new career highs in the long closer role...MARYLAND: Struk out two batters as he pitched a spotless ninth inning in relief in the second game of the series...CLEMSON: Worked two scoreless innings in game two as the southpaw pitched the seventh and eighth...struck out three and walked two as he faced nine batters. GEORGIA TECH: Earned the first win of his career in relief of Michael Hyde in game two of two of the series -- a 10-2 Seminole victory...pitched a career-high 4.1 innings and allowed zero runs and only four hits in facing only 17 batters -- only four over the minumum in earning the win...helped shut down the Yellow Jackets over the final seven innnings of the game in earning the win for Florida State...all four hits he allowed were singles...struck out his career high of five batter in 4.1 inning pitched in gaining the win over the Yellow Jackets...**ACC TOURNAMENT:** A 0.00 ERA in one appearance (Wake Forest) in the ACC Tournament...worked one full inning (a full seventh and two batters in the eighth) in relief of Michael Hyde in the Seminoles' victory over Wake Forest in the first round of the tournament...allowed two hits in the seventh but left three runners on base and allowed zero runs...started the eighth and left one runner on before being replaced by Brian Chambers...did not allow a run for the fourth consecutive appearance...

Date	<u>OPP</u>	<u>GS</u>	<u>IP</u>	<u>H</u>	<u>R</u>	<u>ER</u>	<u>BB</u>	<u>SO</u>	<u>2B</u>	<u>3B</u>	HR	W-L	<u>SV</u>
2/2	Tenn		0.2	1	2	2	2	0	0	0	0	0-0	0
2/9	UNCA		1.0	0	0	0	1	0	0	0	0	0-0	0
2/17	Hof		1.0	0	0	0	1	2	0	0	0	0-0	0
2/25	ASU		1.0	0	0	0	2	0	0	0	0	0-0	0
3/18	WF		1.0	0	0	0	0	3	0	0	0	0-0	0
3/27	UNF		1.0	0	0	0	0	0	0	0	0	0-0	0
3/30	Duke		1.0	0	0	0	0	1	0	0	0	0-0	0
4/3	UF		2.0	1	1	1	2	1	0	0	0	0-0	0
4/6	NCST		1.0	0	0	0	0	1	0	0	0	0-0	0
4/10	JU		1.0	1	1	0	1	0	1	0	0	0-0	0
4/15	VT		1.0	2	1	0	0	0	1	0	0	0-0	0
4/18	UF		2.1	2	0	0	0	1	0	0	0	0-0	0
4/21	UNC		0.1	1	2	2	1	0	0	0	0	0-0	0
4/22	UNC		0.1	0	0	0	0	0	0	0	0	0-0	0
4/28	UM		3.1	4	3	3	0	0	2	0	1	0-0	1
5/5	MD		1.0	0	0	0	0	2	0	0	0	0-0	1
5/12	CU		2.0	1	0	0	2	3	0	0	0	0-0	1
5/17	GT		4.1	4	0	0	0	5	0	0	0	1-0	1
5/23	WF		1.0	3	0	0	1	1	0	0	0	1-0	1



2007 HIGHS: IP-8.0; K-11; BB-4 (tied); R-6; ER-6; H-9

#### Bold italic denotes Career High

NOTES: The 2007 ACC Pitcher of the Year and All-ACC First-Team for the third consecutive season...1st team All-American by Collegiate Baseball...semifinalist for the Golden Spikes Award, Dick Howser Trophy and Roger Clemens Award...named to the Brooks Wallace Award Watch List...a three-time All-ACC 1st team selection...the first FSU pitcher to be a multiple All-ACC first teamer...earned 3rd team Preseason All-America honors by the NCBWA...leads the team, among starters, in wins (14) and ERA (2.54)...sits first in the ACC with 14 wins, innings pitched (109.2) and total strikeouts (112), fourth in ERA and strikeouts per game (9.19) and seventh in opponents batting average (.240)...leads the nation in wins and 22nd in strikeouts...won nine straight ACC decisions in the regular season...set a career-high with his 10th win of the season against North Carolina...with a win over Clemson became just the eighth pitcher at FSU since 1992 to win 13 or more games in a season...with his win over Georgia Tech he became the seventh pitcher at FSU and first since 1985 to win 14 or more games in a season...named Louisville Slugger National Player of the Week for his performance against Tennessee on opening day...honored by the College Baseball Foundation as a member of the Weekly Honor Roll three times this season...named ACC Pitcher of the Week twice this season, once for his masterful peformance against North Carolina and then again three weeks later as he led FSU to a victory over Clemson...named one of 10 finalists for the Lowe's Senior Class Award...leads the pitching staff with three pick-offs in 2007...has given up a run or less in nine of his 16 starts...has posted seven or more strikeouts in 10 of his 16 starts this season...TENNESSEE: Pitched a gem on opening day working six scoreless innings in earning his first win of 2007...struck out 11 batters, one shy of his career high set in 2006 against Duke, while walking none...fanned eight of the first 10 batters that he faced, striking out the side in the first and third innings...at one point, struck out five straight Volunteer batters...UNC ASHEVILLE: Earned a no decision in his second start of the season working four innings allowing six runs on seven hits...struck out the first two Bulldog batters he faced and finished the game with five...HOFSTRA: Posted his second win of the season with a quality start in game one...pitched six innings allowing one run on six hits while striking out two...APPALACHIAN STATE: Earned his third victory of the season as he allowed just one run for the second straight start...gave up a season-high eight hits in the win against the Mountaineers...registered his first pick-off of the season...SIENA: Pitched a season-high six innings for the third time this season in earning his fourth win in five starts...allowed just one run, unearned, on three hits, while striking out seven...did not issue a walk for the second time this year...picked off his second base runner in as many games...INDIANA: Threw a season-high eight innings as he shutout the Hoosiers to earn his fifth win in six starts...did not allow a Hoosier to reach third all evening and allowed just three runners to get to second...recorded seven strikeouts and did not issue a walk for the second straight game...notched a pickoff in his third straight game...WAKE FOREST: Recorded a no-decision in game one leaving the game with a two-run lead after pitching six innings allowing four runs on five hits...recorded at least seven strikeouts for the third straight game...tied a career-high issuing four walks...BOSTON COLLEGE: Struckout 10 batters in an eight-inning start for the series opener including 4 of the last 7 batters he faced...gave up just four hits and two walks while moving to 6-0 for the season...recorded double digit strikeouts for the second time this season...DUKE: Pitched six innings in the series opener...struckout five batters including three of the last six batters he faced...gave up six hits and two earned runs to pick up his seventh win of the season...NC STATE: Moved to 8-0 for the season with a solid outing against the Wolfpack...pitched a season-high 124 pitches in the win...struck out seven batters, while allowing three runs on six hits for his third straight ACC victory of the season...set down 11 of the last 13 batters that he faced as he registered five of his seven strikeouts over the last three innings of work...VIRGINIA TECH: Advanced to 9-0 in his 11th start of the season for the Seminoles...shut down the Hokies over six innings of work allowing just two hits and one walk...set down the last eight batters that he faced, striking out the side in the fifth...allowed just one Hokie to advance past first and never faced more than four batters in any inning...has yet to yield a run in 13 career innings against the Hokies...NORTH CAROLINA: Matched his season-high in innings pitched for the third time this season with eight solid innings...allowed just one run on four hits while striking out eight...started the ball game setting down the first seven Tar Heels that he faced including three on strikeouts, two looking...threw five innings in which he faced just three batters...Henry and the Seminoles handed UNC's Robert Woodard his first loss of the season and just his fourth loss in his career...moved to 5-0 in the ACC...MIAMI: Pitched eight innings for the second straight outing and for the fourth time in 13 starts...allowed six runs, four earned, on eight hits as the Seminoles used a four-run ninth to spark a come-from-behind victory...struck out eight batters for the second straight outing and has now struck out at least seven or more batters in six of his seven ACC games...MARYLAND: Won his seventh straight ACC decision throwing six plus innings in FSU's 9-3 victory...allowed three runs on five hits, walked three and struck out six...he faced the minimum through the first 3.1 innings and registered five 1-2-3 innings...struck out a batter in each of the first five innings including a pair in the fifth...CLEMSON: Was honored as ACC Pitcher of the Week for the second time this year as he threw eight innings allowing just one Tiger run on eight hits as he won his eighth consecutive ACC game...allowed multiple hits in an inning once, while two of the eight hits went for extra bases..struck out eight and did not issue a walk as he threw 98 pitches...faced no more than four batters in six of the first seven innings and faced just five batters in the eighth. GEORGIA TECH: Won his ninth consecutive ACC decision this season and was masterful over six innings pitched...allowed only two runs (both earned) while striking out five...pitched well to get out of trouble early -- left the bases loaded in the first and at least one on base in each of his first five innings pitched...five scoreless innings in six innings pitched...ACC TOURNAMENT: Suffered his first defeat of the season in a 5-1 loss to Clemson in the third round of the ACC Tournament...his first loss in nearly one full calendar year (June 4, 2006 at Georgia, lost 7-1 in NCAA Regional)...tied for the second shortest outing of the season...nine hits were most allowed this season and most since allowing 10 against Georgia in last year's Super Regional...struck out five against Clemson to run his streak to 13 consecutive games with at least five strikeouts...

<u>Date</u>	<u>OPP</u>	<u>GS</u>	<u>IP</u>	<u>H</u>	<u>R</u>	<u>ER</u>	<u>BB</u>	<u>so</u>	<u>2B</u>	<u>3B</u>	HR	W-L	<u>SV</u>
2/2	Tenn	*	6.0	4	0	0	0	11	2	0	0	1-0	0
2/9	UNCA	*	4.0	7	6	6	2	5	1	0	1	1-0	0
2/16	Hof	*	6.0	6	1	1	1	2	1	0	0	2-0	0
2/23	ASU	*	5.1	8	1	1	1	2	2	0	0	3-0	0
3/2	SIENA	*	6.0	3	1	0	0	7	0	0	0	4-0	0
3/9	IU	*	8.0	6	0	0	0	7	1	0	0	5-0	0
3/16	WF	*	6.0	5	4	4	4	7	2	0	0	5-0	0
3/23	BC	*	8.0	4	1	1	2	10	2	0	0	6-0	0
3/30	Duke	*	6.0	6	2	2	2	5	0	1	1	7-0	0
4/6	NCST	*	7.0	6	3	3	2	7	3	0	0	8-0	0
4/13	VT	*	6.0	2	0	0	1	9	0	0	0	9-0	0
4/20	UNC	*	8.0	4	1	1	2	8	0	0	0	10-0	0
4/27	UM	*	8.0	8	6	4	1	8	0	0	3	11-0	0
5/4	MD	*	6.0	5	3	3	3	6	1	0	1	12-0	0
5/11	CU	*	8.0	8	1	1	0	8	1	0	1	13-0	0
5/17	GT	*	6.0	6	2	2	3	5	0	0	1	14-0	0
5/26	CU	*	5.1	9	4	2	1	5	2	0	0	14-1	0



18 app (15 starts): 10-2, 3.35 ERA, 70.0 IP, 29 ER, 56 K, .244 OBA ACC: 11 app (8 starts): 3-2, 4.74 ERA, 38.0 IP, 20 ER, 22 K, .306 OBA 2007 HIGHS: IP-7.0; *K-10*; BB-3 (tied); *R-6 (tied)*; *ER-6 (tied)*; *H-8 (tied)* Bold italic denotes Career High

NOTES: Has 15 starts and a career-high 10 wins for the Seminoles in 2007...posted a 9-1 record in 2006 and is 26-5 in his Seminole career...has just three losses in his last 48 appearances, a span including 35 starts...had his consecutive innings streak without giving up a run end at 18.2 innings (dating back to last season) against UNC Asheville...kept an opponent scoreless in two straight starts against Indiana and Wake Forest for the second straight start and had another scoreless streak of 13.2 innings come to an end against BC...is second on the team with two pick-offs...has worked into the fifth inning in 10 of his 15 starts in 2007...pitched a season-high seven innings against BC...has not allowed a run in five of his 15 starts...tied a season-high with his ninth win of the season against Maryland in game two...has made three relief appearances this season...TENNESSEE: Matched Henry's start on opening day with an outstanding performance on his own in his first start of the season...threw 6.1 innings striking out a careerhigh 10 batters...matched his previous career-high of seven strikeouts, set in February of 2005 against St. Joseph's, by the end of the fourth inning...allowed no runs on two hits while walking three to garner his first win of the season... UNC **ASHEVILLE:** Earned his second win in as many starts throwing five solid innings allowing three earned runs on five hits...HOFSTRA: One-hit the Pride over five innings of work to earn in his third win in as many starts...allowed just two batters to reach second base during his start...registered his first pick-off of the season in the top of the first ... APPALACHIAN STATE: Pitched a seasonhigh 6.2 innings as he set down 16 straight Mountaineers at one stretch to earn his fourth victory in as many starts this year...struck out seven batters, while not issuing a free pass for the first time all season...SIENA: Won his fifth game of the year in as many starts...allowed a season-high three runs on three doubles...struck out three batters...INDIANA: Pitched five scoreless innings to move his record to 6-0 on the year...struck out seven batters including the first two of the game...was hit on the side of the face in the first inning by a line drive, remained in the game...x-rays came back negative...set down eight of the final 10 batters he faced four of which on strike outs...WAKE FOREST: Threw 5.2 innings allowing no runs on just four hits...struck out five Deacon hitters while walking just one...set down Wake Forest in order in the second, third and fourth innings as he benefited with two double plays being turned in the second and fourth innings, respectively...BOSTON COLLEGE: Started game two of the series...struckout four batters in seven innings of work...gave up eight hits to pick up his eighth win in eight starts this season...did not issue a free pass for the second time...DUKE: Had a rough outing in game two of the series...gave up six earned runs on seven hits in 1.2 innings of works for his shortest outing of the season...lost for the first time in nine outings and for just the second time in his last 20 starts...NC STATE: Last just 2.2 innings against the Wolfpack as he gave up six runs, one earned on four hits...fell victim to a fielding error in the bottom of the third which led to a six-run inning...managed one strikeout against the Wolfpack in his second loss of the season...VIRGINIA TECH: Bounced back after back-to-back rough outings and gave the

Seminoles six solid innings in earning a no decision...finished the afternoon throwing six innings allowing two runs on six hits...struck out three and walked just one...started the game retiring the first six batters that he faced and finished strong as he allowed just two hits to the final eight Hokie batters that he faced...NORTH CAROLINA: Made his 12th start of the season and lasted 3.1 innings...he allowed no runs on one hit...the senior right hander cruised through the first three innings as he gave up just one hit to the first 10 batters he faced...he struck out three and got into some trouble in the fourth walking the first two batters that he faced...threw 46 pitches in game two...MIAMI: Made first releif appearance by pitching one inning in game three...pitched the eighth inning and allowed two hits and a run...MARYLAND: Returned to the starting lineup to pick up his first win in over a month, a span of six games...pitched five and two-thirds innigs and scattered six hits...allowed five runs (three earned) and struk out two batters...gave up his first home run of the season to the Terrapins in the fourth inning...CLEMSON: Made two relief appearances in the same weekend for the first time this season, pitching a combined 2.1 innings...allowed four runs on four hits in the series finale as he gave up just his second home run of the season. GEORGIA TECH: started and pitched 2.2 innings in the Seminoles' game two victory over the Yellow Jackets...allowed two runs and three hits in 2.2 innings picthed and did not figure in the decision...ACC **TOURNAMENT:** a 3.00 ERA in one ACC Tournament appearance as he earned the Seminoles' only win of the event beating Wake Forest in the first round...pitched six strong innings and gained his first victory since May 5 against Maryland...win was his careerhigh 10th of the season...allowed single runs in the first and fourth...in trouble with three walks issued in the first inning but only one run allowed...issued four walks with two coming around to score as the only runs he allowed in gaining the win...

<u>Date</u>	<u>OPP</u>	<u>GS</u>	<u>IP</u>	<u>H</u>	<u>R</u>	<u>ER</u>	BB	<u>so</u>	<u>2B</u>	<u>3B</u>	<u>HR</u>	W-L	<u>SV</u>
2/3	Tenn	*	6.1	2	0	0	3	10	0	0	0	1-0	0
2/10	UNCA	*	5.0	5	5	3	2	2	2	0	0	2-0	0
2/17	Hof	*	5.0	1	0	0	2	2	1	0	0	3-0	0
2/24	ASU	*	6.2	4	1	1	0	7	1	0	0	4-0	0
3/4	SIENA	*	6.0	4	3	3	2	4	3	0	0	5-0	0
3/10	IU	*	5.0	4	0	0	1	7	0	0	0	6-0	0
3/17	WF	*	5.2	4	0	0	1	5	0	0	0	7-0	0
3/24	BC	*	7.0	8	2	2	0	4	0	0	0	8-0	0
3/31	Duke	*	1.2	7	6	6	1	1	3	1	0	8-1	0
4/7	NCST	*	2.2	4	6	1	4	1	1	0	0	8-2	0
4/14	VT	*	6.0	6	2	2	1	3	1	0	0	8-2	0
4/21	UNC	*	3.1	1	0	0	2	3	0	0	0	8-2	0
4/29	UM		1.0	2	1	1	0	0	0	0	0	8-2	0
5/5	MD	*	5.2	6	5	3	1	2	1	0	1	9-2	0
5/12	CU		0.2	0	0	0	1	0	0	0	0	9-2	0
5/13	CU		1.2	4	4	4	0	1	2	0	1	9-2	0
5/17	GT	*	2.2	3	2	1	3	2	0	0	0	9-2	0
5/23	WF	*	6.0	4	2	2	4	4	1	0	0	10-2	0



22 app: 2-0, 1.42 ERA, 31.2 IP, 5 ER, 25 K, .209 OBA ACC: 11 app: 2-0, 2.20 ERA, 16.1 IP, .250 OBA 2007 HIGHS: **IP-4.1**; **K-4**; BB-3; R-2; ER-1; H-6

#### Bold italic denotes Career High

NOTES: Has given up runs in 12 of 41 career appearances, a span covering 63.0 innings...limiting the opposition to a .125 batting average with runner's on base...has not allowed a run in nine straight relief outings covering a span of 12.2 innings...leads all relievers in ERA (1.42) with at least 10 appearances...matched his career-high in innings pitched with 4.0 against Jacksonville...gave up a run in one inning of relief against BC, snapping his seven inning scoreless streak...has posted two or more strikeouts in seven appearances...has given up just five earned runs in 31.2 innings of work this season...TENNESSEE: Went to the mound in the top of the ninth in game two and preserved the shutout and the win allowing just one walk while enducing a pair of groundouts and a pop out to end the game... UNC ASHEVILLE: Made his second relief appearance of the year in game one and struck out the side...HOFSTRA: Closed out game one of the series pitching an inning in relief allowing just one hit while striking out a batter...APPALACHIAN STATE: Gave up his first run of the season on two hits in game two of the series...has struck out at least one batter in three straight games...SIENA: Pitched a scoreless inning allowing just one hit and striking out one...INDIANA: Threw a scoreless ninth inning in game two of the series...struck out two of the four batters that he faced...WAKE FOREST: Registered his first collegiate victory pitching a scoreless 11th...did not allow a hit but walked one and hit a batter ... ended the inning with a groundball double play...JACKSONVILLE: Faced the minimum in his four innings of relief...tied a career-high of four innings pitched set on April 16, 2006 against Miami...did not allow a hit and struck out two...BOSTON COLLEGE: Appeared in the eighth inning of game two...faced four batters and gave up a run on one hit while walking one...NORTH FLORIDA: Closed the game for the Seminoles...struckout the final two batters to secure the Florida State win...DUKE: Pitched 0.2 innings in game two...allowed one run on a walk and a hit by pitch...FLORIDA: Made his 12th appearance of the year...was the only Seminole pitcher to pitch a scoreless inning against the Gators...allowed one hit while issuing one free pass...NC STATE: Relieved starter Michael Hyde in the third and pitched a career-high 4.1 innings...struck out three and gave up just two earned on six hits...VIRGINIA TECH: Closed out game one pitching a scoreless ninth...faced four batters walking one and inducing three groundball outs...FLORIDA: Pitched 1.2 relief innings giving up no runs on one hit...issued three walks but struck out two...NORTH CAROLINA: Was first out of the pen in game two and earned his second win of the season...kept the Tar Heels scoreless for 1.2 innings allowing no hits and one walk while striking out two...MIAMI: Entered the game with no outs and two runners on in the fifth inning; only allowed one inherited runner to score...pitched two complete innings, his third longest outing of the season...MARYLAND: Gave up two hits in an inning of work...held the Terrapins scoreless in his only relief appearance of the weekend in game one...CLEMSON: Closed out game one pitching a scoreless ninth inning...made his second appearances of the weekend in the series finale as he pitched 0.2 of an inning...GEORGIA TECH: Very effective in relief

during game three of the Seminoles' sweep of Georgia Tech in Atlanta...pitched two innings while allowing zero hits and zero runs...walked one batter to face only one batter over the minimum in his two innings pitched...ACC TOURNAMENT: Earned a 0.00 ERA in one appearance in the ACC Tournament...pitched well in 1.2 innings of game three against Clemson...did not allow an earned run or a hit in facing seven batters in relief of starting pitcher Bryan Henry...walked two and struck out one as he came on in the sixth inning...inherited three runners in the sixth and allowed only one to score...faced only four batters in the seventh inning and didn't allow a run...

<u>Date</u> 2/3	<u>OPP</u> Tenn	<u>GS</u>	<u>IP</u> 1.0	<u>Н</u> 0	<u>R</u> 0	<u>ER</u> 0	<u>BB</u> 1	<u>SO</u> 0	<u>2B</u> 0	<u>3B</u> 0	<u>HR</u> 0	<u>W-L</u> 0-0	<u>SV</u> 0
2/9	UNCA		1.0	2	0	0	1	3	0	0	0	0-0	0
2/16	Hof		1.0	1	0	0	0	1	0	0	0	0-0	0
2/24	ASU		1.0	2	1	1	0	1	0	0	0	0-0	0
3/4	SIENA		1.0	1	0	0	0	1	0	0	0	0-0	0
3/10			1.0	0	0	0	0	2	0	0	0	0-0	0
	WF		1.0	õ	0	0	1	0	0	0	0	1-0	0
3/21	JU		4.0	õ	0	0	1	2	0	0	0	1-0	0
3/24	BC		1.0	1	1	1	1	0	õ	õ	õ	1-0	0
3/27	UNF		1.0	1	0	0	0	2	õ	Õ	Õ	1-0	Õ
3/31	Duke		0.2	0	1	1	1	0	0	0	0	1-0	0
4/3	UF		1.0	1	0	0	1	Õ	Õ	Õ	Õ	1-0	0
4/7	NCST		4.1	6	2	2	1	3	2	0	1	1-0	0
4/13	VT		1.0	0	0	0	1	0	0	0	0	1-0	0
4/18	UF		1.2	1	0	0	3	2	0	0	0	1-0	0
4/21	UNC		1.2	0	0	0	1	2	0	0	0	2-0	0
4/29	UM		2.0	2	0	0	0	0	0	1	0	2-0	0
5/4	MD		1.0	2	0	0	0	0	0	0	0	2-0	0
5/11	CU		1.0	2	0	0	0	1	0	0	0	2-0	0
5/13	CU		0.2	1	0	0	0	0	1	0	0	2-0	0
5/19	GT		2.0	0	0	0	1	0	0	0	0	2-0	0
5/26	CU		1.2	0	0	0	2	1	0	0	0	2-0	0

1



13 app: 3-1, 5.06 ERA, 32.0 IP, 12 BB, 24 K, .256 OBA ACC: 5 app: 0-0, 3.66 ERA, 9.2 IP, 6 K, 5 BB, .206 OBA 2007 HIGHS: *IP-6.0; K-4; BB-2; R-4; ER-4; H-4; HR-1* 

## Bold italic denotes Career High

NOTES: Got his first collegiate start against UNC Asheville...received his second start against Florida...started the first two of FSU's mid-week games this season...pitched 5.1 innings in relief, his longest relief stint of the season, at Duke giving up just one run on two hits and no walk...pitched a career-high 6.0 innings in a win against Jacksonville, his fourth start of the season...has walked no more than one batter in 10 of 13 appearances this season...recorded his first loss of the season in his second start against the Gators...TENNESSEE: Pltched an inning in relief in game three and struck out the side...caught two of the five batters faced that inning looking on strikes...UNC ASHEVILLE: Got his first collegiate start in the third game of the series and earned his first victory in a Seminole uniform throwing four innings in a controlled start...threw four shutout innings against the Bulldogs allowing just two hits and one walk, while striking out four...did not give up a hit until the top of the fourth inning...HOFSTRA: Worked an inning in relief in the first game of the series and did not give up a run while striking out a pair...FLORIDA: Registered his second start in a Seminole uniform...earned a no decision after pitching just 1.1 innings, his shortest outing as a starter...allowed four runs on four hits...NORTH FLORIDA: Set career-highs in innings pitched and strikeouts...worked five innings allowing three runs while striking out four in earning his second victory of the season over the Ospreys. BOSTON COLLEGE: Pitched a nearly-flawless eighth inning in game three of the series...worked around a free pass to strikeout three of the four batters he faced...it was his first appearnace in nearly a month...DUKE: Gave up just two hits while striking out three in his longest stint of the season as he relieved Hyde in game two...pitched a solid 5.1 innings...did not give up a walk for the second time in seven appearances...JACKSONVILLE: Made his first start since February 27 and was impressive in picking up his third win of the season...pitched a career-high six innings allowing only one run on five hits...struck out three batters, while walking one...settled down after giving up a first inning run allowing just one runner to reach second and registered all three strikeouts in his final two innings of work...FLORIDA: Worked 2.2 innings allowing five runs on six hits and two walks - all season-highs...suffered his first loss of the season...gave up just his second home run of the season, a two-run shot in the top of the first...NORTH CAROLINA: Threw two innings in the series finale...gave up two runs on four hits...did not issue a walk for the third time in 10 appearances...CLEMSON: Pitched in the series finale, his first appearance in eight games (4/22)...gave up two runs on two hits, on of which was his third home run allowed this season...walked two batters in an outing for just the second time in 11 appearances... **GEORGIA TECH:** Appeared in relief in game three of the Seminoles' sweep of Georgia Tech in Atlanta...pitched three outs in the seventh inning when he came him to finish the inning for Luke Tucker...came in with the bases loaded and allowed all three runners to score but none were credited against his record...walked two batters in his appearance but none scored...ACC TOURNAMENT: A 0.00 ERA in one appearance in the ACC Tournament...an effective outing of 1.1 innings in the Seminoles' game against Miami in the ACC Tournament...did not allow a run or a hit nor did he walk a batter as he faced four batters and retired each one...got the final out of the Miami sixth and retired the Hurricanes in order in the seventh inning...threw nine pitches in the seventh inning to three Miami hitters...

<u>Date</u> OPP	<u>GS</u>	<u>IP</u>	<u>H</u>	<u>R</u>	<u>ER</u>	BB	<u>so</u>	<u>2B</u>	<u>3B</u>	HR	W-L	<u>SV</u>
2/4 Tenn		1.0	2	0	0	0	3	0	0	0	0-0	0
2/11 UNCA	*	4.0	2	0	0	1	4	0	0	0	1-0	0
2/16 Hof		1.0	1	0	0	1	2	0	0	0	1-0	0
2/20 UF	*	1.1	4	4	4	1	1	1	0	1	1-0	0
2/27 UNF	*	5.0	5	3	3	1	4	4	0	0	2-0	0
3/25 BC		1.0	0	0	0	1	3	0	0	0	2-0	0
3/31 Duke		5.1	2	1	1	0	3	0	1	0	2-0	0
4/10 JU	*	6.0	5	1	1	1	3	1	0	0	3-0	0
4/18 UF	*	2.2	6	5	5	2	1	2	0	1	3-1	0
4/22 UNC		2.0	4	2	2	0	0	1	0	0	3-1	0
5/13 CU		0.1	1	2	2	2	0	0	0	1	3-1	0
5/19 GT		1.0	0	0	0	2	0	0	0	0	3-1	0
5/25 UM		1.1	0	0	0	0	0	0	0	0	3-1	0



25 app (3 starts): 2-1 (8 SV), 4.60 ERA, 43.0 IP, 39 H, 61 K, .242 OBA ACC: 13 app (3 starts): 1-1 (6 SV), 5.16 ERA, 29.2 IP, 41 K, .252 OBA 2007 HIGHS: **IP-7.1; K-12; BB-4; R-5; ER-4; H-6** 

#### Bold italic denotes Career High

NOTES: Made his first career start for the Seminoles in the series finale against Miami in his hometown...registered his first win as a starter on the road at Maryland...holds the team season-high for strikeouts in a game with 12...named ACC Pitcher of the Week for his career performance against Maryland...has 22 relief appearances in 2007, tied for the third most on the team...recorded 61 strikeouts and 17 walks in 43.0 innings...has struck out at least one batter in 20 of his 25 appearances this season...earned his first collegiate save in game two against Appalachian State, leads the team with eight total saves which ranks tied for fifth in the ACC...pitched his first two inning save of the year in game two against North Carolina...**TENNESSEE:** Made his Seminole debut in the season opener...pitched 1.1 innings in relief allowing no runs on one hit, while striking out one...UNC ASHEVILLE: Got the win in relief of Bryan Henry in game one pitching two solid innings striking out five of the seven batters he faced...pitched the top of the ninth in the series finale setting the Bulldogs down in order...HOFSTRA: Pitched the top of the ninth in game two of the series and gave up his first run of the season on two hits...he walked one and struk out a batter against the Pride...FLORIDA: Threw a scoreless ninth without giving up a hit...posted one base-on-ball while striking out one...APPALACHIAN STATE: Pitched two innings in two appearances and picked up his first two saves of the season in each game...registered his first collegiate save in game two...entered the series finale with the bases loaded, two outs and the tying run at the plate...faced one batter and induced a fly out to end the game and earn his second save of the season...SIENA: Made an appearance in game three, pitching a scoreless ninth...allowed just one hit while striking out two...INDIANA: Closed out the series with an inning in relief in the ninth...did not allow a run or a hit to preserve the shutout, the second of the weekend against the Hoosiers...WAKE FOREST: Pitched in two games going 1-for-2 in save opportunities...threw 2.2 innings in game one getting FSU out of a jam in the eighth with two on and one out...gave up a two run home run in the ninth to blow his first save of the season, but bounced back nicely as he struck out the next three batters he faced...pitched the ninth inning of game two with a one-run lead and earned his third save of the season...struck out two and walked one, while not allowing a hit. BOSTON COLLEGE: Closed out the series for the Seminoles facing three batters in the final inning of game three...FLORIDA: Made his 13th appearance of the season...struck out two batters in the eighth...gave up a run on two hits while giving up a solo shot, his second home run allowed this season...NC STATE: Picked up his fourth save of the season...came in with out one in the eighth and registered five consecutive outs to save the win...recorded three strikeouts without giving up a single offensive stat to the Wolfpack...VIRGINIA TECH: Worked the ninth inning in game two and earned his fifth save in a 4-3 Seminole victory...faced just three batters, striking out the final two that he faced...FLORIDA: Inherited two runners in the top of the ninth and did not allow any to score...struck out the first batter that he faced and

after a wild pitch issued an intentional walk...struck out the next two batters with the bases loaded...NORTH CAROLINA: Pitched in all three games throwing a combined four innings in relief...saved games one and two against the Tar Heels moving his season total to seven...registered his first two innings save of the year in game two...allowed a run on two hits in game on giving up his third home run of the season...struck out three in two innings in the second game...pitched the ninth in game three and gave up two runs on three hits with a walk and a strikeout...MIAMI: Made a releif appearance in game one throwing one complete inning and allowing one hit to register his eighth save in nine opportunities...made his first career start in game three...pitched a career high four innings and allowed career highs in hits, runs and earned runs...picked up first loss of the season and commited his first fielding error of the season...MARYLAND: Started the finale against the Terrapins...pitched a career-high 7.1 innings scattering four hits and allowing two runs, both earned...set a new team season high in strikeouts by setting down 12 Terrapins...his win gave the Seminoles their first road sweep of the season...faced just two batters over the minimum through the first seven innings as he gave up two hits while striking out 11...struck out three batters in the first and third innings and set down the final two batters in the seventh on strikes...CLEMSON: Started game two of the series pitching four plus innings...registered a no decision after allowing three runs on four hits...walked three and struck out six...GEORGIA TECH: Closed out Florida State's game three victory over Georgia Tech as he pitched the final two innings of the game...struck out a five batters but was less than stellar in his relief outing...allowed five runs (four earned) and six hits in two innings of work...allowed six hits in 11 at bats while facing 16 batters in two innings of relief work to close the game out with the 17-11 Seminole win...ACC TOURNAMENT: Pitched the eighth inning in relief of Bryan Henry and Jimmy Marshall against Clemson in the third game of the ACC Tournament...one complete inning and allowed one hit and one run in striking out two and walking only one...

Date OPP	GS	<u>IP</u>	<u>H</u>	<u>R</u> 0	<u>ER</u>	<u>BB</u>	<u>so</u>	<u>2B</u>	<u>3B</u>	HR	<u>W-L</u>	<u>SV</u>
2/2 Tenn		1.1	1	0	0	0	1	0	0	0	0-0	0
2/9 UNCA		2.0	1	0	0	0	5	0	0	0	1-0	0
2/11 UNCA		1.0	0	0	0	0	1	0	0	0	1-0	0
2/17 Hof		1.0	2	1	1	1	1	0	0	0	1-0	0
2/20 UF		1.0	0	0	0	1	1	0	0	0	1-0	0
2/23 ASU		1.2	3	2	2	1	2	0	0	0	1-0	1
2/25 ASU		0.1	0	0	0	0	0	0	0	0	1-0	2
3/4 SIENA		1.0	1	0	0	0	2	0	0	0	1-0	2
3/11 IU		1.0	0	0	0	0	0	0	0	0	1-0	2
3/16 WF		2.2	3	2	2	0	4	1	0	1	1-0	2
3/17 WF		1.0	0	0	0	1	2	0	0	0	1-0	3
3/25 BC		1.0	0	0	0	0	0	0	0	0	1-0	3
4/3 UF		1.0	2	1	1	0	2	0	0	1	1-0	3
4/8 NCST		1.2	0	0	0	0	3	0	0	0	1-0	4
4/14 VT		1.0	0	0	0	0	2	0	0	0	1-0	5
4/18 UF		1.0	0	0	0	1	3	0	0	0	1-0	5
4/20 UNC		1.0	2	1	1	0	0	0	0	1	1-0	6
4/21 UNC		2.0	0	0	0	0	3	0	0	0	1-0	7
4/22 UNC		1.0	3	2	2	1	1	0	0	0	1-0	7
4/27 UM		1.0	1	0	0	0	0	0	0	0	1-0	8
4/29 UM *	*	4.0	5	4	3	4	3	0	0	0	1-1	8
J/0 MD	*	7.1	4	2	2	0	12	0	0	0	2-1	8
5/12 CU *	*	4.0	4	3	3	3	6	1	0	1	2-1	8
5/17 GT		2.0	6	5	4	3	5	2	0	0	2-1	8
5/26 CU		1.0	1	1	1	1	2	0	1	0	2-1	8



16 app, 15 starts: 9-3, 3.71 ERA, 80.1 IP, 33 ER, 52 K, .261 OBA ACC: 9 starts: 5-2, 4.22 ERA, 43.2 IP, 21 ER, 29 K, .282 OBA 2007 HIGHS: IP-8.0; K-8; BB-4; R-5; ER-5; H-10

#### Bold italic denotes Career High

NOTES: Has posted an 9-3 record in 16 appearances including 15 starts...is third among starters in ERA (3.70)...recorded his first win as a starter against Tennessee while working a then careerhigh five innings...returned to the starting rotation for the weekend series against Hofstra...earned his second start against Hofstra and topped his previous career-high with six innings pitched, a mark set in his first start against Tennessee...tied his career-high for innings pitched with six innings of work against Appalachian State...set a pair of career-highs for innings pitched (8) and strike outs (8) against Indiana...has worked at least five innings in nine of his 15 starts this season...shut out the Hoosiers for all eight innings and then shut out BC for seven in his second ACC start...allowed career-highs in hits (10) and runs (5) in suffering his first loss of the season against North Carolina...recorded his second Saturday start of the season in game two against Miami...TENNESSEE: Started the Sunday game and earned his first win as a starter working a career-high five innings allowing four runs on six hits...UNC ASHEVILLE: Worked two innings in relief in the second game of the series and allowed an unearned run on one hit, while walking one and striking out one...HOFSTRA: Got his second start of the season in game three of the series...worked a career-high six innings allowing just one run on five hits while striking out a season-high three batters...did not give up a walk as he retired the Pride in order allowing just one hit through the first three innings...retired the final seven batters before exiting the game at the end of the sixth... APPALACHIAN STATE: Tied a career-high working six innings in the series finale...struck out a season-high five batters...SIENA: Earned his third straight start working Saturday's game against the Saints...did not allow an earned run for the second time this season as he worked into the fifth inning...gave up a season-high three walks...INDIANA: Pitched a career-high eight innings while striking out a careerhigh eight batters as he limited the Hoosiers to just three hits in the game...retired the first 11 batters to start the game and finished the afternoon as he set down the final 11 batters he faced...took a no-hitter into the fourth with two outs...did not issue a walk for the second time this season...WAKE FOREST: Another solid outing for the junior as he pitched seven innings allowing one run on five hits...had a shaky first and third innings, but was able to pitch out of it giving up just one run...gave up a career-high four walks, three in the first inning and none after the third...threw a season-high 113 pitches...set down nine straight Deacs at one stretch in the game. BOSTON COLLEGE: Pitched seven innings as the Seminole starter in game three...pitched a no-hitter through six inning before giving up a base hit to the first batter in the seventh...gave up just two hits while striking out four to pick up his sixth win in seven starts...DUKE: Threw six innings in the final game of the series...struckout one while giving up eight hits and four earned runs...earned his third victory in ACC play in as many games...NC **STATE:** Registered a no decision...struck out two while giving up seven hits and four earned runs in 3.2 innings, his shortest outing of the season...offered up his first two home runs of the season both coming in the fourth...VIRGINIA TECH: Put together

another solid performance after a shaky outing against NC State...went seven innings for the third time in league play to stay perfect on the season at 8-0...allowed one run on four hits while striking out four...found a groove over the last four innings facing just two batters over the minimum...NORTH CARO-LINA: Registered his first loss of the season as he tied a seasonlow with 3.2 innings of work...allowed career-highs in runs (5) and hits (10) against the Tar Heels...MIAMI: Started game two against the Hurricanes...pitched two plus innigns in his 12th start of the season...gave up four runs (one earned) on four hits...walked four Miami batters and struk out two in the no decision...CLEMSON: Made his 13th start of the season pitching just 3.1 innings...gave up four runs on five hits as he lost for just the second time this season...walked two and struck out five - the most strikeouts in a game since he posted eight back on March 11 in a win against Indiana...GEORGIA TECH: Earned his ninth win of the season in a controlled start in the third game of the series against the Yellow Jackets...stated length of service was four innings entering the game and with the Seminoles up 15-1 after four, he earned the win...allowed four hits -

- all singles in keeping the powerful Tech line-up in check early...deftly pitched out of trouble in the first inning after loading the bases and allowing one run without getting an out...set down the final three batters of the inning with two strikeouts and a fly out...gave up just one hit and zero left on base in his remaining three innings of work...ACC TOURNAMENT: Suffered the loss as the Seminoles' starting pitcher against Miami in their second game of the tournament...allowed five runs on six hits in 4.2 innings pitched...walked three and struck out one in his outing...

<u>Date</u>	<u>OPP</u>	GS	<u>IP</u>	<u>H</u>	<u>R</u>	<u>ER</u>	BB	<u>so</u>	<u>2B</u>	<u>3B</u>	<u>HR</u>	<u>W-L</u>	<u>SV</u>
2/4	Tenn	*	5.0	6	4	4	2	2	1	1	0	1-0	0
2/10	UNCA		2.0	1	1	0	1	1	0	0	0	1-0	0
2/18	Hof	*	6.0	5	1	1	0	3	1	0	0	2-0	0
2/25	ASU	*	6.0	5	2	2	1	5	1	0	0	3-0	0
3/3	SIENA	*	5.0	5	3	0	3	3	1	0	0	3-0	0
3/11	IU	*	8.0	3	0	0	0	8	1	0	0	4-0	0
3/18	WF	*	7.0	5	1	1	4	4	0	0	0	5-0	0
3/25	BC	*	7.0	2	0	0	2	4	0	0	0	6-0	0
4/1	Duke	*	6.0	8	4	4	2	1	3	0	0	7-0	0
4/8	NCST	*	3.2	7	4	4	4	2	1	0	2	7-0	0
4/15	VT	*	7.0	4	1	1	3	4	2	0	0	8-0	0
4/22	UNC	*	3.2	10	5	5	2	4	0	0	0	8-1	0
4/28	UM	*	2.0	4	4	1	4	2	1	0	1	8-1	0
5/13	CU	*	3.1	5	4	4	2	5	2	0	1	8-2	0
5/17	GT	*	4.0	4	1	1	1	3	0	0	0	9-2	0
5/25	UM	*	4.2	6	5	5	3	1	0	0	1	9-3	0



4 app: 0-0, 7.71 ERA, 2.1 IP, 1 H, 4 K, .100 OBA ACC: 1 App, 0.00 ERA, 0.1 IP, 0H, 0R, Ok 2007 HIGHS: IP-1.0; K's-3; R-2; H-1

## Bold italic denotes Career High

NOTES: Appeared in four games -- all as a relief pitcher...pitched in two non-conference wins and in one conference game against Clemson...pitched an inning in the ACC Tournament...has pitched a season high 1.0 inning twice this year...his appearance against Hofstra was his first since the end of the 2005 season...underwent Tommy John surgery and did not see any action while recovering from the process during the 2006 season...HOFSTRA: Tied his career-high with 1.0 inning pitched in the third game of the series...allowed two runs (both unearned) on one hit and struck out the side ... APPALACHIAN STATE: Allowed two runs (both earned) as he walked two batters and hit another in the third game of the series against the Mountaineers...CLEMSON: Action in his first ACC game of the season with 1/3 of an inning pitched in the third game of the season...zero runs and zero hits allowed in his outing...ACC **TOURNAMENT:** One full inning of work and allowed zero runs and zero hits as he pitched a scoreless eighth against Miami in the Seminoles' second game of the ACC Tournament...

<u>Date</u> <u>OPP</u> 2/18 Hof.	<u>GS</u>	<u>IP</u>	H	<u>R</u>	ER	BB	<u>SO</u>	<u>2B</u>	<u>3B</u>	HR	<u>W-L</u> 0-0	<u>SV</u>
2/25 ASU		0.0	Ő	2	2	2	0	0	0	0	0-0	0
5/13 CU 5/25 UM		1.0	0	0	0	1	1	0	0	0	0-0 0-0	0



10 gms: .200 (2/10), 5 RBI, 0 2B, 2 R, .500 SLG, .250 OBP													
ACC: 3 gm: 3 AB, 0 R, 0 H, 0 HR, 0 RBI													
2007 HIGHS: AB-2; R-1; H-1; RBI-3; BB-1; K-1, HR-1													
Bold italic denotes Career High													
Date	<u>OPP</u> <u>GS</u>	AB	<u>R</u>	<u>H</u>	RBI	<u>2B</u>	<u>3B</u>	HR	BB	<u>SB</u>	<u>K</u>		
2/2	Tenn.	0	0	0	0	0	0	0	0	0	0		
2/4	Tenn.	2	0	0	0	0	0	0	0	0	0		
2/25	ASU	1	0	0	0	0	0	0	0	0	0		
2/27	UNF	1	1	1	3	0	0	1	0	0	0		
3/2	SIENA	1	0	0	1	0	0	0	0	0	0		
3/4	SIENA	2	1	1	1	0	0	0	0	0	0		
3/11	IU	0	0	0	0	0	0	0	0	0	0		
3/24	BC	1	0	0	0	0	0	0	0	0	1		
3/30	DU	1	0	0	0	0	0	0	0	0	1		
4/3	UF	0	0	0	0	0	0	0	1	0	0		
4/13	VT	1	0	0	0	0	0	0	0	0	0		



20 gms: .313 (5/16), 3 RBI, 3 2B, 2 R, .500 SLG, .389 OBP ACC: 6 gm: 5 AB, 0 R, 0 H, 0 HR, 0 RBI 2007 HIGHS: AB-2; *R-1*; *H-2*; *RBI-2*; *BB-1* (*tied*); *K-2*, *2B-1* 

# Bold italic denotes Career High

NOTES: Saw time behind the plate in 20 games this season...recorded his first collegiate hit, a double against Hofstra...three of his five hits this season have been doubles...raised his batting average 312 points since missing the ASU series...recorded hits in four straight plate appearances...two of his hits have come as a pinch hitter...**TENNESSEE**: Made two appearances...got hit by a pitch in the series finale...UNC ASHEVILLE: Played in all three games and was hitless in three atbats...entered the game in the fourth inning of the series finale to catch for Buster Posey...HOFSTRA: Saw action in all three games of the series...recorded his first collegiate hit, a double to right center and would later score his first run of the season...NORTH FLORIDA: Returned to action after missing the Appalachian State series due to back pains...hit a double in his first plate appearance...SIENA: Went perfect at the plate in three at-bats in the series...posted careerhighs in hits (2), RBI's (2) and runs scored (1) in game one...INDIANA: Made an apperance in game three, playing catcher in the ninth...DUKE: Made his first ACC appearance of the season at catcher in the eighth inning of game two...VIRGINIA TECH: Entered the game as a pinch hitter in the seventh and remained in the game at catcher...MARYLAND: Pinch hit in the eighth inning and remained in the game behind the plate...registered two at-bats in game two...CLEMSON: Entered the game in the ninth to play catcher in game one. **GEORGIA TECH:** Appeared in games one and three of the Seminoles' sweep over Georgia Tech...caught the eighth and ninth innings of the first game 17-2 victory over the Yellow Jackets...longest ACC outing of his career in game with with four innings played as he replaced Buster Posey in the sixth inning...registered seven putouts via strikeouts from behind the plate in game three of the series...ACC TOURNAMENT: Caught the ninth inning of game one of the tournament against Wake Forest in place of Buster Posey...also caught the ninth inning of game two of the tournament against Miami...

<u>Date</u>	<u>OPP</u> <u>GS</u>	<u>AB</u>	<u>R</u>	H	<u>RBI</u>	<u>2B</u>	<u>3B</u>	HR	BB	<u>SB</u>	<u>K</u>
2/2	Tenn	0	0	0	0	0	0	0	0	0	0
2/4	Tenn	1	0	0	0	0	0	0	0	0	0
2/9	UNCA	1	0	0	0	0	0	0	0	0	0
2/10	UNCA	0	0	0	0	0	0	0	0	0	0
2/11	UNCA	2	0	0	0	0	0	0	0	0	2
2/16	Hof	1	0	0	0	0	0	0	0	0	0
2/17	Hof	2	1	1	0	1	0	0	0	0	0
2/18	Hof	0	0	0	0	0	0	0	0	0	0
2/27	UNF	1	0	1	0	1	0	0	1	0	0
3/2	SIENA	2	1	2	2	1	0	0	0	0	0
3/4	SIENA	1	0	1	1	0	0	0	0	0	0
3/11	IU	0	0	0	0	0	0	0	0	0	0
3/30	Duke	0	0	0	0	0	0	0	0	0	0
4/13	VT	1	0	0	0	0	0	0	0	0	0
5/5	MD	2	0	0	0	0	0	0	0	0	0
5/11	CU	0	0	0	0	0	0	0	0	0	0
5/17	GT	0	0	0	0	0	0	0	0	0	0
5/19	GT	2	0	0	0	0	0	0	0	0	1
5/23	WF	0	0	0	0	0	0	0	0	0	0
5/25	UM	0	0	0	0	0	0	0	0	0	0



42 gms: .284 (25/88), 19 R, 7 2B, 1 3B, 3 HR, 11 RBI ACC: 20 gms: .333 (17/51), 3 HR, 10 RBI, 5 2B, .657 SLG 2007 HIGHS: *AB-5 (tied)*; R-3; *H-3 (tied)*; *RBI-4 (tied)*; *2B-2*; *3B-1*; *HR-2* 

# Bold italic denotes Career High

NOTES: 2006 All-ACC Tournament Team honoree...hitting .375 on the year when coming to the plate with two outs...has 22 starts this season 21 at the desiganted hitter position...started one game in leftfield in game vs. Clemson...hit his first home run of the season, a solo shot in game one against Miami...recorded his first three-hit ball game of the season in game two against Maryland...TENNESSEE: Earned his first hit of the season in the series finale against the Volunteers... UNC ASHEVILLE: Went 1for-4 in the series against the Bulldogs, including a 1-for-2 afternoon in game three...also made a season-high two putouts in left field against the UNCA...HOFSTRA: Got his first start of the season as the designated hitter in game two of the series...FLORIDA: Pinch hit in the top of the seventh and hit a single to left field...APPALACHIAN STATE: Made two plate appearances against the Mountaineers...NORTH FLORIDA: Entered the game in the eighth inning as the designated hitter and registered a single to right center...also scored a run against the Ospreys...SIENA: Made his second start of the season in game two against the Saints...registered a run and an RBI in the series...INDIANA: Registered a pair of plate appearances against the Hoosiers, both as a pinch hitter...WAKE FOREST: Started the second and third games of the series at DH...recorded a double in back-to-back games for his first extra base hits of the season...BOSTON COLLEGE: Started the second game of the series at DH...picked up a single to right field in his first atbat...DUKE: Pinch hit in the seventh in game one, singled to left and came around to score...played left field for the remainder of the game...drew a two-out walk in the eighth...FLORIDA: Pinch hit in the ninth and struck out...NC STATE: Started at DH in games one and three...recorded an RBI in his first at-bat on Friday..singled and walked in game three...JACKSONVILLE: Saw action as a pinch hitter in the eighth...VIRGINIA TECH: Pinch hit in the seventh of game one and played right field for the remainder of the game...FLORIDA: Started at designated hitter and hit in the five spot for the first time this season...collected a pair of singles in back-to-back plate appearances to start the game...NORTH CAROLINA: Batted sixth in his ninth start of the season at DH in game one...made two plate appearances and registered his first sacrifice of the season in the second...MIAMI: Started all three games as the DH...went 2-3 in the series opener and recorded his first triple and HR of the season...registered a hit in five plate appearances in game two...MARYLAND: Started all three games as the designated hitter...recorded a hit in all three games including a 3-for-5 performance in game two that include two doubles and two walks...carded a 2-for-5 performance in the series opener by clubbing two home runs...led all players in game one with four RBI's...became just the second Seminole to hit two home runs in a single game in 2007 joining Tony Thomas, Jr. who hit two twice against Duke...raised his average a matter of 40 points after the weekend series against Maryland...CLEMSON: Started all three games including his first start of the season in left field in game one...collected two hits in eight at-bats...drove in his only run of the series on a single to left in game two scoring

Jason Stidham from third. GEORGIA TECH: One hit in four at bats and one RBI (game one) in the Seminoles' sweep over the Yellow Jackets...scored four runs and was on base five times via either a hit or a walk in the three game series...one-for-three in the first game victory with one RBI and two runs scored...one run scored in the first inning after reaching base on a walk in the Seminoles' 10-2 victory in game two...a walk and a run scored in the Seminoles' game three 17-11 win. ACC TOURNAMENT: Hit .286 (two-of-seven) in two games with seven at bats in the ACC Tournament...started as the designated hitter in the first two games, registering a hit and scoring a run in each games...had one hit in four at bats (a double) in the Seminoles' game one victory over Wake Forest...a ground-rule double to open the Florida State fifth and scored the Seminoles' sixth run of the game on a single by Jason Stidham...against Miami in game two of the tournament, doubled (his second of the ACC Tournament) in the sixth inning and scored Florida State's third run on an RBI single by Jason Stidham...

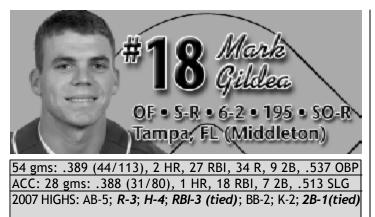
<u>Date</u>	<u>OPP</u>	<u>GS</u>	<u>AB</u>	<u>R</u>	<u>H</u>	<u>RBI</u>	<u>2B</u>	<u>3B</u>	<u>HR</u>	<u>BB</u>	<u>SB</u>	<u>K</u>
2/2	Tenn		1	0	0	0	0	0	0	0	0	0
2/4	Tenn		1	0	1	0	0	0	0	0	0	0
2/9	UNCA		1	0	0	0	0	0	0	0	0	1
2/10	UNCA		1	0	0	0	0	0	0	0	0	0
2/11	UNCA		2	0	1	0	0	0	0	0	0	0
2/16	Hof		1	0	0	0	0	0	0	0	0	0
2/17	Hof	*	3	0	0	0	0	0	0	0	0	2
2/18	Hof		1	0	0	0	0	0	0	0	0	1
2/20	UF		1	0	1	0	0	0	0	0	0	0
2/24	ASU		1	0	0	0	0	0	0	0	0	0
2/25	ASU		1	0	0	0	0	0	0	0	0	0
2/27	UNF		2	1	1	0	0	0	0	0	0	0
3/2	SIENA		1	0	0	0	0	0	0	1	0	0
3/3	SIENA	×	3	0	0	0	0	0	0	0	0	0
3/4	SIENA		1	1	0	1	0	0	0	0	0	0
3/10	IU		1	0	0	0	0	0	0	0	0	1
3/11	IU	*	1	0	0	0	0	0	0	0	0	0
3/17	WF		3	0	1	0	1	0	0	0	0	2
3/18	WF	*	2	0	1	0	1	0	0	0	0	1
3/24	BC	*	2	1	1	0	0	0	0	0	0	0
3/30	Duke		1	1	1	0	0	0	0	1	0	0
4/3	UF	*	1	0	0	0	0	0	0	0	0	1
4/6	NCST	*	3	0	0	1	0	0	0	0	0	1
4/8	NCST	•	2	0	1	0	0	0	0	1	0	1
4/10	JU		1	0	0	0	0	0	0	0	0	0
4/13	VT	*	1	0	0	0	0	0	0	0	0	0
4/18	UF	*	5	0	2	0	0	0	0	0	0	2
4/20	UNC	*	1	0	0	0	0	0	0	0	0	1
4/27	UM UM	*	3 5	2	2 1	1	0	1	1	0	0	1 0
4/28		*		1	-	0	0	0	0	0	0	
4/29	UM	*	3	0	0	0	0	0	0	0	0	0
5/4 5/5	MD MD	*	5	2 2	2 3	4 2	0	0 0	0 0	0	0 0	0 0
		*	5	2	3 1	2	2 1			2		
5/6	MD CU	*	3 3	-	1	-	0	0 0	0	0 0	0 0	1
5/11 5/12	CU	*	3	1 1	1	0 1	0	0	0 0	0	0	0 1
	CU	*	2	0	0	0	0	0	0	0	0	2
5/13 5/17	GT	*	2	2	1	1	0	0	0	0	0	0
5/17	GT	*	3 1	1	0	0	0	0	0	1	0	0
5/10	GT		0	1	0	0	0	0	0	1	0	0
5/19	WF	*	4	1	1	0	1	0	0	0	0	1
5/25	UM	*	4 3	1	1	0	1	0	0	0	0	0
JIZJ	OM		J			U	1	0	0	0	0	0



41 gms: .338 (26/77), 2 HR, 20 RBI, 6 2B, .446 OBP ACC: 18 gms: .3333 (15/45), 2 HR, 9 R, 11 RBI, .578 SLG % 2007 HIGHS: *AB-5*; *R-3*; *H-3*; *RBI-2*; *BB-3*; *K-1* 

## Bold italic denotes Career High

NOTES: Made his first start against the Gators in Jacksonville since returning from an injury to his pinky finger in a March 16 contest against Wake Forest...has appeared in 41 games this season while seeing playing time as the DH and in both left and right field...got his first collegiate start in left field in the second game against Appalachian State...earned his first collegiate hit and RBI in game-two of the Tennessee series...has two pinch hits, while 13 of his 26 hits have come with runners in scoring position...recorded his first career three-hit game agsinst Georgia Tech...has recorded eight 2-RBI games and scored a career-high three runs against Siena...hit his first collegiate home run in the second game against North Carolina, while collecting a season-high seven putouts in left field...TENNESSEE: Saw action in the first and third games of the series...recorded his first collegiate hit and RBI in the bottom of the sixth of the third game lacing a single to right field...knocked in his second RBI of the afternoon as he reached base safely on a fielder's choice groundout... UNCASHEVILLE: Appeared in all three games and went 1-for-2 with a single and two walks in the series...HOFSTRA: Registered a pair of hits in the same inning in the second game of the series...led off the bottom of the eighth with a single and then doubled his second at-bat to drive in a pair...FLORIDA: Pinch hit in the top of the ninth and singled to left for his fifth hit of the season. APPALACHIAN STATE: Earned his first start of the season in the second game of the series and played left field...went 1-for-2 with a double and a walk...collected a hit in the series finale...NORTH FLORIDA: Made two plate appearances, striking out once against the Ospreys...SIENA: Got the start in left field, his second of the season, in game one and went 1-for-4 with two RBI's, a double and a run scored...scored three runs and drove in a pair in the series finale...INDIANA: Played in two of the three games...replaced Jack Rye in right field in the ninth in game two...made a plate appearance in the series finale as the designated hitter earning a single, a run scored and an RBI...WAKE FOREST: Got the start in left field in game one, his third start of the season...went 2-for-3 at the plate before leaving the game in the bottom of the sixth after suffering a compound dislocation to the pinky finger on his left hand...FLORIDA: Made his first appearance in almost a month, following an injury...started the game at left field and walked in his only plate appearance...**NC STATE:** Made two appearances in the series including his fifth start in the second game, first of the season at DH...made his fourth pinch hitter appearance in game one...went 1-for-3 in his first start at DH in game two...JACKSONVILLE: Got the start at DH for the second time this season, singling in his first at-bat...VIRGINIA TECH: Had his best series of the season against the Hokies...started two games at DH and appeared in a third for a combined nine plate appearances...picked up four hits and three RBI's for the weekend including two doubles...also managed to pick up his first stolen base of the season while pinch running in game two...replaced the injuried Dennis Guinn in the eighth inning in the series finale...FLORIDA: Pinch hit in the seventh and flew out to deep center field...went to left field in the top of the eighth...NORTH CAROLINA: Started all three games in left field...collect two hits in 12 at-bats...hit his first collegiate home run in game two...led off the bottom of the fourth with a solo shot over the fence in right center...made a seasonhigh seven putouts in left field in game two...recorded bunt single in inning of game three and hit into a fielder's choice and came around to score in the sixth...MIAMI: Started game two...went 1-6 on the weekend with two strikeouts, a walk and and RBI...MARYLAND: Made the trip to College Park but did not play in the series due to the flu...CLEMSON: Played in all three games, starting the final two...came in as a defensive replacement in left field in game one and hit a two-run triple in his first at-bat of the series...it was his first collegiate triple...went 1-for-2 in game two as he hit his second home run of the season, a two-run shot to right center...walked a career-high three times in the series finale... GEORGIA TECH: Batted .500 with three hits in six at bats with three runs scored, two RBI's and a double in the Seminoles' sweep over the Yellow Jackets in Atlanta...two plate appearances and one run scored after reaching via a walk in the Seminoles' 17-2 victory in game one of the series...two at bats as a defensive replacement in leftfield in the Seminoles' 10-2 win in the second game of the series...the starter in left field in game three amd responded with a perfect three-of-three at the plate with one double, one stolen base, two RBI's and two runs scored...was on base five times in five at bats (three hits and two walks) during the game including twice in the third inning with a single and a walk...ACC TOURNA-MENT: A defensive replacement in left field for Rauri O'Conner in the seventh inning of the Seminoles' victory over Wake Forest in game one of the tournament...one at bat and zero hits...pinch hitter in game two against Miami and struck out to end the game for the Seminoles...got the start in left field in game three against Clemson and did not record a hit in four at-bats...



## Bold italic denotes Career High

NOTES: All-ACC Second-Team in 2007... Has played in 54 games this season, starting 24 straight in center field...finished the regular season as the team's leading hitter in ACC games with a mark of .388 in 28 appearances...finished third in the league in on base percentage (.495) and third in batting in ACC Games Only...has 17 hits in 35 at-bats with runners in scoring position...knocked in a career-high three RBI's in the first game against North Carolina, a mark he later tied agaisnt Maryland in game two...posted two RBI games five times this season...got his first start of the season in game one against Boston College...started the first two games in center field against the Eagles...hit his first home run of the season at home against Florida...recorded three hits twice against North Carolina...set a new career-high with four hits against Maryland in game two...recorded at least one hit in all three games of the ACC Tournament... is currently riding a season-high five game hitting streak...TENNESSEE: Saw action in all three games against the Volunteers and made the most of each of his opportunities...the switch hitting outfielder went 3-for-4 at the plate with a double and four RBI's with all three hits coming with runners on base and in scoring position...went 1-for-1 in game-one with a double, two runs scored and two RBI's...had an at-bat with a strike out in game two...in the series finale went perfect at the plate again (2-for-2) with two RBI's...**UNC ASHEVILLE:** Played in all three games and recorded two walks in five total at-bats...HOFSTRA: Knocked in his fifth RBI of the season on a sacrifice fly to center field in the sixth inning of the game two...FLORIDA: Entered the game in the top of the seventh, pinch ran for pinch hitter Travis Anderson and came around to score on Tony Thomas' two-out triple...remained in the game as the DH while playing in left field in the ninth. APPALACHIAN STATE: Appeared in two games and got a hit in the series finale...went 1-for-2 with a single in the series...NORTH FLORIDA: Was hit by a pitch and scored a run against the Ospreys...SIENA: Played in all three games and went 2-for-2 in the series finale...scored three runs, posted an RBI and drew two walks...stole his first base of the season in game three...INDIANA: Entered game two as a pinch runner in the eighth and came around to score...played left field in the ninth...replaced Ruairi O'Connor (hamstring) in left field in the third in the series finale...went 1-for-3 with a double, a run scored and an RBI... WAKE FOREST: Saw playing time in all three games, making two plate appearances in game one...played both left and right field in games two and three, repsectively...JACKSONVILLE: Pinch ran for Tommy Oravetz in the top of the eighth and was forced out at third on an inning ending double play...BOSTON COLLEGE: Started the first and second games of the series at center...recorded two hits including a double...drew a walk and stole a base...picked up two RBIs...NORTH FLORIDA: Filled in at center in the top of the eighth...did not make an appearance at the plate...DUKE: Played centerfield in the final two games making three plate appearances...went hitless with a walk...FLORIDA: Scored as a pinch runner in the seventh...entered the game in leftfield the following inning...flew out to right in his only plate 2

appearance...NC STATE: Made three appearances including his third start of the season in centerfield in the series finale...had one hit but managed to score three times in the series...came in to play centerfield in the seventh in game one...doubled and scored in the second game as he entered to play centerfield in the third...went hitless in the game three with two walks and a run scored...JACKSONVILLE: Made his second straight start in centerfield...was intentionally walked and hit by a pitch twice in four plate appearances...VIRGINIA TECH: Started all three games of the series at center...hit .600 (6-for-10) in the the three game including his first three hit performance of the season in the series finale...registered his fourth, 2-RBI game on a pairl of singles in game three...tied his career-high for hits in a game with three...went 2-for-2 in game one with two singles, a sacrifice bunt and a walk...FLORIDA: Got his sixth straight start in centerfield...hit his first home run of the season, a solo shot over the fence in right center, tying the game at 2-2 in the bottom of the second...singled in the fifth and stole his fourth base of the season...NORTH CAROLINA: tied a career-high with two three hit games against the Tar Heels...went 3-for-4 in game one with a double and two singles...drove in two runs with the game-winning double in the bottom of the eighth...picked up three more hits in game three with a run and a walk...MIAMI: Started all three games against the Hurricanes in centerfield...went 2-for-10 on the weekend scoring two runs and driving in one run...MARYLAND: Opened the series going 7for-9 after the first two games...collected three hits in five atbats including his second home run of the season...clubbed a career-high four hits in four at bats in the second game against Maryland, scored three runs, drove in three, walked twice and stole two bases...CLEMSON: Continued his hot hitting in league play as he batted .455 (5-for-11) in three games...registered multi-hits in games one and two including his fifth three-hit game since taking over as the staring left fielder on April 8...singled and scored and hit an RBI double in game one...registered hits in his first two at-bats in the second game...walked twice and scored in the series finale. GEORGIA **TECH:** Two hits and four RBI in 10 at bats as the Seminoles swept the three games series against the Yellow Jackets in Atlanta...also walked three times in the three-game set...one RBI in four at bats and two putouts as the Seminoles' starting centerfielder in their game one 17-2 win...one hit, one RBI and one run scored in the Seminoles' 10-2 victory in game two...strong outing in game three at the plate with one hit, two runs scored, two RBI and two walks in the Seminoles' 17-11 win...on base three of four at bats including an RBI double in the Seminoles three run second inning...ACC TOURNAMENT: Hit .400 (four-of-10) with one RBI and one triple while starting all three games for the Seminoles in the ACC Tournament...one hit, one RBI and one run scored in the Seminoles' game one victory over Wake Forest...single, RBI and run in Florida State's game-breaking fiverun fourth inning after trailing 2-0 early...two hits (a single and a triple) in Florida State's game against Miami...his triple in the ninth inning was his first of the season but was stranded as the game ended for Florida State in a loss...one hit in three at bats against Clemson in game three of the tournament...

Date	OPP	<u>GS</u>	<u>AB</u>	<u>R</u>	H	RBI	<u>2B</u>	<u>3B</u>	HR	BB	<u>SB</u>	K
2/2	Tenn		1	2	1	2	1	0	0	0	0	0
2/3	Tenn		1	0	0	0	0	0	0	0	0	1
2/4	Tenn		2	0	2	2	0	0	0	0	0	0
2/9	UNCA		1	0	0	0	0	0	0	1	0	1
2/10	UNCA		0	0	0	0	0	0	0	1	0	0
2/11	UNCA		2	0	0	0	0	0	0	0	0	0
2/16	Hof		0	0	0	0	0	0	0	0	0	0
2/17	Hof		1	0	0	1	0	0	0	0	0	1
2/18	Hof		1	0	0	0	0	0	0	0	0	1
2/20	UF		1	1	0	0	0	0	0	0	0	1
2/24	ASU		1	0	0	0	0	0	0	0	0	0
4/3	UF		1	1	0	0	0	0	0	0	0	0
2/25	ASU		1	0	1	0	0	0	0	0	0	0
2/27	UNF		0	1	0	0	0	0	0	0	0	0

3/2	SIENA		0	1	0	0	0	0	0	1	0	0
3/3	SIENA		0	0	0	0	0	0	0	0	0	0
3/4	SIENA		2	2	2	1	0	0	0	1	1	0
3/10	IU		0	1	0	0	0	0	0	0	0	0
3/11	IU		3	1	1	1	1	0	0	0	0	0
3/16	WF		2	0	0	0	0	0	0	0	0	1
3/17	WF		0	0	0	0	0	0	0	0	0	0
3/18	WF		0	0	0	0	0	0	0	0	0	0
3/21	JU		0	0	0	0	0	0	0	0	0	0
3/23	BC	*	3	1	0	0	0	0	0	1	1	2
3/24	BC	*	3	2	2	2	1	0	0	1	0	1
3/27	UNF		0	0	0	0	0	0	0	0	0	0
3/30	Duke		1	0	0	0	0	0	0	1	0	1
4/1	Duke		1	0	0	0	0	0	0	0	0	1
4/6	NCST		1	0	0	0	0	0	0	0	0	0
4/7	NCST		3	2	1	0	1	0	0	0	0	0
4/8	NCST	*	2	1	0	0	0	0	0	2	0	1
4/10	JU	*	1	0	0	0	0	0	0	1	0	0
4/13	VT	*	2	0	2	0	0	0	0	1	0	0
4/14	VT	*	3	2	1	0	0	0	0	1	1	0
4/15	VT	*	5	0	3	2	0	0	0	0	0	1
4/18	UF	*	4	1	2	1	0	0	1	1	1	1
4/20	UNC	*	4	0	3	3	1	0	0	0	1	1
4/21	UNC	*	2	0	0	0	0	0	0	1	0	0
4/22	UNC	*	4	1	3	0	0	0	0	1	0	0
4/27	UM	*	3	1	1	1	0	0	0	1	0	1
4/28	UM	*	4	1	0	0	0	0	0	0	0	2
4/29	UM	*	3	0	1	0	1	0	0	0	0	1
5/4	MD	*	5	2	3	1	0	0	1	0	0	0
5/5	MD	*	4	3	4	3	1	0	0	2	2	0
5/6	MD	*	4	0	0	0	0	0	0	0	0	2
5/11	CU	*	5	2	2	1	1	0	0	0	0	0
5/12	CU	*	4	0	3	1	0	0	0	0	0	1
5/13	CU	*	2	1	0	0	0	0	0	2	0	1
5/17	GT	*	4	0	0	1	0	0	0	0	0	3
5/18	GT	*	4	1	1	1	0	0	0	1	0	1
5/19	GT	*	2	2	1	2	1	0	0	2	0	1
5/23	WF	*	3	1	1	1	0	0	0	1	0	0
5/25	UM	*	4	0	2	0	0	1	0	0	0	1
5/26	CU	*	3	0	1	0	0	0	0	0	1	0



41 gms: .302 (42/139), 4 HR, 33 RBI, 13 2B, 28 R, .496 SLG ACC: 16 gms: .328 (20/61), 2 HR, 14 RBI, 7 2B, 10 R 2007 HIGHS: AB-5; *R-2 (tied)*; *H-4 (tied)*; RBI-3(tied); BB-2; K-2; 2*B-3* 

## Bold italic denotes Career High

NOTES: Named to the Brooks Wallace Award Watch List...has appeared in 41 games this season, starting all but one...suffered a tear to the PCL (posterior cruciate ligament) of his right knee on a diving attempt in left field in the series finale against Virginia Tech...returned to the starting line-up in game one of the Clemson series starting as the DH after missing 10 games...reaggravated his his right knee injury in his third at-bat against the Tigers...returned to action in a pinch hitting role in the third game of the ACC Tournament...30 starts in left field and nine as the designated hitter...has hit in the number five spot in 37 games this season...hit home runs in back-to-back games (NCSU - 4/8 and JU - 4/10) ... registered his first three-hit game of the season in the series finale against Hofstra...hit safely in seven consecutive games (2/16 - 2/25)...has 13 multi-hit games in 2007...had the game-winning RBI in game three against Wake Forest...tied his career-high for hits with four against Boston College...set a career-high with three doubles in game one...went a perfect 4for-4 and 3-for-3 in games one and three, respectively against BC...TENNESSEE: Recorded his first hit of the season in gametwo of the series...went 2-for-11 with a double, two runs scored, one RBI and a walk against the Volunteers... UNC ASHEVILLE: Matched his season hit total in the first game against the Bulldogs going 2-for-3...posted season-highs in RBIs (3) and runs scored (2)...hit .375 for the series with three hits in eight at-bats...scored four times while driving in four runs...HOFSTRA: Had a terrific series batting .667 (6-for-9) with three doubles, three runs scored and two RBI's...registered two of his three multi-hit games of the season in the series...went a perfect 3-for-3 in game three...FLORIDA: Went 2-for-5 with two singles, a pair of RBI's and a run scored...got back-to-back hits against the Gators in the first and second innings driving in a run each time...APPALACHIAN STATE: Had two hits in the series opener and finale, totaling five hits for the series, including a double and his first home run of the season...scored three runs and had three RBI's in the series raising his batting average to .439 (18-41)...NORTH FLORIDA: Recorded two RBI's against the Ospreys drawing a bases loaded walk and a sacrifice fly...SIENA: Started all three games, two in left field and one as the DH...registered a hit, scored a run and drew a walk in the series...INDIANA: Played all three games against the Hoosiers as the starting designated hitter...did not record a hit in a series for the first time all season...registered an RBI in the bottom of the first in the game three...WAKE FOREST: Started as the designated hitter in game one and in left field in games two and three...collected two hits on the weekend both for doubles as he drove in two runs each time...gave the Seminoles the lead for good with his 2-RBI double in the sixth in series finale...JACKSONVILLE: Went hitless in four at-bats, while drawing a base-on-ball in the third. BOSTON COL-LEGE: Started all three games at left field...tied his career-high with four hits and set a new career-high with three doubles in game one...was one single short of the cycle in game three...hit a three-run home run in the seventh inning of game three...went 4-for-4 in game one and 3-for-3 in game three...recorded four RBIs, seven hits and four doubles for the whole series...NORTH

of the season...had an RBI single in the first, a double in the second and single up the middle in the fourth...had a hit and an RBI in game three..FLORIDA: Had two hits and scored twice against the Gators...had a single through the left side in the third that led to a run...doubled off the wall in right in the seventh for his second hit of the ball game...NC STATE: Picked up a pair of singles and scored twice in game one...had a big outing in game three...hit a two-run homer in the sixth to kick off a five-run inning that would give the 'Noles the lead...JACKSONVILLE: Hit a two-run homer in the third, his second home run in as many games...registered his fourth, 3-RBI game of the season...VIRGINIA **TECH:** Recorded a good outing against the Hokies...picked up two runs and three hits for the series...produced two RBI's in game three...single twice and scored in game one...registered an RBI single in the third in game three and drove in the second run of the game on a hit-by-pitch...CLEMSON: Made his return to the starting line-up in game one as the starting DH after missing 10 games due to injury...went 0-for-2 with a walk. GEORGIA TECH: Did not play in any of the three games in Atlanta in the Seminoles' regular season sweep over the Yellow Jackets...ACC **TOURNAMENT:** Pinch hit and popped out in his only at bat in game three against Clemson...pinch hit for Brandon Reichert in the top of the eighth and stayed in the game to play first base in the bottom of the eighth...was his first at-bat since May 11 against Clemson and the first time in the field since April 15 against Virginia Tech...

Date 2/2 2/3 2/4 2/9 2/10 2/11 2/16 2/17 2/18 2/20 2/23 2/24 2/25 2/27 3/2 3/3 3/4 3/9 3/10 3/11 3/16 3/17 3/18 3/21 3/23 3/24 3/25 3/27 3/30 3/31 4/1 4/3 4/6	OPP Tenn Tenn UNCA UNCA Hof Hof UF ASU ASU UNF SIENA SIENA SIENA SIENA UNF SIENA SIENA UU U WF WF JU BC BC UNF Duke Duke UF ST NCST	* * * * * * * * * * * * * * * * * * * *	<u>AB</u> 4 3 4 3 3 2 4 2 3 5 4 1 3 2 3 4 3 4 5 3 5 3 3 4 4 3 3 2 4 3 5 4 4 5	$\underline{R}$ 0 1 1 2 1 1 1 1 1 0 1 2 0 1 0 0 0 0 0 0	$\underline{H}_{0}$ 1 1 2 1 0 2 1 3 2 2 1 2 0 0 0 1 0 0 1 0 1 0 4 0 3 0 3 0 1 2 2 0	$\begin{array}{c} \underline{RBI} \\ 0 \\ 0 \\ 1 \\ 3 \\ 1 \\ 0 \\ 1 \\ 2 \\ 0 \\ 0 \\ 0 \\ 1 \\ 2 \\ 0 \\ 0 \\ 0 \\ 0 \\ 1 \\ 2 \\ 0 \\ 1 \\ 0 \\ 3 \\ 0 \\ 1 \\ 0 \\ 1 \\ 0 \\ 1 \\ 0 \\ 1 \\ 0 \\ 0$	$\begin{array}{c} \underline{2B} \\ 0 \\ 0 \\ 1 \\ 0 \\ 0 \\ 1 \\ 1 \\ 0 \\ 0 \\ 1 \\ 0 \\ 0$	$\begin{array}{c} 3B\\ 0\\ 0\\ 0\\ 0\\ 0\\ 0\\ 0\\ 0\\ 0\\ 0\\ 0\\ 0\\ 0\\$	HR 0 0 0 0 0 0 0 0 0 0 0 0 0 0 0 0 0 0 0	<u>BB</u> 0101021010111000000010012010110	<u>SB</u> 000000000000000000000000000000000000	$\underline{K} 1 1 0 0 0 0 0 0 0 1 0 1 1 1 0 0 0 1 0 2 1 1 0 0 1 0 0 0 0$
			•	-		-		-		0		
				-								
			-									
4/6 4/7	NCST	*	4 5	2	2	0	0	0	0	0	0	0
4/8	NCST	*	5	1	2	2	0	0	1	0	Õ	0
4/10	JU	*	2	1	1	3	0	0	1	1	0	0
4/13	VT	*	5	2	2	0	0	0	0	0	0	0
4/14	VT	*	4	0	0	0	0	0	0	0	0	0
4/15	VT	*	3	0	1	2	0	0	0	0	0	0
5/11	CU	*	2	0	0	0	0	0	0	1	0	0
5/26	CU		1	0	0	0	0	0	0	0	0	0



Bold italic denotes Career High

NOTES: All-ACC First-Team in 2007...Has started all 58 games at shortstop in 2007 hitting from the lehdoff spot in the first six...had a careerhigh 16-game hitting streak come to an end in game two against Clemson...recorded multi-hit games in 31 of 58 games this season, second most on the team...collected five hits in game two against Maryland becoming the first Seminole with five hits in a game since 2003...has three triples on the season...has scored at least one run in 40 of 58 games and went seven straight games of scoring a run (3/18 - 3/ 30)...went 12 straight games to start the season without committing an error and topped that with a 16-game errorless streak (3/3 - 4/1) - has committed just seven errors all season long...in the series finale against Tennessee, was recognized by the NCAA as the nation's toughest batter to strikeout in 2006...has struck out just 19 times in 2007...is third on the team in RBI's with 53...has successfully advanced runners 100 of 165 times at the plate, leads the team in that category...has a team-high 17 sacrifices on the year, tied for the third most in a single season...has turned 41 double plays on the season including 32 with teammate Tony Thomas, Jr....TENNESSEE: Registered his first hit as a member of the Garnet & Gold in his third at-bat of game one...went 2-for-5 in his Seminole debut with a triple and two RBIs...reached base five times in six plate appearance in the series finale...hit .500 (2-for-4) with a season-high three RBI's and four runs scored... UNC ASHEVILLE: Hit .417 (5-for-12) against the Bulldogs crossing the plate seven times in the series...went 3-for-5 in game one, scoring three times while driving in one...HOFSTRA: Moved to the number two whole in the batting order and hit .600 (6-for-10) with a double, triple, five RBI's and four runs scored...posted his second three hit game of the season in game one, tying his career-high with three runs batted in...FLORIDA: Recorded a pair of singles and an RBI and has now registered multi-hits in four of his last five games... APPALACHIAN STATE: Made two huge defensive plays in game one of the series including a spectacular on the run, over the shoulder catch in the top of the ninth with one out and the bases loaded...hit his third triple of the season in that game...NORTH **FLORIDA:** Scored two runs, walked twice and knocked in a run against the Ospreys...SIENA: Hit .714 in the series (5-for-7) driving in seven runs, while scoring three times...drove in a career-high five RBI's in the series finale...drew six walks in the series and zero strikeouts...INDIANA: Played flawless at shortstop in all three games as the starter converting on all nine opportunities...hit .333 (3-for-9) for the series with three RBI's. two runs, two walks, a sacrifice fly and a sacrifice bunt...recorded his eighth multi-RBI game of the season with two in game one...WAKE FOREST: Hit .400 for the series and was just one of two Seminole hitters to record at least one hit in all three ball games...led the team in RBI's (4), walks (3) and stole bases (2-for-2) while laying down two sacrifice bunts, one in game two and one in game three, which both led to a run...registered the game-winning RBI with a single in the sixth inning of game two...played a fantastic shortstop over the weekend converting on all 20 opportunities while he helped turn all three of the Seminoles' defensive double plays...JACKSONVILLE: Registered two walks, a run scored and his team-leading sixth sacrifice bunt of the season...laid down a sac-bunt in the top of the first which led to a run scoring single by Posey. BOSTON COLLEGE: Started all three games at shortstop...registered hits in all three games including multiple hits in the first two...finished the series hitting .333 (5-for-15)...recorded his

third 3-RBI game of the season in game two...scored three runs in the series...NORTH FLORIDA: Started at shortstop...picked up a single to left field in the fourth...tied a season-high with three walks...stole second in the fifth...scored twice...DUKE: Batted .467 (7/15) against the Blue Devils...had three hits, three runs and one stolen base in series opener...scored a run in each of the first three innings in game one...got a hit in all three games in the first inning including a two-run home run in the series finale for his first home run as a Seminole...was perfect in the field at short in 19 chances ... FLORIDA: Picked up a pair of hits and a pair of runs as the 'Noles starting shortstop...hit a single up the middle and scored on a Buster Posey home run in the first...registered a hit to right field in the eighth...NC STATE: Had three hits in three starts against the Wolfpack...recorded his ninth stolen base of the season...posted a pair of singles and his team leading seventh sacrifice bunt of the season in the first game...walked and stole a base in game two...registered a hit in the series finale...JACKSONVILLE: Connected on his second home run of the season in the third, a two-run shot off the scoreboard in left field...VIRGINIA TECH: Had an excellent weekend against the Hokies...picked up five hits and four runs in 13 plate appearances...recorded an RBI single in game one...gave the Seminoles a 1-0 lead as he singled and scored in the first in the middle game...went 2-for-3 with a double, single, two runs and two walks in the series finale...FLORIDA: Went 1-for-3 with a two-out RBI single in the bottom of the fourth...walked and executed his team leading eighth sacrifice bunt of the season in the first...was perfect in eight fielding chances while making an amazing backhanded play in the hole at third to throw out the runner at first to end a Gator threat in the fifth...NORTH CAROLINA: Hit .400 (4-for-10) against the Tar Heels collecting a hit in each game to extend his hitting steak to a season-high nine games...executed a sacrifce bunt in each game...singled and scored in game one adding a sacrifice and a walk...collected two hits including a double in game two...drove in the first run of the game on a groundout in the first inning...drove in a run in the first inning on a single in game three...MIAMI: Hit .333 (4-for-12) and drove in three runs in the series...extended hit streak to 12 games...hit the game-winning home run in the top of the ninth in game one to cap a four-run come-frombehind victory, his second home run in ACC play...laid down a sacrifice bunt in game one to extend his consecutive games with a sacrifice to five games; a streak which was snapped in game two...was walked three times to up his team leading total to 34...MARYLAND: Carded nine hits in thirteen at bats against the Terrapins (.692) including a career day in game two...registered five hits in seven at-bats becoming the first Seminole since April 20, 2003 to record five hits in a ball game...notched hits in his first four at-bats...collected two doubles, two RBI's and scored four times in the second game of the series...went 2-for-3 in game three and drove in FSU's second run of the game on an RBI single to right...recorded his team leading 16th sacrifice of the season, fourth most in a single season...CLEMSON: Hit .308 for the series with multihits in games one and three...went 2-for-4 with two singles, two RBI's and his team leading 14th sacrifice bunt of the season in the top of the fifth...registered two hits in the series finale including a double in the seventh. GEORGIA TECH: Batted .313 with five hits in 16 at bats in helping the Seminoles' sweep the Yellow Jackets in a three-game set in Atlanta for the first time in school history...scored six runs and was on base nine times with either a hit (six) of via a walk (three) during the Thursday-Saturday series...zero errors in 13 chances for a perfect 1.000 fielding percentage...two-for-five with three runs scored in the Seminoles' game one victory over the Yellow Jackets...two-for six with one RBI and one run scored in the Seminoles' game-two 10-2 victory...first inning double scored Tony Thomas, Jr., to begin the Seminoles' march to the win...one hit in five at bats with two runs scored and one RBI in the Seminoles' game three 17-11 win...ACC TOURNAMENT: Hit .231 with three hits in 13 at with two RBIs as a starter in all three games of the ACC Tournament for the Seminoles...team-leading three hits in five at bats, one run scored and one RBI in the Seminoles' tournament opening win over Wake Forest...on base four times in five at bats including a single and an RBI in Florida State's game-opening five-run fourth inning...also recorded a single and a run scored in Florida State's fourrun eighth to ice the win...hitless in four at bats but had one RBI in the Seminoles' game against Miami...drove home Tony Thomas, Jr., in the first inning on an infield groundout to put Florida State up 1-0 on the Hurricanes...went hitless in four at-bats in the third game against

Clemson...

Date	<u>OPP</u>	GS	AB	<u>R</u>	<u>H</u>	RBI	<u>2B</u>	<u>3B</u>	HR	BB	<u>SB</u>	K
2/2	Tenn	*	5	0	2	2	0	1	0	0	0	1
2/3	Tenn	*	4	0	0	0	0	0	0	0	0	0
2/4	Tenn	*	4	4	2	3	1	0	0	1	0	0
2/9		*	5	3	3					1		
	UNCA					1	0	0	0		0	0
2/10	UNCA	*	3	2	0	0	0	0	0	1	0	1
2/11	UNCA	*	4	2	2	2	0	0	0	0	0	1
2/16	Hof	*	4	2	3	3	1	0	0	1	0	0
2/17	Hof	*	2	1	2	2	0	1	0	0	0	0
2/18		*	4	1	1	0	0	0	0	1	0	0
	Hof	*										
2/20	UF		6	0	2	1	0	0	0	0	0	1
2/23	ASU	*	4	2	2	1	0	1	0	1	1	0
2/24	ASU	*	5	0	0	0	0	0	0	0	0	0
2/25	ASU	*	4	0	0	0	0	0	0	1	0	0
2/27	UNF	*	3	2	Ō	1	0	0	0	2	0	0
		*										
3/2	SIENA		3	0	1	0	0	0	0	1	0	0
3/3	SIENA	*	2	1	2	2	0	0	0	3	1	0
3/4	SIENA	*	2	2	2	5	1	0	0	2	1	0
3/9	IU	*	3	1	2	2	0	0	0	0	0	0
3/10	IU	*	4	0	1	1	1	0	0	1	0	0
3/11	IU	*	2	1	0	0	0	Õ	Õ	1	0	0
		*										
3/16	WF		4	1	1	1	0	0	0	2	0	0
3/17	WF	*	3	0	1	1	0	0	0	0	2	1
3/18	WF	*	3	2	2	2	0	0	0	1	0	0
3/21	JU	*	2	1	0	0	0	0	0	2	0	0
3/23	BC	*	5	1	2	0	0	0	0	0	0	1
3/24	BC	*	5	1	2	3	1	Õ	Õ	0	0	0
		*										
3/25	BC		5	1	1	0	0	0	0	0	0	0
3/27	UNF	*	2	2	1	0	0	0	0	3	1	0
3/30	Duke	*	6	3	3	0	0	0	0	0	1	1
3/31	Duke	*	4	0	2	0	1	0	0	0	1	0
4/1	Duke	*	5	1	2	2	0	0	1	0	0	0
4/3	UF	*	5	2	2	0	Õ	Õ	0	1	0	1
		*										
4/6	NCST		4	0	2	0	0	0	0	0	0	1
4/7	NCST	*	4	0	0	0	0	0	0	1	1	1
4/8	NCST	*	5	0	1	0	0	0	0	0	0	0
4/10	JU	*	5	1	1	2	0	0	1	0	0	0
4/12	VT	*	5	1	1	1	0	0	0	0	0	1
4/13	VT	*	5	1	2	0	0	0	0	0	0	0
4/14	VT	*	3	2	2	0	1	0	0	2	0	0
		*										
4/18	UF		3	0	1	1	0	0	0	1	0	0
4/20	UNC	*	2	1	1	0	0	0	0	1	0	0
4/21	UNC	*	3	1	2	1	1	0	0	0	0	0
4/22	UNC	*	5	2	1	1	0	0	0	0	0	1
4/27	UM	*	3	1	1	1	0	0	1	1	0	0
4/28	UM	*	4	2	2	2	0	0	0	2	0	0
4/29	UM	*	5	0	1	0	0	0	0	0	0	1
		*								2		
5/4	MD		3	1	2	0	0	0	0		0	0
5/5	MD	*	7	4	5	2	2	0	0	0	0	0
5/6	MD	*	3	0	2	1	0	0	0	0	0	1
5/11	CU	*	4	1	2	2	0	0	0	0	0	1
5/12	CU	*	4	0	0	0	0	0	0	1	0	0
5/12	CU	*	5	1	2	0	1	0	0	0	0	0
		*								2		
5/17	GT		5	3	2	0	0	0	0	2	1	1
5/18	GT	*	6	1	2	1	1	0	0	0	0	1
5/19	GT	*	5	2	1	1	0	0	0	1	0	0
5/23	WF	*	5	1	3	1	0	0	0	0	0	1
5/25	UM	*	4	0	0	1	0	0	0	0	0	0
5/26	CU	*	4	Õ	Õ	0	0	0	0	0	0	0
5,20			•	0	0	5	5	5	5	5	5	0



43 gms: .299 (29/97), 22 RBI, 18 R, 10 2B, .433 SLG% ACC: 18 gms: .250 (9/36), 9 RBI, 3 2B, .417 SLG% 2007 HIGHS: *AB-6*; *R-2 (tied)*; *H-3 (tied)*; RBI-3; BB-2 (tied); K-1; *2B-2 (tied)*; *Bold italic denotes Career High* 

NOTES: Made his way back in the starting line-up against Boston College after missing two weeks with an aggrevated hamstring...has played and started in every outfield position so far this season...served as the backup catcher in the Appalachian State series and appeared behind the plate in two games...at one stretch collected at least one RBI in five straight games...surpassed his career-high for RBI's in a season driving in three against Maryland, currently sits with 22 RBI's on the year...hit his first home run of the season and third of his career with a solo shot against Maryland...TENNESSEE: Started in center field in all three games...hit .500 for the series (4-for-8)...had his best outing in game three going 3-for-4 at the plate with two RBI's and two runs scored... UNC ASHEVILLE: Started at every outfield spot in the three-game set and hit .273 (3-for-11)...began the series with a bang going 2-for-4 at the plate with three RBI's, two doubles and a run scored...recorded his third mult-RBI game of the season in the series finale knocking in a pair of runs with a double in the bottom of the first...HOFSTRA: Started in two of three games in the series, one in left field and the other as the DH...got a hit in all three games and recorded his fourth multi-RBI game of the season in game one...FLORIDA: Started the game as the DH and saw an at-bat...APPALACHIAN STATE: Started as the designated hitter in two of the three games...went 2-for-7 in the series with two runs scored and an RBI...walked three times and stole his first base of the season in game one...saw action at catcher for the first time this season in two of the three games...NORTH FLORIDA: Started as the designated hitter, recording a hit and a walk...SIENA: Appeared in two games, starting the the series finale at DH, walked once and scored a run...INDIANA: Started all three games in left field and registered a hit in each game...went 4-for-7 in the series with two doubles and two runs scored...left in the third inning of game three with an aggrevated hamstring...is listed day-to-day. BOSTON COLLEGE: Started first and third games of the series at DH...recorded an RBI in game one...had a double and an RBI in the series finale...it was his first start in two weeks after being sidelined due to injury...NORTH FLORIDA: Started at DH...recorded two hits and one RBI through four at-bats...DUKE: Started games one and two at DH...pinch hit in final game of the series...picked up an RBI in five at-bats...reached on catcher's interference in game three...FLORIDA: Came in to pinch hit in the third, stayed in until the 7th playing left field...made two plate appearances...NC **STATE:** Made a plate appearance in game one...**JACKSONVILLE:** Entered the game in the top of the ninth and played right field...VIRGINIA TECH: Entered the game in right field in the seventh and made a plate appearance in the eighth inning of game one...FLORIDA: Pinch hit in the ninth grounding out to the pitcher...MIAMI: Started games one and three in leftfield...went 2-for-3 in game one including a double, but failed to notch a hit in his other three at bats during the series...MARYLAND: Started games one and two of the series against the Terrapins...smashed his first home run since 2005 in the series opener...went 2-for-6 in the second game of the series, scored two runs and stole a base...CLEMSON: Appeared in

all three games...hit a sacrifice fly RBI in game one...had an atbat in the series finale. GEORGIA TECH: Outstanding weekend series against the Yellow Jackets with three hits in six at bats for a .500 batting average...one double, two RBI and two walks in a very active series...started in left field in game one and responded with one hit, one RBI and two runs scored...one hit and one RBI in three at bats during the Seminoles' game two victory over the Yellow Jackets..his hit was a double -- his 10th of the season in the Seminoles' half of the third inning...two at bats, one hit and one RBI in a reserve role for Jack Rye in right field...played the final four innings of the game in right and scored the Seminoles' final run of the game after a single in the top of the ninth inning...ACC TOURNAMENT: Hit .167 (one-forsix) and played in two of the Seminoles' three games in the ACC Tournament...singled and scored a run during the Seminoles' game-breaking five-run fourth inning...hitless in three at-bats as the Seminoles' starter in left field against Miami in game two of the tournament...

_				_								
<u>Date</u>	<u> 0PP</u>	<u>GS</u>	<u>AB</u>	<u>R</u>	H	RBI	<u>2B</u>	<u>3B</u>	HR	BB	<u>SB</u>	<u>K</u>
2/2	Tenn	*	2	0	1	0	0	0	0	1	0	1
2/3	Tenn	*	2	0	0	0	0	0	0	0	0	1
2/4	Tenn	*	4	2	3	2	0	0	0	0	0	0
2/9	UNCA	*	4	1	2	3	2	0	0	0	0	0
2/10	UNCA	*	5	1	0	1	0	0	0	0	0	1
2/11	UNCA		2	1	1	2	1	0	0	1	0	0
2/16	Hof	*	4	Ō	1	2	0	Ō	0	0	Ō	1
2/17	Hof		2	1	1	0	1	Õ	Õ	Õ	Õ	0 0
2/18	Hof	*	3	0	1	1	0	Õ	Õ	Õ	Õ	Õ
2/20	UF	*	1	Õ	0	0	Õ	Õ	Õ	Õ	Õ	1
2/23	ASU	*	3	1	1	Õ	Õ	Õ	Õ	1	1	0
2/24	ASU		1	0	1	1	1	õ	Õ	ò	0	Ő
2/25	ASU	*	3	1	ò	0 0	0	õ	Õ	2	Õ	1
2/27	UNF	*	3	0	1	Ő	Ö	0	0	1	Ő	0
3/2	SIENA		1	0	0	Ő	Ö	0	0	0	Ő	Ő
3/4	SIENA		1	1	0	0	0	Ö	Ő	1	õ	Ő
3/9	IU	*	3	1	1	õ	Õ	õ	Õ	1	Õ	Ő
3/10	IU	*	3	1	2	Õ	1	Õ	Õ	1	1	Õ
3/11	IU	*	1	0	1	0	1	Õ	0	0	0	Õ
3/23	BC	*	4	Õ	0	1	0	Õ	Õ	Õ	Õ	Õ
3/25	BC	*	2	Õ	1	1	1	Õ	Õ	Õ	Õ	Õ
3/27	UNF	*	4	Õ	2	1	0	Õ	Õ	Õ	Õ	Õ
3/30	Duke	*	2	Õ	0	1	Õ	Õ	Õ	Õ	Õ	1
3/31	Duke	*	3	Õ	Õ	0	Õ	Õ	Õ	Õ	Õ	1
4/1	Duke		Ō	Ō	Ō	Ō	Ō	0	0	0	Ō	Ó
4/3	UF		2	Ō	Ō	0	Ō	Ō	Ō	0	Ō	1
4/6	NCST		1	Ō	Ō	Ō	Ō	Ō	0	0	Ō	1
4/10	JU		0	0	0	0	0	0	0	0	0	0
4/13	VT		1	0	0	0	0	0	0	0	0	1
4/18	UF		1	0	0	0	0	0	0	0	0	0
4/27	UM	*	3	0	2	0	1	0	0	0	0	0
4/28	UM		1	0	0	0	0	0	0	0	0	1
4/29	UM	*	2	0	0	0	0	0	0	0	0	1
5/4	MD	*	4	1	1	2	0	0	1	0	0	1
5/5	MD	*	6	2	2	1	0	0	0	0	1	0
5/11	CU		0	0	0	1	0	0	0	0	0	0
5/12	CU		0	0	0	0	0	0	0	0	0	0
5/13	CU		1	0	0	0	0	0	0	0	0	0
5/17	GT	*	1	2	1	1	0	0	0	2	0	0
5/18	GT	*	3	0	1	1	1	0	0	0	0	1
5/19	GT		2	1	1	0	0	0	0	0	0	0
5/23	WF	*	3	1	1	0	0	0	0	0	0	0
F / 2 F	1 1 4 4		h	~	~	^	^	^	^	•	0	

5/25

UM

0 0 0

0 0

0

0




2007 HIGHS: AB-4 (tied); R-2 (tied); H-2; RBI-2 (tied); BB-2; K-

## Bold italic denotes Career High

NOTES: Has appeared in 49 games this season, starting as the designated hitter in nine...hit his first collegiate home run vs. Duke...has reached base four times in 16 at-bats in leading off an inning...posted career-highs in runs and hits against Siena...tied his career-high for hits against Wake Forest...leads the team with four pinch hits on the season...has played at second and third base this year...TENNESSEE: Started the season opener as the designated hitter...was 1-for-4 in the series with an RBI...recorded his first RBI of the season in game three with a single to right field in the bottom of the sixth...UNCASHEVILLE: Played in all three games, starting in game one as the designated hitter...went 1-for-4 in the series with a hit and a run scored in game one...HOFSTRA: Saw action in all three games scoring a run and walking twice in game two, while posting his third hit of the season in the series finale...FLORIDA: Entered the game in the bottom of the third as the DH and went 1-for-2 with a single to right center in the fifth...APPALACHIAN **STATE:** Played in two games in the series and started as the designated hitter in game two...collected his first double of the season in game two going 1-for-3 with a run scored and two RBI's...NORTH FLORIDA: Entered the ball game in the eighth and played second base...SIENA: Appeared in all three games, scoring at least one run in each contest...posted career-highs in runs (2) and hits (2) in game one as he collected back-to-back hits in the seventh and eighth innings...WAKE FOREST: Played in two games...made three plate appearances and went 2-for-3 including a perfect 2-for-2 day on Sunday...scored a run and drove in a run during FSU's six-run eighth inning in the series finale...came into the game as the new designated hitter both times...JACKSONVILLE: Earned his fourth start of the season as the Seminoles' designated hitter...registered a walk in four plate appearances. BOSTONCOLLEGE: Picked up fifth career start at third in series opener...pinch hit in the eighth inning of game two and appeared as the DH in the seventh inning of game three...recorded one hit and one walk for the series...DUKE: Appeared in all three games...started game three at DH...hit his first collegiate homerun...led off the top of the ninth in game two with a solo shot to right center...hit an RBI double in the seventh in game one...had a career-high four plate appearances in one game...FLORIDA: Registered a pinch hit RBI double in the seventh...leads the team with four pinch hits on the season...NC STATE: Had a good outing in game one...came in at DH in the seventh and drilled a single to right field, picking up 2 RBI's...scored two batters later on a double...had a plate appearance in game two...JACKSONVILLE: Saw an at-bat in the seventh as the new designated hitter...VIRGINIA TECH: Made three plate appearances recorded a hit and was hit by a pitch, his fifth HBP this season...scored on an RBI single by Mark Gildea in the eighth inning of game three...NORTH CAROLINA: Started as the DH in games two and three of the series...went hitless in nine plate appearances...executed a sacrifice bunt in game one, was hit by a pitch in game two and walked in the series finale. MIAMI: Entered all three games as the substitute designated hitter...made two plate appearances in game one, reached base on his sixth hit-by-pitch of the season in the eight inning and grounded out to second base in the ninth...in the last two games of the series, Oravetz earned base hits in both late game at bats...MARYLAND: Appeared in all three games as a substitute...made pinch hit at bats in games one and three but failed to reach base...entered game two in the bottom of the sixth as a defensive substitute...doubled down the right field line in the eighth to score two runs and picked up a walk in the ninth inning...hit a groundball that bounced over the glove of the Terrapin third baseman scoring Posey

for the game-winner...CLEMSON: Registered three plate appearances, one in each game...each time entering the game as the new designated hitter. GEORGIA TECH: Two hits in eight at bats while appearing in all three games of the Seminoles' weekend sweep of the Yellow Jackets...in the staring line-up as the designated hitter in Florida State's game-three victory...entered game one as a pinch hitter and stayed in the designated hitter hole...one hit in two at bats with his hit (a single) coming as a pinch hitter for Travis Anderson in the Seminole sixth inning of game two...a starer with one hit, two runs scored and two RBI in four at bats in game three...what proved to be the game-winning RBI in the second inning with a single to score Ohmed Danseh with the Seminoles' first run of the day...on base twice in the Seminoles third inning on a walk and his seventh hit by pitch of the season...ACC TOURNAMENT: Played in all three of the Seminoles' ACC Tournament games as he was the starting designated hitter in game three against Clemson...came off the bench in the designated hitters spot to earn a sacrifice fly RBI as part of the Seminoles' four-run eighth inning in their 11-2 win over Wake Forest in the first game of the tournament...struck out in his only at-bat in the ninth inning of the Seminoles' loss to Miami...started as the DH in game three and had zero hits in three at bats in the Seminoles' third game of the tournament against Clemson...

<u>Date</u> 2/2	<u>OPP</u> Tenn	<u>GS</u> *	<u>AB</u> 2	<u>R</u> 0	<u>Н</u> 0	<u>RBI</u> 0	<u>2B</u> 0	<u>3B</u> 0	<u>HR</u> 0	<u>BB</u> 0	<u>SB</u> 0	<u>к</u> 0
2/4	Tenn		2	0	1	1	0	0	0	0	0	1
2/9	UNCA	*	1	1	1	0	Õ	Õ	Õ	1	0	0
2/10	UNCA		1	0	0	0	0	Õ	Õ	0	0	0
2/11	UNCA		2	0	0	0	0	0	0	0	0	1
2/16	Hof		1	õ	õ	Õ	Õ	Õ	Õ	Õ	0	0
2/17	Hof		1	1	õ	Õ	Õ	Õ	Õ	2	0	Õ
2/18	Hof		2	0	1	0	0	0	0	0	0	0
2/20	UF		2	0	1	0	õ	õ	õ	0	0	1
2/24	ASU	*	3	1		2	1	Õ	Õ	Õ	0	2
2/25	ASU		1	0	0	0	0	0	0	0	0	0
2/27	UNF			Õ	õ	Õ	Õ	Õ	Õ	Õ	0	Õ
3/2	SIENA		2	2	2	1	0	Õ	Õ	Õ	0	0
3/3	SIENA		0	1	0	0	0	0	0	1	0	0
3/4	SIENA		0	1	0	1	0	Õ	Õ	1	0	0
3/17	WF		1	0	Õ	0	0	Õ	Õ	0	0	0
3/18	WF		2	1	2	1	0	0	0	0	0	0
3/21	JU	*	3	0	0	0	Õ	Õ	Õ	1	Õ	1
3/23	BC	*	3	0	1	0	0	0	0	0	0	2
3/24	BC		0	0	0	0	0	0	0	1	0	0
3/25	BC		2	0	1	0	0	0	0	1	0	0
3/30	Duke		2	1	1	1	1	0	0	0	0	0
3/31	Duke		1	1	1	1	0	0	1	0	0	0
4/1	Duke	*	4	0	0	0	0	0	0	0	0	1
4/3	UF		1	0	1	1	1	0	0	0	0	0
4/6	NCST		1	1	1	2	0	0	0	0	0	0
4/7	NCST		1	0	0	0	0	0	0	0	0	1
4/10	JU		1	0	0	0	0	0	0	0	0	0
4/13	VT		1	0	0	0	0	0	0	0	0	0
4/14	VT		1	0	1	0	0	0	0	0	0	0
4/15	VT		0	1	0	0	0	0	0	0	0	0
4/20	UNC		1	0	0	0	0	0	0	0	0	0
4/21	UNC	*	1	0	0	0	0	0	0	0	0	0
4/22	UNC	*	4	0	0	0	0	0	0	1	0	1
4/27	UM		1	0	0	0	0	0	0	0	0	0
4/28	UM		1	0	1	0	0	0	0	0	0	0
4/29	UM		1	0	1	0	0	0	0	0	0	0
5/4	MD		1	0	0	0	0	0	0	0	0	0
5/5	MD		1	1	1	2	1	0	0	1	0	0
5/6	MD		1	0	0	0	0	0	0	0	0	0
5/11	CU		1	0	0	0	0	0	0	0	0	0
5/12	CU		1	0	0	0	0	0	0	0	0	0
5/13	CU		1	0	0	0	0	0	0	0	0	0
5/17	GT		2	0	0	0	0	0	0	0	0	0
5/18	GT	*	2	0	1	0	0	0	0	0	0	0
5/19	GT	*	4	2	1	2	0	0	0	1	0	0
5/23	WF		0	0	0	1	0	0	0	0	0	0
5/25	UM	÷	1	0	0	0	0	0	0	0	0	1
5/26	CU		3	0	0	0	0	0	0	0	0	2



## Bold italic denotes Career High

NOTES: All-ACC First-Team in 2007...1st team All-American by Collegiate Baseball...semifinalist for the 2007 Coleman Company - Johnny Bench Award...ranks seventh in the ACC in hitting (.375), tied for second with 20 doubles, third in hits (87) and RBI's (61) and fourth in runs scored with 62...named ACC Player of the Week for his performance against Virginia Tech and Jacksonville...hit his first career grand slam in game two against Miami en route to driving in a career-high seven RBI's...started behind the plate in all 58 games this season...made the transition from a shortstop to a catcher as a sophomore...has registered a hit in 48 of 58 games, while recording multi-hits in 30 games...had a streak of at least one RBI in nine straight games (2/4 - 2/23)...his seven RBI's against Miami in the second game of the series is a team high on the year...had four RBI's against Wake Forest in game one of the ACC Tournament...is tied for second on the team with four 3-RBI games this year...posted a career-best 15-game hitting streak this season (2/4 - 3/4)...leads the team in RBI's with 61 surpassing last seasons RBI total of 48 as a freshman...has successfully advanced runners 96 times out of 163 opportunities at the plate, good for second on the team...had a streak of 37 straight games without committing an error come to an end in game one vs. Miami (2/16-4/22) - has committed just three all season in 448 chances...leads the league with the fewest number of stole base attempted as the opposition has attemped 41 all season long...has posted a team-high five pickoffs on the year...is throwing out 41.5% of base stealers on the season...TENNESSEE: Opened the 2007 season with a beautiful bunt single down the third base line...finished the series 5-for-12 (.417) with three runs scored, two doubles and two RBIs...UNC ASHEVILLE: Hit .500 (5-for-10) against the Bulldogs scoring six runs and driving in eight...posted back-to-back three RBI games in the first two games of the series...saw his first action on the mound in the series finale pitching an inning in relief allowing no runs on two hits, while walking one...HOFSTRA: Went .500 at the plate (6-for-12) posting multihits in games two and three including his third, three-hit game of the season in the series finale...threw out his first two runners of the season trying to steal second...FLORIDA: Recorded his third straight multi-hit game with a pair of singles...drove in a run for the eighth straight game this season... APPALACHIAN STATE: Was solid at the catcher position posting a perfect fielding position in 30 chances while throwing out one of two base stealers and picking off a runner at first in game one against the Mountaineers..collected a hit in each game to extend his hitting streak to 11 games on the year, one shy of his careerhigh...led the team in runs scored and RBI's, while tying for the team lead in doubles with two against ASU...NORTH FLORIDA: Was perfect from the plate going 2-for-2 with a single and a double, two walks and three runs scored...SIENA: Hit .385 against the Saints with two doubles, three runs scored and five RBI's...laid down a bunt single with the bases loaded and two outs in a four-run sixth inning in the series finale to break open a tight game...threw out a pair of runs in the series...INDIANA: Collected three hits in the series all in game three en route to his 11th multi-hit game of the season...registered three RBI's...tied a season-high with 14 putouts in game two (14 putouts game one vs. Tennessee)...WAKE FOREST: Registered two hits and

three RBI's in the series...walked twice scoring both times...gave FSU a two-run cushion with an RBI single in the sixth in game one...in the third game, recorded RBI's in consecutive at-bats thanks to a sacrifice fly and a single up the middle...JACKSONVILLE: Was perfect at the plate going 2-for-2...also registered a walk, was hit by a pitch and laid down a sacrifice bunt which led to a run scoring single by Stidham in the third...singled home the first run of the game in the top of the first. BOSTON COLLEGE: Started all three games behind the plate...hit .333 for the series registering five hits in 15 atbats...posted multiple hits in two of the three games...registered a double, two runs scored and two RBI's in the series...was perfect from the field in 28 opportunities...NORTH FLORIDA: Doubled to the left center in the fourth for an RBI in his 28th start of the season...scored one batter later after a wild pitch and a sacrifice fly...also walked once...threw out a would be base stealer trying to steal third...DUKE: Picked up five hits and two runs in three starts against the Blue Devils...recorded his fifth, three-hit game of the season in the series finale...hit an RBI double in the game one...hit a sacrifice fly RBI in the first inning of game two...posted three straight hits to start the series finale, recorded an RBI and scored a run on Sunday...FLORIDA: Hit his first homerun of the season to put the 'Noles up 2-0 in the first inning...picked up a pair of hits, runs, and RBIs for the night as well...NC STATE: Had a good series against the Wolfpack batting .500 (6/12) over all three games...had two doubles to left in the first two games of the series...scored four times across the series, drew three walks and recorded no strikeouts...was a home run shy of hitting for the cycle in game one...hit a single in the first, RBI double in the seventh and tripled in the eighth...reached base on all five plate appearances in game two...stole his third base in the third inning...singled, walked and scored in the series finale...JACKSONVILLE: Singled and scored in the fifth and doubled and scored in the seventh...stole his fourth base of the season in the fifth...VIRGINIA TECH: Hit .417 (5-for-12) in three games collecting multiple hits in two of the three games...in game one got the Seminoles on the board in the first with an RBI double off the fence in right, followed with another RBI double in the third - scored on each of those hits...singled again in the first in game two and drew a walk...collected his third double of the week in his first at-bat in the third...had only two stolen bases attempted all weekend as opponents were 1-for-2 gunning down ACC stolen base leader Nate Parks of Virginia Tech in game two...FLORIDA: Recorded his seventh threehit game of the season with a 3-for-4 performance...after a fly out to center to start the game, reached base safely on his next four plate appearances...singled up the middle, walked, hit a bunt single towards third and single to center in the eighth...NORTH CAROLINA: Recorded three hits in 11 at-bats in the series against the Tar Heels...drew a walk in game one...singled, executed his second sacrifice bunt of the season and hit into a fielder's choice...in the series finale, hit a pair of singles and reached on a fielding error scoring a run on the play...threw out a runner trying to steal second in game two...the Tar Heels were 1-for-2 in attempted stolen bases...MIAMI: Hit .308 for the series with eight RBI's, two runs scored, a double and a home run...had a monster night in game two breaking open a one-run FSU lead by hitting his first career grand slam en route to registering a career-high seven RBI's...opened the game with a two-RBI double, followed with the grand slam in the sixth and ended the evening with an RBI single in the seventh...knocked in the lone Seminole run in the series finale with an RBI single in the sixth...MARYLAND: Had a 4-for-11 weekend (.364) including a double and two RBI's...singled and scored a run in game one...collected three hits in game two in four at bats, while lying down a sacrifice bunt in the first...knocked in two runs, one each on a double and a single...drew two walks in game three...CLEMSON: Was 3-for12 in the series with three runs scored...registered his 27th multihit game of the season with two in the series finale...walked twice and scored in game one. GEORGIA TECH: Hit .385 with five hits in 13 at bats in the Seminoles' three-game series sweep against Georgia Tech in Atlanta...four RBI and five runs scored as the Seminoles won all three of a three games series in Atlanta for first time in school history...two hits including a double

and two runs scored in the Seminoles' game one victory over Tech...caught seven of nine innings in the 17-2 victory...one hit in two at bats, two runs scored and one RBI in the Seminoles' victory in game three...also on base via a hit by pitch in the **firal game of the regular seconACC TOURNAMENT:** Hit .250 (3-of-12) with two RBIs as the Seminoles' starting catcher in all three games of the ACC Tournament...two hits and four RBIs in the Seminoles' game one victory over Wake Forest...single and one RBI in the Seminoles' five-run fourth and a triple and 3 RBIs in Florida State's four-run eighth inning...a putout on a rundown for the third out of the Wake Forest fourth inning to stop a multiple run scoring threat...one hit in three at-bats and was on base twice (a single and a walk) in game two of the tournament against Miami...

5/26 CU * 4 U U U O O O O O O	Date 2/2 2/3 2/4 2/9 2/10 2/11 2/16 2/17 2/18 2/20 2/23 2/24 2/25 2/27 3/2 3/3 3/4 3/9 3/10 3/11 3/16 3/17 3/18 3/21 3/23 3/24 3/25 3/27 3/30 3/31 4/1 4/3 4/6 4/7 4/13 4/14 4/15 4/18 4/20 4/21 4/22 4/27 5/4 5/4 5/4 5/4 5/4 5/11 5/12 5/13 5/17 5/13 5/17 5/23 5/25 5/26	OPP Trenn TUNCA UNAG Hof FUSUUSIENA SIENA SIENA UUUWWWWWJBBBBBBBBBBBBBBBBBBBBBBBBBBBBBB	<u>Gs</u> ************************************	<u>A</u> AAA352A35653323554445332555455354535453453454354335463542345562534 B	810231211321223201011111100021101221122020000020101102122100	<u>H</u> 2031311232112221200310122211203232122123012031130012221210	$ \begin{array}{c} {\sf RBI} \\ 0 \ 0 \ 2 \ 3 \ 3 \ 2 \ 1 \ 1 \ 1 \ 2 \ 0 \ 3 \ 1 \ 1 \ 3 \ 1 \ 0 \ 2 \ 1 \ 0 \ 2 \ 1 \ 1 \ 1 \ 1 \ 1 \ 2 \ 1 \ 0 \ 0 \ 0 \ 0 \ 0 \ 0 \ 0 \ 0 \ 0$	2B 0 0 2 0 0 0 0 1 1 1 1 0 1 0 0 0 0 0 1 1 0 0 0 1 1 0 1 2 0 1 0 0 0 0	<u>3B</u> 0 0 0 0 0 0 0 0 0 0 0 0 0 0 0 0 0 0 0	<u>HR</u> 000000000000000000000000000000000000	<u>BB</u> 000102000010110001011000011001021001011001010022001010101000220010101000000	<u>SB</u> 0000001000100000000000000000000000000	$\underline{K} 0 1 0 0 1 0 0 0 1 0 2 0 0 0 0 1 0 0 1 0 0 2 1 0 0 0 0$
5/26 CU * 4 0 0 0 0 0 0 0 0 0	5/26	CU	*	4	0	0	0	0	0	0	0	0	0



58 gms: .305 (64/210), 3 HR, 46 RBI, 39 R, .414 SLG% ACC: 30 gms: .296 (34/115), 3 HR, 29 RBI, 10 2B, 20 R 2007 HIGHS: *AB-6; R-3; H-3; RBI-5; BB-1; K-2* 

#### Bold italic denotes Career High

NOTES: Started all 58 games at first base...saw some time at third base in the series finale against UNC Asheville...was named ACC Player of the Week for his clutch hitting against NC State...after starting the season hitless in his first six at-bats (two games), has recorded hits in 39 of 58 games this season, including multi-hits in 20 games...has put together two, seven-game hit streaks this season, tying a career-high at Florida State...recorded his first multi-RBI game of the season in game two against Siena...knocked in a career-high five runs in game two against Maryland...is tied for the team lead with six hits in bases loaded situations (.353)...has recorded double-digit put outs in 17 games including a seasonhigh 16 in the third game against Hofstra...has only committed five errors in 500 chances (.990)...saw his consecutive games without committing an error come to an end at 32 straight games (5/ 23 vs. Wake Forest)...TENNESSEE: Started the series 0-for-6 but went perfect at the plate in the series finale earning his first hit as a Seminole in game three...went 2-for-2 in the third game with a walk, two runs scored and an RBI...UNCASHEVILLE: Exploded at the plate against the Bulldogs going 7-for-13 in the series...record multiple hits in all three games including a 3-for-4 effort in game two...made a then season-high 12 putouts at first base in the second game...HOFSTRA: Stayed hot at the plate hitting .625 in three games collecting five hits in eight at-bats...in the first two games, reached base safely in his first five plate appearances including four singles and a walk...FLORIDA: Played flawless defense against the Gators as he was perfect on all 11 chances...second straight game with at least 10 or more putouts at first base...APPALACHIAN STATE: Went 4-for-9 with a double, his first extra base hit of the season...he knocked in a run and scored a run in all three games...NORTH FLORIDA: Singled in his first two at-bats, coming around to score both times...SIENA: Batted .500 against the Saints, while doubling his season doubles total with two...broke open game two with a two-out, 2-RBI double in the seventh...scored a career-high three runs in the series finale...INDIANA: Registered the biggest hit of the series with the bases loaded in game two, hitting a double to right center clearing the bases to break the game open...recorded his second sacrifice fly on the season in the series finale...has posted multi-RBI games in back-to-back games for the first time all season...WAKE FOREST: Posted hits in game one and game three of the series...scored three runs against the Deacs...on Friday, walked and scored a run, while laying down his third sacrifice bunt of the season...led off the bottom of the 11th with a single up the middle...doubled and scored in the series finale...JACKSONVILLE: One of two Seminoles to registered multiple hits in the game...went 2-for-4 with two singles including an RBI hit to right in the fourth. **BOSTON COLLEGE:** Started all three games at first base...posted his second three hit ball game of the season in game two...went a perfect 3-for-3 at the plate in that game with two runs, two RBI's and a double...hit .545 (6-for-11) for the series...NORTH FLORIDA: Started his 28th straight game at first base...made four plate appearances and nine put outs at first base...DUKE: Started all three games at first base...picked up one hit and two RBIs in game one of the series...also scored a run in game one...notched

a single with two runs scored and a walk in game three...recorded double-digit putouts in the final two games...FLORIDA: Picked up one hit and one RBI in his 32nd start of the season...NC STATE: Hit his first homerun of the season in an outstanding series against the Wolfpack...had an outstanding weekend as he hit .583 in three games going 7-for-12 against the Wolfpack with a home run, three doubles and seven RBI's ... registered multiple hits in all three games against NC State, while posting multiple RBI's in games one and three...posted a career-high four RBI's on Friday night to go along with his first home run of the season...three of his four RBI's in game one came on two outs...capped a come-from-behind victory in game three...with the bases loaded and the Seminoles trailing 4-2, Reichert gave the Seminoles their first lead of the game, a lead they would not relinguish, by lacing a bases clearing double to right field...finished Sunday's game with three consecutive hits...JACKSONVILLE: Went hitless in four atbats...recorded double digit putouts for the fourth straight game...VIRGINIA TECH: Registered a pair of multi-hit games in games one and three of the series...recorded RBI's in all three games...went 2-for-3 in game one with a pair of singles and three RBI's..drove in the game-winning run in the bottom of the eighth of game two on a sacrifice fly RBI...recorded three hits, all singles, and an RBI in the series finale...FLORIDA: Started at first base for the 40th straight game...drew a walk in the bottom of the seventh...NORTH CAROLINA: Recorded two hits both doubles in the three game series against the Tar Heels...hit a two-out, two-RBI double down the line in right to draw the Seminoles within two of the lead in the sixth inning of game three...MIAMI: Notched two hits and a walk in game two against the Hurricanes...also scored twice in the game...hit .333 (2-for-12) in the series and struk out twice...MARYLAND: Hit .363 (4for-11) in the series in College Park...clubbed his second and third home runs of the season in games one and two respectively...had a career game in the second game of the season by going 3-for-6 scoring two runs and driving in five...CLEMSON: Had two hits and two RBI's in the series...singled in a run in the sixth in game one...hit an RBI double and scored in the seventh of game three...registered double-digit putouts at first base in the final two games. **GEORGIA TECH:** Two hits in 13 at bats and three RBI in the Seminoles' season-ending sweep of the Yellow Jackets in Atlanta...one hit and one RBI in game one of the series...one hit and one RBI in game two of the series...one RBI and one run scored in the third game of the three-game sweep...ACC TOURNAMENT: Hit .111 (one-of nine) as the Seminoles' starter at first base in all three games of the ACC Tournament...one hit and one run scored as the Seminoles' starting first basemen in Florida State's game one victory over Wake Forest...scored on Buster Posey's three-RBI triple in the eighth inning after leading off the inning with a single to left...did not register a hit in five combined at-bats against Miami and Clemson in the final two games of the ACC Tournament.

Date	<u>OPP</u>	GS	<u>AB</u>	<u>R</u>	<u>H</u>	RBI	<u>2B</u>	<u>3B</u>	HR	BB	<u>SB</u>	K
2/2	Tenn	*	2	0	0	1	0	0	0	0	0	0
2/3	Tenn	*	4	0	0	0	0	0	0	0	0	0
2/4	Tenn	*	2	2	2	1	0	0	0	1	0	0
2/9	UNCA	*	4	0	2	0	0	0	0	0	0	1
2/10	UNCA	*	4	1	3	1	0	0	0	0	0	0
2/11	UNCA	*	5	1	2	0	0	0	0	0	0	1
2/16	Hof	*	2	2	2	0	0	0	0	1	0	0
2/17	Hof	*	3	1	2	1	0	0	0	0	0	0
2/18	Hof	*	3	1	1	0	0	0	0	1	0	0
2/20	UF	*	4	0	0	0	0	0	0	0	0	1
2/23	ASU	*	4	1	2	1	1	0	0	0	0	0
2/24	ASU	*	3	1	1	1	0	0	0	1	0	0
2/25	ASU	*	2	1	1	1	0	0	0	1	0	0
2/27	UNF	*	4	2	2	0	0	0	0	0	0	1
3/2	SIENA	*	4	0	1	1	0	0	0	0	0	0
3/3	SIENA	*	3	1	2	3	1	0	0	1	0	0
3/4	SIENA	*	3	3	2	0	1	0	0	1	0	0
3/10	IU	*	4	0	0	0	0	0	0	0	0	1

3/11	IU	*	4	1	1	3	1	0	0	0	0	0
3/12	IU	*	3	0	0	1	0	0	0	0	0	1
3/16	WF	*	3	1	1	0	0	0	0	1	0	1
3/17	WF	*	3	0	0	0	0	0	0	0	0	1
3/18	WF	*	4	2	1	0	1	0	0	0	0	0
3/21	JU	*	4	0	2	1	0	0	0	0	0	0
3/23	BC	*	4	0	1	0	0	0	0	0	1	2
3/24	BC	*	3	2	3	2	1	0	0	0	0	0
3/25	BC	*	4	0	2	0	1	0	0	0	0	0
3/27	UNF	*	4	0	0	0	0	0	0	0	0	0
3/30	Duke	*	5	1	1	2	0	0	0	0	0	0
3/31	Duke	*	4	0	0	0	0	0	0	0	0	1
4/1	Duke	*	4	2	1	0	0	0	0	1	0	0
4/3	UF	*	4	0	1	1	0	0	0	0	0	0
4/6	NCST	*	4	1	2	4	1	0	1	0	0	2
4/7	NCST	*	4	1	2	0	1	0	0	0	0	1
4/8	NCST	*	4	1	3	3	1	0	0	0	0	0
4/10	JU	*	4	0	0	0	0	0	0	0	0	2
4/13	VT	*	3	1	2	3	0	0	0	1	0	0
4/14	VT	*	3	0	0	1	0	0	0	0	0	0
4/15	VT	*	5	0	3	1	0	0	0	0	0	0
4/18	UF	*	3	0	0	0	0	0	0	1	0	0
4/20	UNC	*	4	0	1	0	1	0	0	0	0	0
4/21	UNC	*	3	0	0	0	0	0	0	0	0	0
4/22	UNC	*	4	1	1	2	1	0	0	0	0	1
4/27	UM	*	4	0	0	0	0	0	0	0	0	1
4/28	UM	*	4	2	2	0	0	0	0	1	0	0
4/29	UM	*	4	0	0	0	0	0	0	0	0	1
5/4	MD	*	2	1	1	1	0	0	1	1	0	0
5/5	MD	*	6	2	3	5	0	0	1	0	0	1
5/6	MD	*	3	0	0	0	0	0	0	0	0	0
5/11	CU	*	4	0	1	1	0	0	0	0	0	0
5/12	CU	*	3	0	0	0	0	0	0	0	0	1
5/13	CU	*	4	1	1	1	1	0	0	0	0	0
5/17	GT	*	4	0	1	1	0	0	0	1	0	0
5/18	GT	*	5	0	1	1	1	0	0	0	0	2
5/19	GT	*	4	1	0	1	0	0	0	1	0	1
5/23	WF	*	4	1	1	0	0	0	0	1	0	0
5/25	UM	*	3	0	0	0	0	0	0	0	0	1
5/26	CU	*	2	0	0	0	0	0	0	0	0	1



Bold italic denotes Career High

NOTES: A two sport athlete at Florida State (baseball and football)...batting .511 against left handed pitchers, the highest average on the team, among players with 15 or more at-bats (24 of 47)...hit his first collegiate triple against Hofstra...blasted his first collegiate home run against the Gators in Gainesville, a moon shot over the left field bleachers...recorded his first three RBI and three run scored game of his career vs. Florida...started in center field in 20 straight ball games...has started 28 games total in center this season...has two starts in left his first in the third game against Florida and second in the series finale vs. Maryland...put together a season-high seven-game hitting streak earlier in the season (2/24 - 3/9)...has five three-hit games in 2007...TENNESSEE: Hit .500 (4-for-8) againt the Volunteers earning his first collegiate base hit as a pinch hitter in game one...started as the designated in games two and three...went 3-for-7 as the Seminole DH with three runs scored, two RBI's and a sacrifice fly...UNC ASHEVILLE: Started in center field in games two and three...registered two hits in nine at-bats in the series recording a career-high two RBI's in the first game against the Bulldogs...HOFSTRA: Hit .545 in the series going 6-for-11 at the plate...recorded his first three-hit game of his career in game one and then earned his first collegiate triple in game two...started in center field in all three games and made an amazing diving catch in right center in the series finale...FLORIDA: Recorded his second three-hit game of his career going 3-for-5...slugged 1.400 against the Gators with a double and a home run...hit his first collegiate home run in the top of the eighth, a three run shot to left field that left the stadium...APPALACHIAN STATE: Started in center field in all three games...hit a bases loaded, two out 2-RBI double in game two which led to a four-run first...registered his first collegiate stolen base in that game as well...NORTH FLORIDA: Got a hit, scored a run and walked once in the win over the Ospreys...SIENA: Recorded multiple hits in all three games including a perfect 3-for-3 performance in game one...hit back-to-back triples in games one and two...tied a career-high with three runs scored in the series finale...INDIANA: Hit .364 for the series (4-for-11) including a three-hit showcase in game one against the Hoosiers...recorded two RBI's and scored twice in the series...started in center field in all three games...WAKE FOREST: Recorded his fifth three-hit ball game of his career in game one of the series...finished the series with four hits, all singles...scored a run in games one and two...made two putouts in each game of the series...JACKSONVILLE: Went 1-for-2 with a run scored...was hit by a pitch and walked...BOSTON COLLEGE: Started the final game of the series at center field...made four plate appearances...NORTH FLORIDA: Picked up an RBI on a fielder's choice groundout in the fourth inning...DUKE: Had three hits and scored three runs in three starts...hit his first ACC home run in game two, a solo shot to lead off the top of the seventh...FLORIDA: Picked up one RBI on his second sacrifice fly in three at bats against the Gators...made his 28th start of the season...NC STATE: Appeared in all three games with two starts in centerfield...stole his second base of the season...recorded one hit and one run against the Wolfpack...VIRGINIA TECH: Started game two at designated hitter and went 2-for-3 with two singles...recorded an RBI single in top of the fourth and came around to score...FLORIDA: Started in left field for the first time this season...made three plate appearances...was hit by a pitch and scored in the fourth...NORTH CAROLINA: Appeared in two games..pinch hit in game one, walked and remained in the game to play left field in the ninth...had a plate appear-

ance in the sixth in game two as a DH...MIAMI: Made pinch hit appearances in games one and three of the series...Doubled down the right field line in the ninth inning of game one and later scored the tying run on Mark Hallberg's home run...Struk out to record the first out in the ninth inning of game three...MARYLAND: Played in all three games in varying roles...entered game one as a defensive replacement in the ninth inning...inserted into the game in the bottom of the fifth as a defensive replacement and went 1-for-2 with a walk and a run scored...started game three in left field and had a 1-for-3 day including a run scored and a HBP...CLEMSON: Recorded a hit in four at-bats in the series...went 1-for-1 in game one as he singled and scored as the new designated hitter in the eighth inning. GEORGIA TECH: Batted .500 with one hit in two at bats while playing in two of the three games of the sweep over the Yellow Jackets...appeared as a defensive replacement in centerfield in the Seminoles' game one victory...replaced Mark Gildea in centerfield in the fifth inning of the third game of the series...singled as part of Florida State's two run ninth inning to earn his first hit of the series...ACC TOURNAMENT: Played in one game and scored one run in the ACC Tournament...appeared as a pinch runner for Buster Posey in the ninth innings and scored the Seminoles' only run of the game in their third game of the tournament against Clemson...scored all the way from first on a double by Jack Rye to avoid being shutout...

<u>Date</u>	<u>OPP</u> GS	<u>AB</u>	<u>R</u>	H	RBI	<u>2B</u>	<u>3B</u>	<u>HR</u>	BB	<u>SB</u>	<u>K</u>
2/2	Tenn	1	1	1	0	0	0	0	0	0	0
2/3	Tenn *	3	1	2	1	0	0	0	0	0	1
2/4	Tenn *	4	2	1	1	0	0	0	0	0	0
2/9	UNCA	2	0	1	2	0	0	0	1	0	1
2/10	UNCA *	3	2	1	0	0	0	0	1	0	2
2/11	UNCA *	4	0	0	0	0	0	0	0	0	1
2/16	Hof *	4	2	3	0	0	0	0	0	0	0
2/17		3	2	2	2	0	1	0	0	0	0
2/18		4	1	1	0	1	0	0	0	0	3
2/20 2/23	UF * ASU *	5 4	3	3	3	1 0	0	1	0	0	0
2/23	ASU *	4	0 1	0 1	0 2	1	0	0	0	0 1	0 0
2/24	ASU *	4	0	1	2	0	0 0	0 0	0 0	0	1
2/25	UNF *	4	1	1	0	0	0	0	1	0	0
3/2	SIENA *	3	1	3	2	0	1	0	1	0	0
3/2	SIENA *	4	1	2	0	0	1	0	0	0	2
3/4	SIENA *	3	3	2	õ	õ	ò	ŏ	ŏ	Õ	ō
3/9	IU *	4	Ō	3	1	Ō	0	Ō	Ō	0	0
3/10	IU *	3	1	0	0	0	0	0	0	0	2
3/11	IU *	4	1	1	1	0	0	0	0	0	0
3/16	WF *	5	1	3	0	0	0	0	0	0	1
3/17	WF *	3	1	1	0	0	0	0	0	0	1
3/18	WF *	4	0	0	0	0	0	0	0	0	2
3/21	JU *	2	1	1	0	0	0	0	1	0	0
3/25	DC	4 4	0	0	0 1	0	0	0	0	0	1
3/27 3/30	UNF * Duke *	4	0 2	0 2	0	0 0	0 0	0 0	0 0	0 0	0 0
3/30	Duke *	3	1	1	2	0	0	1	1	0	1
4/1	Duke *	3	Ö	0	0	0	0	0	0	0	0
4/3	UF *	3	õ	ŏ	1	Ő	õ	õ	Ő	Ő	1
4/6	NCST *	2	Õ	1	0	Õ	Õ	Õ	1	Õ	1
4/7	NCST *	1	Ō	Ó	Ō	Ō	Ō	Ō	Ō	Ō	0
4/8	NCST	1	1	0	0	0	0	0	0	1	0
4/14	VT *	3	1	2	1	0	0	0	0	0	0
4/18	UF *	2	1	0	0	0	0	0	0	0	1
4/20	UNC	0	0	0	0	0	0	0	1	0	0
4/21	UNC	1	0	0	0	0	0	0	0	0	1
4/27	UM	1	1	1	0	1	0	0	0	0	0
4/29	UM	1	0	0	0	0	0	0	0	0	1
5/4 5/5	MD MD	0 2	0 1	0 1	0 0	0 0	0 0	0 0	0 1	0 0	0 0
5/6	MD *	3	1	1	0	0	0	0	0	0	0
5/11	CU	1	1	1	0	0	0	0	0	0	0
5/12	CU	3	ò	ò	ŏ	ŏ	ŏ	ŏ	ŏ	Ő	1
5/17	GT	Õ	1	Õ	Õ	Õ	Õ	Õ	1	Õ	0
5/19	GT	2	0	1	0	0	Ō	Ō	0	0	1
5/26	CU	0	1	0	0	0	0	0	0	0	0



58 gms: .383 (85/222), 8 HR, 56 RBI, 51 R, 12 2B, .545 SLG ACC: 30 gms: .336 (41/122), 5 HR, 28 RBI, 23 R, .404 OBP 2007 HIGHS: AB-6 (tied); R-3; H-4 (tied); RBI-6; BB-3; K-2; 2B-2; HR-1: SB-1 Bold italic denotes Career High

NOTES: All-ACC First-Team in 2007...started all 58 games this season, 57 in right field and one as the designated hitter...his eighth home run of the season came in the second game of the series against Georgia Tech...three of his seven home runs have been three-run shots...saw his 17-game hit streak come to an end in game three against Clemson - the streak marked the third time this season that he has registered a hit streak of 15-games or more in 2007...saw his career-best 20-game hitting streak come to an end against Jacksonville...had a 15-game hitting streak (dating back to last season) come to an end in game three...scored a run and recorded at least one RBI in the first six games to start the season...is second on the team in RBI's with 57...29 of his 57 RBI have come with two outs in an inning...posted a career-high 6 RBI against North Florida...has flourished with runners on base batting .418 on the season, highest on the team...tied for fourth on the team with the most two-out hits on the team with 26...had a walk-off single in the bottom of the 11th in the opening game against Wake Forest...boasts a perfect fielding percentage in 110 opportunities...was credited with his first outfield assist of the season in game two vs. UNC...registered assist number two of the season in game two vs. Clemson....TENNESSEE: Hit .300 for the series...blasted a three-run homer in the season opener, the only home run hit by a Seminole batter through the first six games...**UNC ASHEVILLE:** Went 6-for-9 (.667) at the plate against the Bulldogs recording multiple RBIs in all three games...finished the series with seven RBI's and five runs scored...reached base safely on all four plate appearances while registering a hit in his final three at-bats...HOFSTRA: Hit his second home run of the season in the series finale, which proved to be the game-winner in the bottom of the second...it was his second, three-run homer of the season...recorded his third three RBI game of the season in game three...FLORIDA: Put together his second threehit game of the season...went 3-for-5 with two runs scored and one RBI... APPALACHIAN STATE: Hit .400 for the series including his seventh multi-hit game of the season in the series finale...scored four runs, walked three times and drove in a run...stole his second base of the season and is a perfect 2-for-2 on the year...NORTH FLORIDA: Recorded an RBI in four straight at-bats en route to setting a new career-high with 6 RBI's - first Seminole to drive in six runs since Eddy Martinez-Esteve in 2004 vs. Wake Forest...was a triple shy of hitting for the cycle...SIENA: Posted five hits in the series including three in game two...registered a double, scored two runs, walked once and was hit by a pitch in the first game...INDIANA: Hit .300 for the series collecting a hit in all three games...started in right field

the entire series...recorded RBI's in each of the first two games...posted his fifth double of the season in the series finale...WAKE FOREST: One of two Seminoles to record at least one hit in all three games...posted multiple hits in game one and three including a walk-off single in the bottom of the 11th in game one...registered three RBI's in game one all on two outs...collected a pair of singles in game three, while scoring once...JACKSONVILLE: Went hitless in a game for the second

time all season ending his 20-game hitting streak, a careerbest...drew a walk in the top of the ninth. BOSTON COLLEGE: Appeared as the rightfield starter in all three games...had a spectacular outing in game three notching three hits, two RBI and two hits including a homer to right field in the first inning...hit a first inning home run with two outs in game three, his second home run in the first inning this season ... NORTH FLORIDA: Picked up a hit and two RBI's against the Ospreys in three at-bats...hit a sacrifice fly RBI in the fourth and a fielder's choice groundout in the fifth...DUKE: Picked up four hits in the series...scored three times, twice in the first game...also hit his fifth homer of the season in game one - his third three-run shot of the season...hit a double and scored in game two...doubled and singled in the series finale...FLORIDA: Drove in a run on two hits against the Gators...played a part in the 'Noles third inning rally, singling to left center and eventually advancing to third on a wild pitch before scoring on a fly-out to center...NC **STATE:** Notched three hits in three starts at right field...recorded an RBI in each of the first two games...reached base in his final three plate appearances in game one including a single, his first intentional walk of the season and an RBI single in the eighth...recorded a sacrifice fly RBI in game two, while reaching base twice on a pair of fielding errors...picked up a double to right in the seventh in the series finale...JACKSONVILLE: Single twice and scored both times...drew a base-on-ball and stole his third base of the season...VIRGINIA TECH: Hit .600 for the series (6-for-10) including a 4-for-4 performance in game two, tying a career-high for hits in a ball game...posted a double, three singles and a stolen base including an RBI base hit in the first inning...registered a 2-RBI single in the third in game one...single and scored while drawing two walks in his first two plate appearances of game three...FLORIDA: Went 2-for-5 at the plate with a pair of singles including his team leading 22nd two-out hit in the bottom of the first...made a season-high six putouts in right field...NORTH CAROLINA: Was 4-for-11 in the series...had two hits in game one both singles...knocked in three runs in game two and hit the eventual game-winning home run in the fifth, a two-run shot to right field...reached base three times in the series finale...hit an RBI double in the first...was credited with his first outfield assist of the season on a throw out at the plate in game one...MIAMI: Hit 3-for-15 in the series...hit safely in all three games against the Hurricanes to extend hit streak to 12 games...hit a no out, two-run home run to right field in game two to help the Seminoles to a 13-8 victory...MARYLAND: Hit .307 in the series (4-for-13) including an RBI and a run scored (both of which came in game two)...was caught stealing for the first time in five total attempts in the series finale...CLEMSON: Posted a .333 batting average (4-for-12) in three games...recorded back-to-back multi-hits in games one and two...registered two RBI's, two runs scored and drew three walks in the series...registered his second outfield assist of the season as he threw out Marguez Smith at the plate in the fifth inning of game two. GEORGIA TECH: On fire against the Yellow Jackets with a .556 average (five-of-nine) with seven runs scored, six RBI and a .899 slugging percentage...add in five walks and he reached base 10 times via a hit or a walk in 14 times to the play...also had a stolen base and a sacrifice fly during the series...two hits in five at bats with two RBI and two runs scored in the series opening 17-2 Seminole win...two hits in two official at bats with two RBI and three runs scored in game two of the series...three walks put him on base five times in five at bats during the game...one hit in two at bats to go along with two RBI, two runs scored and a walk in the Seminoles' game three victory ... ACC TOURNAMENT: Hit .417 with five hits in 12 at-bats in the ACC Tournament...the Seminoles' second-leading hitter in the three-game series with five hits (two doubles)...one hit and one run scored in four at-bats in game one of the ACC Tournament against Wake Forest...lead-off single and scored the Seminoles' first run of the game in their five-run fourth inning which broke the game open...one hit in four at-bats in game two of the tournament against Miami...singled, stole second and advanced to third on an error

in a possible big inning for Florida State but was stranded at first as the Seminoles managed only one run and a 1-0 lead against the Hurricanes...earned three hits (fourth time he has earned three or more hits in a game this season) in four at-bats against Clemson...his three hits stood for half of the Seminoles' offense as the team totaled six hits during the game...registered the Seminoles' only RBI of the game as he drove home pinchrunner D'Vontrey Richardson with a double to the right field gap...

Date 2/2 2/3 2/4 2/9 2/10 2/11 2/16 2/17 2/18 2/20 2/23 2/24 2/25 2/27 3/2 3/3 3/4 3/9	OPP Tenn Tenn UNCA UNCA Hof Hof UF ASU ASU UNF SIENA SIENA SIENA IU	* * * * * * * * * * *	<u>AB</u> 4 2 2 3 4 4 2 3 5 4 3 3 4 2 5 5 4 3 4 2 5 5 4	<u>R</u> 211212012202212110	<u>H</u> 210123212311231311	RBI 3 1 2 2 3 0 0 3 1 0 0 3 1 0 0 0 1 6 0 0 1	2B 1 0 0 0 0 0 0 0 0 0 0 0 0 0 0 0 0 0 0	3B 0 0 0 0 0 0 0 0 0 0 0 0 0 0 0 0 0 0 0	HR 1 0 0 0 0 0 0 0 0 0 0 0 0 0 0 0 0 0 0	BB           0           1           2           0           1           1           1           1           0           0           0	SB 0 0 0 0 0 0 0 0 0 0 0 0 0 0 0 0 0 0 0	$\frac{K}{0} \\ 0 \\ 0 \\ 0 \\ 0 \\ 0 \\ 1 \\ 1 \\ 0 \\ 0 \\ 0$
3/10 3/11	1U 1U	*	3 3	0 1	1 1	1 0	0 1	0 0	0 0	1 0	0 0	0 0
3/16	WF	*	5	1	2	3	0	0	0	1	0	0
3/17	WF	*	4	0	1	0	0	0	0	0	0	1
3/18 3/21	WF JU	*	4 4	1 0	2 0	0 0	0 0	0 0	0 0	0 1	0 0	1 0
3/21	BC	*	4	0	0	0	0	0	0	0	0	1
3/24	BC	*	4	0	Ö	Õ	Ö	Ö	Õ	Ő	0	1
3/25	BC	*	5	2	3	2	0	0	1	0	0	0
3/27	UNF	*	3	0	1	2	0	0	0	0	0	1
3/30	Duke	*	5	2	1	3	0	0	1	1	0	0
3/31 4/1	Duke Duke	*	4 5	1 0	1 2	0 0	1 1	0 0	0 0	0 0	0 0	0 0
4/3	UF	*	4	1	2	1	0	0	0	1	0	0
4/6	NCST	*	4	1	2	1	Õ	Õ	Õ	1	0	Õ
4/7	NCST	*	4	0	0	1	0	0	0	0	0	0
4/8	NCST	*	4	0	1	0	1	0	0	0	0	0
4/10 4/13	JU VT	*	3 3	2 1	2 1	0 2	0 0	0 0	0 0	1 0	1 0	0 0
4/13	VT	*	3 4	0	4	2 1	1	0	0	0	1	0
4/15	VТ	*	3	1	1	0	0	Ö	Õ	2	0	Õ
4/18	UF	*	5	0	2	0	0	0	0	0	0	0
4/20	UNC	*	4	1	2	0	0	0	0	0	0	1
4/21	UNC UNC	*	3	1	1 1	3 1	0	0	1	0	0	0
4/22 4/27	UNC	*	4 5	0 0	1	0	1 0	0 0	0 0	1 0	0 0	1 0
4/28	UM	*	6	1	1	2	Ö	Ö	1	Ő	0	2
4/30	UM	*	4	0	1	0	0	0	0	0	0	0
5/4	MD	*	5	0	2	0	0	0	0	0	0	1
5/5	MD	*	4	1	1	1	0	0	0	0	0	0
5/6 5/11	MD CU	*	4 5	0 1	1 2	0 1	0 0	0 0	0 0	0 0	0 0	0 2
5/12	CU	*	4	1	2	1	0	0	0	1	0	0
5/13	CU	*	3	0	0	0	0	0	0	2	0	0
5/17	GT	*	5	2	2	2	0	0	0	1	0	0
5/18	GT	*	2	3	2	2	0	0	1	3	1	0
5/19 5/23	GT WF	*	2 4	2 1	1 1	2 0	0 0	0 0	0 0	1 1	0 0	1 1
5/23 5/25	UM	*	4 4	0	1	0	0	0	0	0	0 1	0
5/26	CU	*	4	0	3	1	2	0	0	0	0	0



ACC: 29 gms: .342 (39/114), 2 HR, 21 RBI, 27 R, 3 3B, 16 BB 2007 HIGHS: *AB-7; R-3; H-4; RBI-4 (tied); BB-2; K-3; 2B-2; HR-1* 

Bold italic denotes Career High

NOTES: All-ACC First-Team in 2007...named the ACC Player of the Week for his performance (.581 batting average) against Georgia Tech...started at third base in all 57 games that he has played...saw some action at shortstop in the series finale against UNC Asheville...named Rivals.com Freshman of the Week for his performance against Tennessee...team leader with five sacrifice flies...started the season with a 13-game hitting streak before going hittless against North Florida...has four home runs on the season, three of which are solo shots...hit his first collegiate home run against Florida (2/20)...tied his career-high with two games of four RBI's against Georgia Tech...had a span of 30 at-bats without striking out come to an end in game one vs. Wake...team leader with with 25 two-out hits...went 17 games without committing an error (3/11 - 4/13) at the hot corner...TENNESSEE: Went 5-for-10 against Tennessee with a pair of doubles...scored two runs, drove in a pair and walked once in his debut with the Garnet and Gold...registered his first two RBI's of his collegiate career in game two...posted back-to-back 2-for-4 performances to start the series against Tennessee... UNC ASHEVILLE: Hit .538 against the Bulldogs including a perfect 4-for-4 performance in the series finale which included three runs and two RBI's...HOFSTRA: Recorded five hits in 12 at-bats in the series starting at third base in all three games...went 3-for-4 in game one with a pair of doubles...**FLORIDA:** Hit his first collegiate home run, a solo shot to right field...registered two hits, two runs and two RBI's in his first game against the Gators... APPALACHIAN STATE: Recorded two hits in all three games and hit .545 (6-for-11) in the series...posted a career-high two walks in game two of the series and registered his first collegiate stole base in game one...NORTH FLORIDA: Did not register a hit in a game for the first time all season...recorded a pair of RBI's, one on a sacrifice fly...SIENA: Got his hitting groove back with a 5-for-11 showing in the series...recorded a career-high three RBI's in game one...INDIANA: Connected on his second home run of the season in game one, a solo shot over the right field fence in the bottom of the fourth...went 4-for-8 against the Hoosiers with six runs scored and two RBI's...collected three free passes and one hit-by-pitch, while not striking out all series...WAKE FOR-EST: Recorded three hits in 12 at-bats, all singles...singled and walked in his first two at-bats in game one...registered back-toback singles to close out the series...his RBI single in the sixth close the door on the Deacs starting pitcher Garrett Bullock...was perfect from the field in 11 opportunities at the third base...JACKSONVILLE: Recorded an RBI single with twoouts in the third for his only hit of the ball game. BOSTON COL-LEGE: Starting third baseman for games two and three...did not play game one due to a stomach flu...recorded one hit and one run in game two...was hit by a pitch in game three, has four on the season, tied for second on the team...NORTH FLORIDA: Registered an RBI and two hits in four at-bats...DUKE: Scored twice and picked up one hit in game one of the series...started all three games at third...hit his first career triple in game one...FLORIDA: Picked up one hit against the Gators, a single

۸CI I through the right side to start the ninth...NC STATE: Recorded 2/24 three hits and three runs in three starts against the 21 Wolfpack...drew a bases loaded walk in game one, while picking 21 up a pair of singles...walked and scored in game three...JACKSONVILLE: Went 2-for-4 with a pair of 3/3 3/ singles...VIRGINIA TECH: Recorded his second three-hit ball game 3/ of his career in game one...had a great start to the series going 3/ 3-for-4 with three runs and three RBI's...hit his third home run 3/ of the season, a two-run shot in the third...registered two hits 3/ in the series finale both singles and scored twice...FLORIDA: 3/ Had four official at-bats and drew a walk in the bottom of the 3/ third...NORTH CAROLINA: Hit .333 (3-for-9) in the 3/ series...recorded his third three-hit game of the season in game 3/ one going 3-for-3 with two runs scored and an RBI...also ex-3/ ecuted his first sacrifice bunt of the season in game one...drew 3/ a bases loaded walk in game three to pick up RBI number 3/ two...walked a total of three times in the series...MIAMI: Went 3/ 6-for-13 (.461) in the series against the Hurricanes...scored three 3/ runs and knocked in a run in the series...hit a single, double 4/ and triple in game two of the series and stole a base...MARYLAND: 4/ Hit .285 (4-for-14) against the Terrapins...opened the seies with 4/ a 1-for-4 performance including a walk and three strikeouts...set 4/ a new season high in at bats with seven trips to the 4/ plate...recorded a single, double, RBI and two runs scored in 4/ the second game of the series...closed the series with a 1-for-4/ 3 outing on the get away day...CLEMSON: Recorded four hits in 4/ 10 at-bats with a double and his third triple of the season...drew 4/ a walk in each of the three games...in game one hit an RBI 4/ double and scored in the seventh and singled in the eighth...led 4/ off the bottom of the second in the middle game with a triple 4/ off the wall in right field and scored one batter later on a single 41 to right...singled and walked in his next two at-bats...recorded 4/ an RBI groundout in the series finale. GEORGIA TECH: Amazing 4/ numbers in three games sweep over Georgia Tech: .571 batting 4/ average with team leading eight hits, 10 RBI, five runs scored, 5/ team-leading three doubles and one one home run...slugging 5/percentage of 1.000 and on base percentage of .588...career-5/ night in game one victory with four hits, four RBI and three 5/ runs scored...fourth career home run in the seventh to give 5/ Florida State a 12-2 lead...a double in the fourth helped him 5/ earn two extra base hits in the victory...six plate appearances 5/ with five times on base -- four hits and a hit by pitch...two hits 5/ in five at bats with two RBI and one run scored...the back end 5/ of a double steal in the second inning with Stidham swiping 5/3 second and Jack Rye stealing home for a 7-0 Seminole 5/ lead...stayed hot in game three of the series with two hits in 5/26 four at bats with four RBI and one runs scored...two singles in the Seminoles nine-run third and on base three times in six plate appearances for the day...ACC TOURNAMENT: Hit .273 (3of-11) with two RBIs in three games during the ACC Tournament...two hits with one RBI and one run scored in the Seminoles' game one victory over Wake Forest...began Florida State's break-out five-run fourth inning with a one-out double and scored the Seminoles's second run on an error by the Deacon center fielder to tie the game a 2-2...continued to hit the ball hard with one hit in four at-bats and one RBI against Miami in game two of the ACC Tournament...a single and an RBI to score Travis Anderson in the sixth inning to cut the Seminole deficit to 5-3... ш DBI 20 20 ЦΒ DD СП 17 Data

Date	UPP	63	AD	ĸ		KDI	<u> 2 D</u>	<u> </u>	<u> </u>	DD	<u> 20</u>	<u>n</u>
2/2	Tenn	*	4	1	2	0	1	0	0	0	0	0
2/3	Tenn	*	4	0	2	2	1	0	0	0	0	1
2/4	Tenn	*	2	1	1	0	0	0	0	1	0	0
2/9	UNCA	*	6	2	2	1	2	0	0	0	0	2
2/10	UNCA	*	3	1	1	2	1	0	0	0	0	0
2/11	UNCA	*	4	3	4	2	1	0	0	0	0	0
2/16	Hof	*	4	1	3	0	2	0	0	0	0	0
2/17	Hof	*	6	1	1	1	0	0	0	0	0	1
2/18	Hof	*	2	1	1	2	0	0	0	1	0	0
2/20	UF	*	5	2	2	2	0	0	1	0	0	0
2/23	ASU	*	5	0	2	0	0	0	0	0	1	0

/24	ASU	*	2	2	2	1	0	0	0	2	0	0
/25	ASU	*	4	2	2	1	0	0	0	0	0	0
/27	UNF	*	5	0	0	2	0	0	0	0	0	1
/2	SIENA	*	4	1	2	3	1	0	0	0	0	0
/3	SIENA	*	4	2	1	0	0	0	0	0	1	0
/4	SIENA	*	3	1	2	0	0	0	0	1	0	0
/9	IU	*	2	2	1	1	0	0	1	2	0	0
/10	IU	*	2	3	2	0	0	0	0	1	0	0
/11	IU	*	4	1	1	1	0	0	0	0	0	0
/16	WF	*	4	0	1	0	0	0	0	1	0	2
/17	WF	*	4	0	0	0	0	0	0	0	0	1
/18	WF	*	4	1	2	1	0	0	0	0	0	1
/21	JU	*	5	0	1	1	0	0	0	0	0	2
/24	BC	*	3	1	1	0	0	0	0	0	0	0
/25	BC	*	4	0	0	0	0	0	0	0	0	0
/27	UNF	*	3	0	1	2	0	0	0	0	0	0
/30	Duke	*	3	2	1	0	0	1	0	1	0	0
/31	Duke	*	3	0	0	0	0	0	0	1	0	1
/1	Duke	*	4	0	1	0	0	0	0	1	1	1
/3	UF	*	4	0	1	0	0	0	0	1	0	0
6/	NCST	*	4	2	2	1	0	0	0	1	0	0
7	NCST	*	5	0	1	0	0	0	0	0	0	1
/8	NCST	*	4	1	0	0	0	0	0	1	0	0
/10	JU	*	4	0	2	0	0	0	0	0	0	1
/13	VT	*	4	3	3	3	0	0	1	0	0	0
/14	VT	*	4	0	0	0	0	0	0	0	0	0
/15	VT	*	4	2	2	0	0	0	0	1	0	0
/18	UF	*	4	0	0	0	0	0	0	1	0	0
/20	UNC	*	3	2	3	1	0	0	0	0	0	0
/21	UNC	*	3	0	0	0	0	0	0	1	0	2
/22	UNC	*	3	0	0	1	0	0	0	2	0	2
/27	UM	*	5	1	2	1	0	0	0	0	0	1
/28	UM	*	5	2	3	0	1	1	0	1	1	1
/29	UM	*	3	0	1	0	0	0	0	0	0	0
/4	MD	*	4	0	1	0	0	0	0	1	0	3
/5	MD	*	7	2	2	1	1	0	0	0	0	0
6	MD	*	3	0	1	0	0	0	0	0	0	0
/11	CU	*	4	1	2	1	1	0	0	1	0	2
/12	CU	*	3	2	2	0	0	1	0	1	0	1
/13	CU	*	3	0	0	1	0	0	0	1	0	0
/17	GT	*	5	3	4	4	1	0	1	0	0	0
/18	GT	*	5	1	2	2	1	0	0	0	1	0
/19	GT	*	4	1	2	4	0	0	0	1	0	1
/23	WF	*	3	1	2	1	1	0	0	2	0	1
/25	UM	*	4	0	1	1	0	0	0	0	0	1
/26	CU	*	4	0	0	0	0	0	0	0	0	2



58 gms: .442 (107/242), 11 HR, 49 RBI, 87 R, 32 2B, 6 3B, 30/35 SB ACC: 30 gms: .374 (46/123), 9 HR, 28 RBI, 41 R, .740 SLG 2007 HIGHS: AB-6; *R-4*; *H-4*; RBI-4; BB-3; K-3; *2B-3*; SB-2; 3B-1; *HR-2* 

## Bold italic denotes Career High

NOTES: The 2007 Atlantic Coast Conference Player of the Year...All-ACC First-Team in 2007...named National Player of the Year by Collegiate Baseball...1st team All-American by Collegiate Baseball...semifinalist for the Golden Spikes Award and Dick Howser Trophy...named to the Brooks Wallace mid-season Watch List...named to the ACC All-Tournament team after hitting .500 (6-for-12) with two doubles, a home run and five runs scored...became the first Seminole to register 30 doubles, 100 hits and 30 stolen bases in a single season...his 32 doubles are the third most in a single-season at FSU...leads the ACC in batting average hitting at .442...leads the conference in six other offensive categories (hits/game, run scored/game, doubles/game, total bases/game, on base percentage and slugging percentage)...ranks in the top 10 in four other categories including stolen bases/ game, home runs/game, triples/game and walks per game...has four game of four RBI's this season...has posted 107 hits in 242 atbats and has scored a team-high 87 runs...has reached base safely in 57 of 58 games this season...hit five home runs against Duke including two games with two home runs...hit the season's first leadoff home run in the series opener against the Blue Devils...hit his second lead off home run of the season on the first in game one at Maryland...nine of his 11 home runs have come on the road...leads the team in home runs (11), triples (6) and doubles (32)...has 36 multiple hit games to lead the team and has set a career-high with four hits four times in the series finale against Tennessee, in the third game against Siena, in the series finale vs. Duke and against Jacksonville...is 30-for-35 in the stolen base category...earned ACC Baseball Player of the Game in Week 1, Week 4 and Week 7...it is the ninth time that FSU has had an athlete win ACC Player of the Week three times in a season...has been recognized as a National Honor Roll honoree by the College Baseball Foundation three times in 2007...had his career-best 20game hitting streak come to an end in game one vs. Wake...hit a leadoff home run off Kyle Drabek of the Phillies in an exhibition game against Philadelphia in Clearwater...had a streak of 11 straight games without committing an error at second base come to an end against Jacksonville...earned Louisville Slugger and NCBWA National Player of the Week accolades for his performance against Duke...**TENNESSEE:** Got off to a fabulous start registering eight hits in 12 at-bats against the Volunteers...recorded multiple hit games in two of the three games, while setting career-highs with four hits and four runs scored in the series finale...**UNC ASHEVILLE:** Continued his hot hitting as he hit .727 (8-for-11) with eight runs scored, three doubles, three walks and two RBI's...was honored as the ACC Player of the Week for his performance against the Bulldogs...posted multi-hits in all three games including back-to-back three hit performances in games two and three...stole three bases...HOFSTRA: Moved to the lead-off spot in the series and hit .333 (5-for-15)...knocked in a season-high four RBI's and hit his first home run of the season in game two of the series...hit a three-run shot in the seventh against the Pride...hit three doubles for the third straight series and stole a base to remain perfect on the season...FLORIDA: Registered his eighth multi-hit game of the season with a 3-for-

5 performance against the Gator...hit leadoff for the fourth straight game...hit his first triple of the season in top of the seventh...APPALACHIAN STATE: Collected four hits in the series including his team leading tenth double of the season...extended his hitting streak to 13 games and is one shy of his career record...registered his fourth two-hit ball game of the season in the series finale...NORTH FLORIDA: Registered a double and a triple, while scoring three times against the Ospreys...SIENA: Hit .643 (9-for-14) in the series with four doubles, a triple, 5 RBI's and three runs scored...tied a season-high with four RBI's in game three...recorded four hits as well in that game, for the second time this season...INDIANA: Went 5-for-8 (.625) recording a hit in all three games to extend his hitting streak to a careerbest 20 games...drew an intentional walk in game one, the first by a Seminole this season...walked five times including three times in game two...stole a pair of bases and was thrown out for the first time in 12 attempts in the middle game...made five plate appearances in the series finale, leading off on four occasions...batted twice in the eighth inning in game three going 1-for-1 with a double, run scored and a sacrifice fly RBI...posted a perfect fielding percentage in 13 opportunities...WAKE FOREST: Hit .364 for the series...did not record a hit in game one for the first time all season...registered multi-hits in games two and three...hit his team leading fourth triple of the season in game two...walked to start game two and his steal of third forced a bad throw to bring Thomas home for the first run of the game...hit the first pitch he saw for a solo shot in the bottom of the first in game three tying the game at one...JACKSONVILLE: Led off the game with a single to left field and came around to score on an RBI single by Posey. BOSTON **COLLEGE:** Hit .364 with four hits in 11 at-bats in the series...went 3-for-4 in game one with an RBI and two runs scored...registered an RBI and two runs scored in game two as well...NORTH FLORIDA: Led off the first and fifth innings with a single...stole second and third and then scored on a fielder's choice groundout all in the fifth...DUKE: Was recognized by the ACC for the third time this season as the ACC Player of the Week...had a career week as he hit .579 in four games going 11-for-19 with five home runs, five singles and a double...scored nine times and registered 8 RBI's, while going a perfect 4-for-4 in the stolen base category...tallied 27 total bases, slugged 1.421 and was perfect in the field converting on all 16 opportunities at second base last week...in the series finale, set a career-high with 10 total bases and tied career-highs in runs scored (4) and home runs (2)...was 3-for-3 in leading off the game vs. the Blue Devils with a home run, a double and a single...FLORIDA: Registered two hits in five at-bats, singling both times...was hit by a pitch in the top of the ninth...was perfect at second base in six chances and has not committed an error in eight straight games...NC STATE: Picked up five hits and four RBI's in the series...had a double in each of the three games...recorded a double down the left field line and a triple down the right field line in game two...stole his 17th base of the season in 19 attempts...was a home run shy of hitting for the cycle in game two...hit an RBI double in the eighth in the series finale...JACKSONVILLE: Recorded his fourth, four-hit game of the season with a 4-for-5 outing...started the game with a double down the line in right...singled and scored in the third...registered stolen base number 18 in the sixth...VIRGINIA TECH: Recorded two hits and two RBI's in the series...scored a pair of runs in game one...walked twice and hit an RBI single in his first three plate appearance in the first game...hit an RBI single in the middle game...went hitless in game three for only the third time all season and did not reach base safely for the first time all year...FLORIDA: Had another productive game going registering his 26th multi-hit game of the season going 2-for-5 with a double and bunt single...led off the bottom of the first with a double to right center and scored on a wild pitch...recorded a bunt single in the sixth and manufactured a run for the Seminoles stealing second and third, scoring on a fielding error on an attempted tag by the third baseman on the steal...NORTH CAROLINA: Was 3-for-11 for the series registering

a hit in all three ball gameshit doubles in back-to-back games	2/11	UNCA	*	3	3	3	1	2	0	0	1	2	0
on Friday and Saturdayin game two drew a walk to leadoff the	2/16		*	5	1	2	1	2	0	0	0	0	0
		1101	*										
bottom of the first and came around to scorehit a double off	2/17	TIOT	*	5	2	2	4	1	0	1	1	1	0
the top of the fence in right center, just missing his eighth	2/18	1101		5	1	1	2	0	0	0	1	0	1
home run of the season, and scored on a home run by Jack	2/20	01	*	5	3	3	2	0	1	0	0	1	0
Ryemade six plate appearances in the series finalehit a triple	2/23	ASU	*	5	1	1	0	0	0	0	0	0	1
and scored to leads things off in the firstwalked twice and	2/24	ASU	*	4	0	1	0	0	0	0	1	0	2
was hit by a pitchreached base four times in six plate	2/25	ASU	*	4	2	2	0	1	0	0	0	1	0
appearances in leading off an inning (2 2B, 1 3B, 1 BB)MIAMI:	2/27	UNF	*	4	3	2	0	1	1	0	1	0	0
Hit .400 for the series including two games with two hits	3/2	SIENA	*	5	2	2	0	0	1	0	1	0	2
eachtied game one with a two-run home run in the top of	3/3	SIENA		4	1	3	1	1	0	Ō	1	1	0
the ninth to spark FSU's four-run ninth inning come-from-behind	3/4	SIENA		5	1	4	4	3	0	0	0	0	0
victoryin game two reached base four times on three walks	3/9		*	3	2	2	0	0	0	0	1	1	0
			*		0	1	0			0	3		
and a hit-by-pitchscored twicewas the only Seminole with	3/10		•	2				0	0			1	1
multiple hits in Sunday's series finale going 2-for-3doubled	3/11	IU :	 	3	2	2	1	1	0	0	1	0	0
and scored, walked once and was hit by a pitchMARYLAND:	3/16	WF		5	1	0	0	0	0	0	1	0	2
Hit .286 in the series including his 29th multi-hit game of the	3/17	**1	*	3	2	2	0	0	1	0	1	1	1
season in the series finaleled off game one taking the first	3/18	WF	*	3	2	2	1	0	0	1	1	0	0
pitch he saw over the fence in left center for his team leading	3/21	JU	*	5	1	1	0	0	0	0	0	0	2
ninth home run of the seasonscored twice in game two	3/23	BC	*	4	2	3	1	0	0	0	1	0	0
registering a single, walk and reached on a fielding	3/24	BC	*	3	2	1	1	0	0	0	0	0	0
errormanufactured the first run in game three scoring on a	3/25	BC	*	4	0	0	0	0	0	0	1	0	2
throwing error as he raced around second following a sacrifice	3/27	UNF	*	5	1	2	0	0	0	0	0	2	1
buntwas 2-for-2 in the stolen base category in the	3/30	Duke	*	4	2	3	3	0	0	2	1	0	1
seriesCLEMSON: Had another outstanding series recording	3/31	Duke <sup>1</sup>		5	2	2	1	1	Ő	1	ò	0	1
multiple hits in all three gamesposted a batting average of	4/1	Duke <sup>1</sup>		5	4	4	4	Ö	0	2	Ő	2	1
.636 with seven hits in 11 at-batshad three doubles, a two-	4/3		*	5	0	2	0				0	0	
	-							0	0	0			0
run home run, three walks (one in each game), two stolen bases,	4/6	NCST		6	1	1	0	1	0	0	0	1	0
three RBI's and four runs scoredwent a perfect 3-for-3 in the	4/7	NCST		4	2	3	3	1	1	0	0	1	0
opening game with back-to-back doubles in his final two at-	4/8	NCST	*	4	0	1	1	1	0	0	0	0	0
batsled off game two with a double to left center and	4/10	JU	*	5	1	4	0	1	0	0	0	1	1
scoredhit his team leading 10th home run as the Seminoles	4/13	V I	*	3	2	1	1	0	0	0	2	1	0
tried to claw their way back in the seventh of the series finale.	4/14	VT	*	4	0	1	1	0	0	0	1	0	0
GEORGIA TECH: Four hits in 14 at bats (.286) with five RBI and	4/15	VT	*	6	0	0	0	0	0	0	0	0	1
four runs scored in the Seminoles' three-game sweep of the	4/18	UF	*	5	2	2	0	1	0	0	0	2	1
Yellow Jackets in Atlantaoffensive catalyst with two hits, two	4/20	UNC	*	5	0	1	0	1	0	0	0	0	3
runs scored, four RBI, one stolen base and one walk in game	4/21	UNC	*	3	2	1	0	1	0	0	1	0	1
one of the serieson base in the fourth, sixth, eighth and	4/22		*	3	1	1	0	0	1	0	2	0	0
ninth inningsone hit in four at bats with two walks for a total	4/27	UM	*	5	1	2	2	0	0	1	0	0	0
of three times on base with one run scored in the Seminoles'	4/28	UM <sup>1</sup>	*	2	2	0	0	Ő	Ő	0	3	1	1
game two victoryone hit in four at bats with one RBI and one	4/29		*	3	1	2	Ő	1	0 0	Ő	1	0	0
run scored to go allong with two walks in the third game of the	5/4	MD <sup>1</sup>	*	5	1	1	1	0	0	1	Ö	1	1
	5/4		*				0		0	0			
seriesintentionally walked to load the bases during the		MD	*	4	2	1		0			1	0	0
Seminoles' nine run third inning in their 17-11 victoryACC	5/6	MD		5	1	2	0	0	0	0	0	1	1
TOURNAMENT: Named to the All-Tournament team as he hit a	5/11	CU	*	3	2	3	1	2	0	0	1	2	0
team-leading .500 (6-of-12) with a team-leading six hits, five runs	5/12	CU	*	4	1	2	0	1	0	0	1	0	2
scored, three extra base hits (two doubles and one home run),	5/13	CU	*	4	1	2	2	0	0	1	1	0	1
11 total bases, a .917 slugging percentage and a .538 on base	5/17	GT	*	6	2	2	4	1	0	0	1	1	0
percentagealso a perfect 2-of-2 in stolen base	5/18	GT	*	4	1	1	0	0	0	0	2	0	0
attemptsregistered three runs scored with two hits and one	5/19	GT	*	4	1	1	1	0	0	0	2	1	0
RBI in four at bats in the Seminoles' game one victory over	5/23	WF	*	4	3	2	1	1	0	0	1	0	0
Wake Foreston base on a single, a double, a fielders choice	5/25	UM	*	4	2	2	1	1	0	1	0	1	0
and an error four times in five at bats during the gamehad	5/26	CU .	*	4	0	2	0	0	0	0	0	1	0
a defensive gem in game one as he fielded an error by Reichert													
and threw to third to catch Wake Forest's Andy Goff in a run-													
down to end the inningtwo hits (a double and a home run)													
with two runs scored and an RBI against Miami in the Seminoles'													
second game of the tournamentled off the game with a double,													
stole third and scored the first run of the game on an infield													
groundout by Mark Hallberglaunched a home run to left field													
in the third with one out to bring the Seminoles to within one													
run at 3-2scored two of the Seminoles' three runs in the													
gametwo hits in four at-bats in the Seminoles' third game of													
the tournament against Clemsonwas one of just two Seminoles													
in the tournament with multiple hits.													
Date         OPP         GS         AB         R         H         RBI         2B         3B         HR         BB         SB         K           2/2         Tenn *         4         2         3         1         2         0         0         0         0         0         0													
<u>Date OPP GS AB R H RBI 2B 3B HR BB SB K</u> 2/2 Tenn * 4 2 3 1 2 0 0 0 0 0													

Date	UFF	05	AD	<u>n</u>	<u>ш</u>	NDI	20	20		סס	30	<u>n</u>	
2/2	Tenn	*	4	2	3	1	2	0	0	0	0	0	
2/3	Tenn	*	2	1	1	0	1	0	0	2	1	0	
2/4	Tenn	*	6	4	4	1	0	0	0	0	1	1	
2/9	UNCA	*	4	3	2	0	1	0	0	2	0	1	
2/10	UNCA	*	4	2	3	1	0	0	0	0	1	1	