

THE TIME IS NOW - SEMINOLES.COM - @FSU_BASEBALL

NCAA REGIONAL APPEARANCES: 52 - 1956-59, 61-63, 65-68, 70, 72, 75-76, 78-14 COLLEGE WORLD SERIES: 21 - 1957, 62-63, 65, 70, 75, 80, 86-87, 89, 91-92, 94-96, 98-00, 08, 10, 12 METRO CONFERENCE CHAMPIONSHIPS: 12 - 1977, 80-81, 83-91

ACC CHAMPIONSHIPS: 5 - 1995, 97, 02, 04, 10; ACC ATLANTIC DIVISION CHAMPS: 8 - 2007-14

	тм	0110111
	2014 SCHEDULE/RESULTS	
FEBRUAR	<u>Y</u>	T17 10 0
FRI 14	Niagara (ESPN3)	W, 13-2
SAT 15 SUN 16	Niagara (SAA)	W, 4-1
TUE 18	at Jacksonville (A-Sun TV)	(0) W, 13-0
FRI 21	Georgia (ESPN3)	W, 12-0 W 8-3
SAT 22	Georgia (ESPN3)	w, o-3 W 10-4
SUN 23	Georgia	Cancelled
TUE 25	New York Yankees!	L. 3-8
FRI 28	#17/14 Miami (ESPN3)	L, 1-3
MARCH		, ,
SAT 1	#17/14 Miami (ESPN3)	W, 10-2
SUN 2	#17/14 Miami (SAA)	W, 13-6
TUE 4	at USF (Bulls Cast)	W, 5-1
WED 5	at USF (Bulls Cast)	
FRI 7	Maryland* (SAA)	
SAT 8	Maryland* (SAA)	
SUN 9	Maryland* (SAA)	W, 7-0
TUE 11	at UCF (UCF All-Access)	W, 11-10
WED 12	at UCF (UCF All-Access)	
FRI 14 SAT 15	#7/5 NC State* (ESPN3) #7/5 NC State* (ESPN3)	₩, 0-1 W Q 2
SAT 15	#7/5 NC State* (ESPN3)	W, 0-2 (13) W 0-8
TUE 18	at Florida (Sun Sports)	
FRI 21	at #18/13 Clemson* (ESPN3)	
SAT 22	at #18/13 Clemson* (ESPN3)	W. 11-1
SAT 22	at #18/13 Clemson* (ESPN3)	
TUE 25	vs. Florida% (Sun Sports)	L, 1-4
FRI 28	at Boston College*	W, 6-0
FRI 28	at Boston College*at Boston College*	W, 11-7
SAT 29	at Boston College*	W, 10-1
APRIL		
TUE 1	Florida Gulf Coast (SAA)	W, 8-3
FRI 4	Notre Dame* (ESPN3)	(12) W, 8-7
SUN 6	Notre Dame* (ESPNU)	
SUN 6 TUE 8	Notre Dame*#25/15 Florida (ESPN3)	W, 4-3
FRI 11	at Georgia Tech* (CSS/ESPN3)	L, 0-6
SAT 12	at Georgia Tech* (RSN)	I. 4-12
SUN 13	at Georgia Tech* (CSS/ESPN3)	W. 5-4
TUE 15	Jacksonville (ESPN3)	W, 6-1
FRI 18	at Wake Forest* (WFAA)	W, 7-1
SAT 19	at Wake Forest* (WFAA)((13) W, 4-3
SUN 20	at Wake Forest* (WFAA)	L, 2-5
TUE 22	Stetson (SAA)	W, 4-0
WED 23	Stetson (SAA)	W, 13-3
FRI 25	Virginia* (ESPN3)	(10) L, 3-5
SAT 26	Virginia* (ESPN3)	
SUN 27	Virginia* (ESPN3)	L, 3-4
MAY CAT 2	Minnes (FCDM2)	TAT F 4
SAT 3 SAT 3	Minnesota (ESPN3)	
SAI 3 SUN 4	Minnesota (ESPN3) Minnesota (ESPN3)	
TUE 6	at Stetson (GoHatters)	
FRI 9	at North Carolina* (ESPN3)	
SAT 10	at North Carolina* (RSN)	
SUN 11	at North Carolina* (GoHeelsTV).	L. 4-5
TUES 13	UCF (SAA)	
THR 15	Duke* (ESPN3)	
FRI 16	Duke* (ESPN3)	W, 9-8
SAT 17	Duke* (ESPN3)	L, 5-7
WED 21	vs. North Carolina^ (RSN)	W, 7-1
FRI 23	vs. Maryland^ (RSN)	L, 3-5
SAT 24	vs. #4/5 Virginia^ (RSN)	W, 6-4
FRI 30	Georgia Southern~(ESPN3)	
SAT 31	Alabama/Kennesaw State~ (ESPN	3) 1/5 p.m.
A 11	atal times ECT unless land 1 * 1000	· · · · · · · · · · · · · · · · · · ·
	atch times EST, unless denoted; * ACC C	
- Doid deno	ies nome vame: 5AA - Seminoles All-Ac	cess video:

bold denotes home game; SAA - Seminoles All-Access Video; ! denotes Tampa, Fla. - Steinbrenner Field (MLB scrimmage); % denotes Jacksonville, Fla. - Baseball Grounds ^ACC Tournament - NewBridge Bank Park - Greensboro, N.C.; ~ denotes NCAA Tallahassee Regional

MATCH-UP BREAKDOWN

GAMES 59 -

May 30 - June 2, 2014 - Tallahassee, Fla. 2014 NCAA Tallahassee Regional Mike Martin Field at Dick Howser Stadium



NCAA TOURNAMENT RECORD

FSU is 177-115 all-time Seminoles are 99-37 all-time in Tallahassee

NCAA REGIONAL TOURNAMENT STREAK

Seminoles have won 19 in a row

LAST MEETING

June 2, 2013: FSU d. Troy 11-4 in Tallahassee

NOLE NOTABLES

- FSU enters the NCAA Tournament as a national seed for the 10th time since 1999. The Seminoles have earned the No. 5 seed twice (last 2011).
- Florida State is making its 52nd NCAA Tournament appearance and 37th in a row.
- The Noles are the all-time leader in NCAA Regional/Super Regional games (222) & wins (149).
- FSU enters the 2014 Tallahassee Regional having won 19 straight regional games.
- The Seminoles snapped a seven-game losing streak at the ACC Tournament with a 7-1 win over North Carolina in the opener. FSU finished the tournament with a 2-1 record.
- The Seminoles clinched their eighth consecutive ACC Atlantic Division title in 2014.
- Florida State boasts a record of 10-2 in one-run games, 3-1 in extra inning contests.

FSU BY THE NUMBERS	
Overall	43-15
Current Streak	Won 1
ACC	21-9
Current Streak	Lost 1
At Dick Howser Stadium	25-7
Away Games	16-6
Neutral Games	2-2
Last 5 Games	3-2
Last 10 Games	6-4

FSU AT NCAA TOURNAMENT					
Game 59 - Ge	orgia Southern	May 30			
First Pitch:		6:00 p.m. ET			
FSU Starter:	RHP, Mike Compton	(7-2, 3.06 ERA)			
GSU Starter:	LHP, Sam Howard	(6-6, 2.60 ERA)			
Radio:	1270 A	AM - Tallahassee			
TV/Internet:		ESPN3			

Game 60 - Alabama/Kennesaw State May					
First Pitch:	1:00 p.m. OR 5:	00 p.m. ET			
FSU Starter:	RHP, Luke Weaver (8-3,	2.66 ERA)			
UA/KSU Starter:		TBA			
Radio:	100.7 FM - 7	<u> Fallahassee</u>			
TV/Internet:		ESPN3			

NATIONAL RANKINGS				
Publication	FSU / UA / KSU / GSU			
Baseball America	4 / 24 / - / -			
Collegiate Baseball	8 / - / 27 / -			
NCBWA	5 / 29 / - / -			
Perfect Game	4/-/-			
USA Today/ESPN	3 / - / - / -			







NoleBaseball @FSU_Baseball /FSUBaseball

		e							
PROBABLE DEFENSIVE LINEUP									
Pos	#	Player (Yr)	GP-GS	Avg.	R	Н	HR	RBI	Notes
C	13	Danny De La Calle (Jr)	56-56	.229	27	39	0	29	Fielding pct. of .998 - 1 error in 406 opp
<u>1B</u>	3	John Nogowski (Jr)	58-57	.311	47	64	5	49	1st-team All-ACC; T-1st in ACC RBI
<u>2B</u>	12	John Sansone (So)	58-58	.228	37	44	2	38	One of 2 Noles to start all 58 gms in '14
SS	10	Justin Gonzalez (R-Sr)	54-54	.246	42	47	3	38	Two HRs last four games - 24 for career
<u>3B</u>	53	Jose Brizuela (Jr)	58-58	.325	45	69	3	38	1st-team All-ACC; leads team in hits
LF	8	DJ Stewart (So)	51-51	.348	45	65	7	48	7th FSU player to earn ACC POY
CF	21	Ben DeLuzio (Fr)	49-48	.287	34	48	1	27	Leads team w/ 16 SBs & 5 3Bs
RF	21	Brett Knief (Sr)	53-40	.270	26	41	2	22	Eight multi-hit games on the year
or	2	Josh Delph (Jr)	56-51	.275	34	52	0	20	3rd-team All-ACC; leads team w/ 3 OF assists
DH	43	Casey Smit (Sr)	53-35	.300	25	42	1	25	Starts at 4 different positions in 2014
or	21	Brett Knief (Sr)	53-40	.270	26	41	2	22	

SEMINOLE HEAD COACH

#11 MIKE MARTIN • HEAD COACH

35TH SEASON • FSU (1966)

2014 HIGHLIGHTS

Entering his 35th season as head coach at Florida State University, Mike Martin continues to redefine success by any standard of measure. With 1,813 career victories, a .743 winning percentage that sits first among active NCAA Division I coaches, 34 consecutive regional tournament appearances and 15 trips to the College World Series, Martin's place in college baseball history is secure.

Martin was inducted into the American Baseball Coaches Association Hall of Fame in 2007. Since then he has eclipsed the 1,500-, 1,600-, 1,700- and most recently 1,800-win milestones and returned to the College World Series three times in the last six seasons, while continuing to turn out All-Americans, Major League Draft choices and postseason participants. In 2013, Martin led the Seminoles to the NCAA Super Regionals for the sixth year in a row and a seventh straight ACC Atlantic Division title.

The FSU alum has become the face of Florida State baseball having been associated with the Seminoles for 42 of FSU's 67 seasons. Of the 3,720 baseball games played in program history, Martin has been involved in 2,827 as a player, assistant coach and head coach. What is even more impressive is Martin's involvement in 2,080 of the 2,713 all-time victories at Florida State. In one way or another, Martin has been a part of more than 76.7% of FSU's victories

Martin has won 16 conference championships since taking over as head coach in 1980 with 11 from the Metro Conference and five in the ACC. Since moving to divisional play in 2006, Martin has led the Seminoles to eight consecutive ACC Atlantic Division titles from 2007-2014. Florida State captured the ACC Championship in 2010 defeating NC State in Greensboro, N.C., and has played in the conference title game in three of the last six years. FSU's run to a division title in 2008 was accomplished after Martin led the Noles to a league mark of 24-6, a school record for the most conference wins in team history. The Seminoles matched that record in 2012 becoming the only school in ACC history to reach 24 wins in league play on multiple occasions. Martin is a six-time Metro Conference Coach of the Year and has been recognized as the top coach in the ACC seven times.

Eighty-five Florida State players have earned All-America honors under Martin, while 119 players have garnered first, second and third team All-ACC recognition. He has coached seven players, Mike Fuentes, Mike Loynd, J.D. Drew, Shane Robinson, Tony Thomas, Jr., Buster Posey and James Ramsey, who were named National Players of the Year.

In 2010, Martin was named to Florida State University's list of 100 Distinguished Graduates in celebration of the FSU Alumni Association Centennial.

NCAA Winningest Active Division I Coaches' By Victories

(Minimum five years as a Division I head coach; includes record at four-year colleges only.)

	COACH, TEAM	YRS.	WON	LOST	TIED	PCT.
1.	Augie Garrido, Texas	46	1,912	889	9	.682
2.	Mike Martin, Florida St.	35	1,813	626	4	.743
3.	Mark Marquess, Stanford	38	1,524	804	7	.654
4.	Jim Morris, Miami (FL)	33	1,432	630	4	.694
5.	Jack Leggett, Clemson	35	1,300	739	1	.638
6.	Jim Gilligan, Lamar	38	1,297	845	7	.605
7.	Mike Fox, North Carolina	31	1,267	440	5	.742
8.	Pete Dunn, Stetson	35	1,254	826	3	.603
9.	Paul Mainieri, LSU	32	1,223	639	7	.656
10.	John Anderson, Minnesota	33	1,151	772	3	.598
11.	Andy Lopez, Arizona	32	1,146	718	7	.614

(updated through 5/27/2014)

MARTIN MILESTONES:

FIRST WIN – Florida State 9, Miami 8 (Feb. 24, 1980) • 100th WIN – Florida State 5, Valdosta State 3 (April 27, 1981) • 200th WIN – Florida State 8, Georgia Southern 1 (April 20, 1983) • 300th WIN – Florida State 17, Southern Miss 6 (March 23, 1985) • 400th WIN – Florida State 8, Samford 7 (February 18, 1987) • 500th WIN – Florida State 8, Arizona State 3 (February 5, 1989) • 600th WIN – Florida State 4, Cincinnati 1 (May 13, 1990) • 700th WIN – Florida State 3, Miami 2 (April 26, 1992) • 800th WIN – Florida State 15, Furman 0 (April 24, 1994) • 900th WIN – Florida State 4, Jacksonville 1 (April 10, 1996) • 1,000th WIN – Florida State 4, Jacksonville 3 (April 8, 1998) • 1,100th WIN – Florida State 17, Duke 0 (March 10, 2000) • 1,200th WIN – Florida State 4, Appalachian State 2 (March 13, 2002) • 1,300th WIN – Florida State 4, Oral Roberts 3 (February 22, 2004) • Mike Martin Field dedication – Florida State 3, Clemson 1 (April 2, 2005) • 1,400th WIN – Florida State 12, Minnesota 4 (February 25, 2006) • Moves into seventh place for all-time wins – Florida State 4, Wake Forest 3 (20 Inn) (May 6, 2006) • Moves into fifth place for all-time wins – Florida State 9, Virginia Tech 6 (April 4, 2010) • 1,700th WIN – Florida State 8, Georgia Tech 8 (March 16, 2008) • 1,600th WIN – Florida State 9, Virginia Tech 6 (April 4, 2010) • 1,700th WIN – Florida State 8, Georgia Tech 4 (April 8, 2012) • 1,800th WIN – Florida State 4, Wake Forest 3 - 13 innings (April 21, 2014).

MARTIN'S CAREER RECORDS

Overall Record	1,813-626-4 (35 yrs)
ACC Record	426-174-0 (23 yrs)
NCAA Tournament	135-77-0 (34 yrs)

MARTIN VS. 2014 OPPONENTS

Alabama	5-1
Boston College	24-4
UCF	
Clemson51	-46-1
Duke	.60-11
Florida	71-60
Florida Gulf Coast	6-1
Georgia	13-10
Georgia Southern	
Georgia Tech	.50-37
Jacksonville	
Kennesaw State	0-0
Maryland	64-8
Miami93	3-97-3
Minnesota	20-1
Niagara	3-0
North Carolina	
NC State	.62-22
Notre Dame	5-4
USF	48-14
Stetson	24-4
Virginia	49-26
Wake Forest	.65-16

MARTIN OUICK FACTS

- Inducted into the American Baseball Coaches Association Hall of Fame January 5, 2007
- Inducted into the Florida Sports Hall of Fame in 2005
- All 24 of Florida State's 50-win seasons have come under Mike Martin
- Highest career winning percentage among active DI collegiate coaches
- Third-most wins all-time in NCAA DI baseball history
- Became the all-time winningest coach for ACC wins in 2012 surpassing Clemson's Bill Wilhelm
- Became the all-time winningest coach for ACC Tournament victories in 2014 surpassing Wilhelm
- 35 consecutive NCAA Regional appearances
- 15 College World Series trips in 34 years including 11 trips to Omaha in the last 22 seasons and three in the last five
- 16 conference championships five of which are ACC Championships (1995, 1997, 2002, 2004 & 2010)
- Eight consecutive ACC Atlantic Division Championships in 2007, 2008, 2009, 2010, 2011, 2012, 2013 & 2014)
- Led FSU to school record ACC mark of 24-6 in 2008; matched that win total in 2012
- Produced 16 first round draft picks with 14 coming since 1990
- Coached 85 All-Americans, 119 All-ACC selections and a record four Golden Spikes winners
- Seven-time ACC Coach of the Year in 1996, 1998, 1999, 2001, 2007, 2009 & 2012
- Six-time Metro Conference Coach of the Year
- FSU has finished a season ranked in the top 15 nationally 29 times in Martin's 34 years as FSU head coach
- Named to FSU's list of 100 distinguished graduates in celebration of the FSU Alumni Association centennial

NOTING FSU IN THE NCAA TOURNAMENT

- * This is the 37th consecutive trip to the NCAA Tournament for the Seminoles and the 52nd appearance overall both stand as the second most all-time.
- * Head Coach Mike Martin has led his team to the NCAA's in each of his 35 years on the bench at Florida State. He has also led FSU to 15 College World Series appearances including three trips in the last five years (2008, 2010 and 2012).
- * The Seminoles have posted a record of 99-37 (.728) while playing at home during NCAA Regional and Super Regional action including a mark of 47-19 in the 21st century.
- * Thirteen of FSU's 21 trips to the College World Series have started in a regional played in its back yard including 2012 when the Seminoles posted a perfect 5-0 record through the first two rounds of the tournament. In 2008, the Seminoles went 6-2 during both regional and super regional competition. FSU advanced to the CWS in 2010 after sweeping through the Norwich, Conn., Regional and then defeating Vanderbilt in the Super Regionals in Tallahassee.
- * Florida State trails only Texas for the most NCAA Tournament appearances. The Longhorns have made 56 appearances all-time to lead the nation followed by FSU with 52.
- * Since the NCAA began selecting 16 host sites in 1999, the home team has won the Regional 169 times in 240 opportunities (70.4%) including 14 of the 16 host sites in 2013.
- * Florida State ranks first all-time in wins in NCAA Regional and Super Regional play with 149, six ahead of Texas who sits second with 143 all-time wins.
- * No team has played more NCAA Tournament games than FSU with 222 in program history.
- * Since the bracket expanded to 64 teams in 1999, the top eight national seeds have advanced to the College World Series 72 times out of 120 opportunities. Eight of the last 10 CWS champions have (2004-08, 2010, 2012-13) been unseeded in the tournament. South Carolina (2011) was the last seeded school to win the title. Only three seeded teams reached Omaha last year: #1 North Carolina, #3 Oregon State and #4 LSU. UCLA, the 2013 champions, were unseeded last year.
- * Florida State enters the 2014 NCAA Tournament as a top eight national seed for the 10th time since 1999. The Seminoles earned the No. 5 national seed this year for the second time in school history. FSU has advanced to the CWS as a national seed in 1999 (#2), 2000 (#6), 2008 (#4) and 2012 (#3). The Seminoles were unseeded when advancing to the CWS in 2010.
- * FSU's all-time national seeds include:
 - #1 2 (2002 Super Regionals; 2003 Super Regionals)
 - #2 1 (1999 CWS)
 - #3 1 (2012 CWS)
 - #4 1 (2008 CWS)
 - #5 1 (2011 Super Regionals)
 - #6 2 (2000 CWS; 2007 Regionals)
 - #7 1 (2013 Super Regionals)
- * All eight top seeds have never advanced to the CWS. Seven of the eight top seeds have advanced twice in 1999 and 2001. Six national seeds advanced to the CWS in 2011.
- * Florida State has faced seven schools that were selected to this year's field of 64. The Seminoles posted a 12-12 record claiming three series victories. FSU has played three No. 1 seeds Florida (0-3), Miami (2-1) and Virginia (2-2); one No. 2 seed Maryland (2-2); and three No. 3 seeds Clemson (2-1), Georgia Tech (1-2) and North Carolina (3-1).
- * The Seminoles own a record of 40-11 all-time in the opening game of the NCAA Tournament. FSU has won its last five regional openers. The Seminoles had won 15 straight games to open regional play before falling to Bucknell (7-0) to open the 2008 Tallahassee Regional.
- * Since the loss to Bucknell to open the 2008 Tallahassee Regional, the Seminoles have won 19 straight regional games outscoring the opposition 230-76 during the current win streak.

FSU'S POSTSEASON RESUME

ALL-TIME CONSECUTIVE REGIONALS

THE TIME CONSECUTIVE REGIONS	LO
Miami	42 (1973-2014)
Florida State	37 (1978-2014)
Cal State Fullerton	23 (1992-2014)
Clemson	
Rice	20 (1995-2014)
Oklahoma State	
Texas	18 (1979-1996)
LSU	17 (1989-2005)
Northern Colorado	15 (1952-1966)
Oral Roberts	15 (1998-2012)
South Carolina	15 (2000-2014)
Georgia Tech	14 (1985-1998)
Wichita State	14 (1987-2000)

CURRENT CONSECUTIVE REGIONALS

Miami	42 (1973-2014)
Florida State	37 (1978-2014)
Cal State Fullerton	23 (1992-2014)
Rice	20 (1995-2014)
South Carolina	15 (2000-2014)

ALL-TIME REGIONAL/SUPER REGIONAL WINS

Florida State	149
Texas	143
Miami	131
Cal State Fullerton	110
Clemson	98
Oklahoma State	98
LSU	97
Southern California	97
Arizona State	96
South Carolina	94
Stanford	94

ALL-TIME REGIONAL/SUPER REGIONAL GAMES

Texas 197 Miami 184 Cal State Fullerton 159 Clemson 156 Oklahoma State 147 Southern California 139 South Carolina 135
Cal State Fullerton 159 Clemson 156 Oklahoma State 147 Southern California 139
Clemson 156 Oklahoma State 147 Southern California 139
Oklahoma State
Southern California139
South Carolina135
Stanford134
Mississippi State132
Arizona State130
LSU126

ALL-TIME TOURNAMENT APPEARANCES

iexas	
Florida State	52
Miami	43
Oklahoma State	40
Clemson	39
Arizona State	37
Cal State Fullerton	36
Southern California	
Oklahoma	35
St. John's	
Arizona	33
Fresno State	33
Mississippi State	32
Stanford	32
Minnesota	30

Florida State - Georgia Southern 2014 Stat Comparison

FSU	Category	GSU
	Record	
.278	Team Avg	289
1942	At Bats	2087
388	Runs	401
539	Hits	603
110	Doubles	107
12	Triples	7
26	Home Runs	59
358	RBI	360
57-72	Stolen Bases-Att	88-121
.387	Slugging %	432
.394	On Base %	372
319	Walks	244
425	Strikeouts	423
3.02	Team ERA	3.17
.236	Opponents BA	
69	Errors	80
.970	Fielding %	966

B

Florida State (43-15, 21-9 ACC)

VS.

Georgia Southern (39-21, 15-12 SoCon)



- * The 'Noles and Eagles met annually from 1960-1985 (except 1980), but have not met since. FSU holds a 76-29 all-time record against GSU. The teams have never met in the postseason.
- * Georgia Southern earned the Southern Conference's automatic bid. The last appearance for GSU in the postseason was the 2011 Columbia (S.C.) Regional.
- * GSU enters the regional fourth in the country in home runs and eighth in runs scored. Eagle reliever Jason Richman is first in the country with 45 appearances and second with a 1.06 ERA. Teammate Matt McCall is tied with FSU's Gage Smith for second in the country with 38 appearances.
- * The Seminoles own an all-time record of 142-33 against SoCon schools and 7-1 in the NCAA Tourney. Samford was the last SoCon team FSU faced in the postseason (2012 Regional FSU won twice).

Florida State/Georgia Southern Series

Overall Series	FSU leads 76-29
at Neutral Site	Never Faced
in NCAA Tournament	Never Faced

FSU/GSU in NCAA Tournament

First Meeting

Florida State - Kennesaw State 2014 Stat Comparison

FSU	Category	KSU
43-15	Record	37-21
.278	Team Avg	301
1942	At Bats	2078
388	Runs	358
539	Hits	625
110	Doubles	92
12	Triples	20
26	Home Runs	27
358	RBI	318
57-72	Stolen Bases-Att	57-77
.387	Slugging %	403
.394	On Base %	362
319	Walks	177
425	Strikeouts	318
3.02	Team ERA	3.50
.236	Opponents BA	
69	Errors	94
	Fielding %	



Florida State (43-15, 21-9 ACC)

Kennesaw State (37-21, 17-9 A-Sun)



- * Florida State and Kennesaw State have never faced each other on the diamond.
- * Kennesaw State advanced to the NCAA Regionals for the first time in school history after winning the Atlantic Sun Conference championship.
- * The Owls have has won 23 of their last 24 games and are ranked for the first time in program history at No. 27 in the Collegiate Baseball poll.
- * The Owls are led by Golden Spikes semifinalist Max Pentecost, who leads the country in hits (104) and ranks in the top-25 in five other offensive categories. He is also a semifinalist for the Dick Howser Award and finalist for the Johnny Bench Award, given to the nation's top catcher.
- * Florida State is 6-0 against A-Sun schools in 2014 and 253-70 all-time.

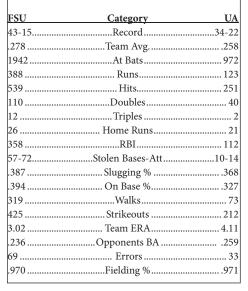
Florida State/Kennesaw State Series First Meeting

Z CLA : NCAATE

FSU/Kennesaw State in NCAA Tournament

First Meeting

Florida State - Alabama 2014 Stat Comparison





Florida State (43-15, 21-9 ACC) vs. Alabama (34-22, 15-14 SEC)



- * Florida State and Alabama have faced each other nine times overall with six of those meetings coming in the NCAA Tournament.
- * The last four games in the series have come during the postseason with the Seminoles winning all four, including two games in the 2011 Tallahassee Regional.
- * Florida State has outscored Alabama 42-21 in NCAA Tournament action while three of the six postseason meetings have been decided by three runs or less. The Seminoles are 2-1 in games decided by three runs or less.
- * Alabama is playing in the Tallahassee Regional for the third time in four seasons. The Crimson Tide is 3-4 over that span, losing to FSU twice in 2011 and Troy twice in 2013.
- * The Seminoles own a record of 34-36 all-time against current schools from the Southeastern Conference in the NCAA Tournament.

Florida State/Alabama Series

Overall Series	FSU leads 7-2
at Neutral Site	Never Faced
in NCAA Tournament	FSU leads 5-1

FSU/Alabama in NCAA Tournament

1900 - Gastollia, NC	130 d. OA 0-1
1983 - Tallahassee, FL*	UA d. FSU 7-5
1991 - Tallahassee, FL*	FSU d. UA 5-2
1991 - Tallahassee, FL*	FSU d. UA 6-5
2011 - Tallahassee, FL*	FSU d. UA 9-5
2011 - Tallahassee, FL*	FSU d. UA 11-1

^{*} denotes Regional

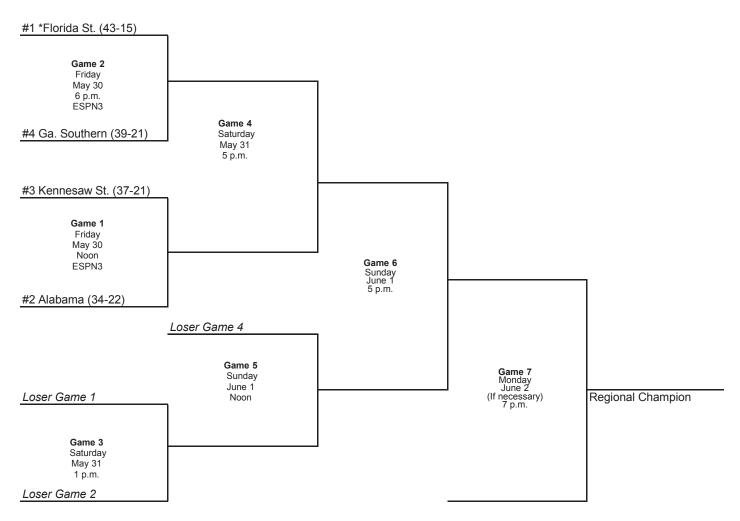
1999 - Tallahassee, Fla. Regional		2006 - Athens, Ga. Regional	2013 - Tallahassee, Fla. Regional
The Citadel	W, 24-6	JacksonvilleW, 18	
Jacksonville	W, 9-2	GeorgiaW, 6	
Providence		Georgia L, 1	· · · · · · · · · · · · · · · · · · ·
	, = = =	Georgia L, 2	
000 - Tallahassee, Fla. Regional		2,2	
Bethune-Cookman	W. 6-3	2007 - Tallahassee, Fla. Regional	
Central Florida		Bethune-Cookman	-2
Evansville		Mississippi State L, 0	
Central Florida		Stetson W, 17	
Central Florida		Mississippi State L, 4	
Central Florida	11, 0 1	1711001001pp1 Otate	^
2001 - Tallahassee, Fla. Regional		2008 - Tallahassee, Fla. Regional	
Bethune-Cookman	W, 8-1	BucknellL, 0	-7
Auburn		FloridaW, 17-	
Auburn		Bucknell	
1140 4111	, > 0	TulaneW, 17	
2002 - Tallahassee, Fla. Regional		TulaneW. 16	
Stetson	W 11-8	144416	'
Central Florida		2009 - Tallahassee, Fla. Regional	
South Florida		MaristW, 16	.4
Journal Horida	11, 13 0	GeorgiaW, 8	
2003 - Tallahassee, Fla. Regional		Ohio State	
Jacksonville	W 6-0	Onio otate	
South Alabama		2010 - Norwich, Conn. Regional	
Rutgers		Central Connecticut State	3
South Alabama		Oregon	
South Alabama		Oregon	
Journ Madama	٧٧, 12-2	Oregon	~
2004 - Tallahassee, Fla. Regional		2011 - Tallahassee, Fla. Regional	
Bethune-Cookman	W, 10-3	Bethune-Cookman	-5
Central Florida	,	Alabama	
Central Florida		AlabamaW, 11	
Central Florida		111111111111111111111111111111111111111	
	11, 17 3	2012 - Tallahassee, Fla. Regional	
2005 - Tallahassee, Fla. Regional		UABW, 2	Л
Army	W 3-2	SamfordW, 8	
Auburn		SamfordW, 5	
Auburn		VV, 5	-
71000111	٧٧, 10-4		
			•

	C	URREN	IT SEM	INOLI	E CAR	REEI	R HII	TING	NUN	/IBERS	IN THE	NCA	A TO	URN	AME	T		
#	Batter	GP-GS	AVG	AB	R	Н	2B	3B	HR	RBI	SLG %	BB	H	IBP	SO	SF	SI SI	H SB-ATT
2	Josh Delph	14-14	.283	46	11	13	3	0	0	6	.348	7		3	13	1		1 2-2
3	John Nogowski	9-4	.278	18	6	5	0	1	2	5	.722	6		1	3	C)	0 2-2
8	DJ Stewart	5-5	.524	21	7	11	3	0	1	8	.810	5		1	2	C)	0 1-1
10	Justin Gonzalez	17-15	.220	59	8	13	5	0	2	16	.407	7		2	17	1	-	1 0-0
12	John Sansone	5-5	.118	17	4	2	1	0	0	1	.176	3		0	4	C)	0 0-0
25	Brett Knief	5-2	.500	10	3	5	1	0	1	6	.900	0		0	0	1	-	1 0-0
28	Lee Howard	3-0	.000	3	0	0	0	0	0	0	.000	0		0	1	C)	0 0-0
32	Ladson Montgomery	1-0	.000	1	0	0	0	0	0	0	.000	0		0	0	0)	0 0-0
43	Casey Smit	4-1	.200	5	0	1	1	0	0	2	.400	1		3	1	0)	0 0-0
44	Jameis Winston	3-0	.000	3	0	0	0	0	0	0	.000	2		0	0	C)	0 0-0
53	Jose Brizuela	14-13	.244	45	9	11	3	0	1	6	.378	4		1	8	1		1 2-3
	Totals		.268	228	48	61	17	1	7	50	.443	35		11	49	4	ļ.	4 7-8
	CI	JRREN	T SEMI	NOLE	CAR	FFR	DIT	MILLS		MADED	C IN TH	F NC	AA T	OHIDA				
#	Th 1								G NU	MBEK	3 IIV III		~~ .	UUKI	AIVIE	NI		
#	Pitcher	ERA	W-L	APP	GS	C		SV	IP		R	_	BB	SO	2B	3B	HR	
5	Pitcher Billy Strode	ERA 4.50	W-L 0-0	APP 2		CO				Н	_						HR 0	
					GS	C	G 8	SV	IP	H 3	R	ER	BB	so	2B	3B		
5	Billy Strode	4.50	0-0	2	GS 0	CO	G S	SV 0	IP 2.0	H 3 17	R 2	ER 1	BB	SO 2	2B 0	3B 0	0	
5 7	Billy Strode Luke Weaver	4.50 4.15	0-0 1-0	2 4	GS 0 2	CO	G S 0 0	0 0	IP 2.0 17.1	H 3 17	R 2 8	ER 1 8	BB 1 5	SO 2 22	2B 0 4	3B 0 0	0	
5 7 17	Billy Strode Luke Weaver Mike Compton	4.50 4.15 2.81	0-0 1-0 2-0	2 4 3	GS 0 2 3	CO	G S 0 0	0 0 0	IP 2.0 17.1 16.0	H 3 17 22	R 2 8 6	ER 1 8 5	BB 1 5 2	SO 2 22 12	2B 0 4 5	3B 0 0 0	0 3 0	
5 7 17 19	Billy Strode Luke Weaver Mike Compton Gage Smith	4.50 4.15 2.81 2.35	0-0 1-0 2-0 2-1	2 4 3 9	GS 0 2 3 0	CO	G S 0 0 0 0	6V 0 0 0	IP 2.0 17.1 16.0 15.1	H 3 17 22 13 4	R 2 8 6 6	ER 1 8 5 4	BB 1 5 2 7	SO 2 22 12 5	2B 0 4 5 2	3B 0 0 0 0	0 3 0 0	
5 7 17 19 33	Billy Strode Luke Weaver Mike Compton Gage Smith Bryant Holtmann	4.50 4.15 2.81 2.35 0.00	0-0 1-0 2-0 2-1 0-0	2 4 3 9 3	GS 0 2 3 0	CO	G S	6V 0 0 0 0 0 0 0 0	1P 2.0 17.1 16.0 15.1 3.1	H 3 17 22 13 4 26	R 2 8 6 0	ER 1 8 5 4 0	1 5 2 7 1	SO 2 22 12 5 1	2B 0 4 5 2	3B 0 0 0 0 0	0 3 0 0	
5 7 17 19 33 37	Billy Strode Luke Weaver Mike Compton Gage Smith Bryant Holtmann Brandon Leibrandt	4.50 4.15 2.81 2.35 0.00 3.42	0-0 1-0 2-0 2-1 0-0 3-1	2 4 3 9 3 5	GS 0 2 3 0 0 5	CO	G S 0 0 0 0 0 0 0	6V 0 0 0 0 0 0 0 0 0 0 0	1P 2.0 17.1 16.0 15.1 3.1 23.2	H 3 17 22 13 4 26 1	R 2 8 6 6 14	ER 1 8 5 4 0 9	BB 1 5 2 7 1 6	SO 2 22 12 5 1 20	2B 0 4 5 2 1 3	3B 0 0 0 0 0 0	0 3 0 0 0	
5 7 17 19 33 37 40	Billy Strode Luke Weaver Mike Compton Gage Smith Bryant Holtmann Brandon Leibrandt Peter Miller	4.50 4.15 2.81 2.35 0.00 3.42 0.00	0-0 1-0 2-0 2-1 0-0 3-1 0-0	2 4 3 9 3 5 2	GS 0 2 3 0 0 5	CO	G S 0 0 0 0 0 0 0 0	6V 0 0 0 0 0 0 0 0 0 0 0 0 0 0 0 0 0 0 0	IP 2.0 17.1 16.0 15.1 3.1 23.2 1.2	H 3 17 22 13 4 26 1	R 2 8 6 0 14 1	ER 1 8 5 4 0 9 0	1 5 2 7 1 6 1	SO 2 22 12 5 1 20 2	2B 0 4 5 2 1 3 0	3B 0 0 0 0 0 0 0	0 3 0 0 0 1	



2014 NCAA DIVISION I BASEBALL CHAMPIONSHIP

Tallahassee Regional - Florida State Host May 30 - June 2, 2014 All times are local



 $\hbox{@ 2014 National Collegiate Athletic Association.}$ No commercial use without the NCAA's written permission.

The NCAA opposes all forms of sports wagering.

2014 INFORMATION

2014 Statistical Leaders

ı	
	Average (At least 20 starts)
	DJ Stewart
	Jose Brizuela
	John Nogowski311
	Casey Smit
	<u>Hits</u>
	Jose Brizuela69
	DJ Stewart
	John Nogowski64
	RBIs
	John Nogowski
	DJ Stewart
	Three tied w/ 38
	ERA (with at least 4 starts)
	Brandon Leibrandt
	Luke Weaver
ı	Mike Compton 3.06

2014 OHICK FACTS

2014 QUICK FACIS
LocationTallahassee, FL
SymbolSeminoles
Colors Garnet & Gold
Enrollment41,477
Interim PresidentGarnett S. Stokes
Athletics DirectorStan Wilcox
ConferenceAtlantic Coast
Home FieldDick Howser Stadium
Capacity6,700
SurfaceNatural Grass
Dimensions LF-340, CF-400, RF-320
Alleys
Height of Wall - 10'; Height of RF Screen - 30'
Letterwinners R/L21/9
Position Starters R/L6/3
Pitcher R/L11/3
All-Time School Record (Yrs)2713-997-10 (67)
All-Time ACC Record (Yrs)426-174-0 (23)
All-Time NCAA Record (Yrs)177-115-0 (51)
Years in NCAA Regional (Last)51 (2013)
All-Time CWS Record (Yrs)28-42-0 (21)
Last CWS Appearance

MEDIA INFORMATION

Baseball SID	Jason Leturmy
Phone Number	(850) 644-3920
Fax Number	(850) 644-3820
Cell Phone	(850) 228-7568
Press Box Number	(850) 644-1553
Email Address	jleturmy@fsu.edu
Mailing Address	Florida State University
403 Stadium D	Prive West, Room D0107
	Tallahassee, FL 32306
Athletic Website	www.seminoles.com

INTERVIEW POLICY

All player and coach interviews must be arranged through the FSU Sports Information Office. Players and coaches should not be contacted directly under any circumstances. On game days, coach Martin and requested players will be available to the media after the game and following a 10-minute cooling off period. Interviews will take place in the Tradition Room at Dick Howser Stadium.

OPENING NCAA TOURNAMENT PLAY

- Florida State is 40-11 all-time in the opening round of the NCAA Tournament.
- The Seminoles have won five straight regional openers with their last loss coming to Bucknell in 2008.
- Under head coach Mike Martin, FSU is 30-4 in the opening game of regional play.
- Prior to Martin's arrival, the Seminoles were 10-7.

NCAA Tournament Notables

- Florida State has won 19 straight regional games since falling to Bucknell in the opening game of the 2008 Tallahassee Regional.
- During the current win streak, the Seminoles have outscored the competition 230-76 reaching double-digit runs 11 times.
- FSU has won by nine or more runs eight times during the streak, while holding the opposition under six runs over the last 12 games.
- Florida State's back-to-back shutouts against Savannah State and Troy in last year's regional marked the first time the Seminoles had blanked opponents in consecutive games since shutting out Arizona (4-0) and Dartmouth (6-0) in the first two games of the 1970 College World Series.
- FSU has registered 15 all-time shutouts in the NCAA Tournament including 11 in regional play and four in the CWS.
- Since the inception of Super Regional play in 1999, Florida State has advanced to the regional final every year a streak that spans 15 consecutive years.

ALL-ACC HONORS

- Florida State was honored with six student-athletes on the All-ACC first, second and third teams in 2014.
- The Seminoles placed four on the first team extending FSU's streak of landing at least one player on the first team to 21 straight years (1994-2014).
- DJ Stewart was named Player of the Year becoming the seventh Seminole in school history to garner the accolade.
- The sophomore outfielder is the first Seminole to win the award since James Ramsey took home the individual honor in 2012
- Stewart is the fourth Seminole outfielder to win the award joining J.D. Drew (1997), John Ford-Griffin (2001) and Ramsey (2012).
- John Nogowski (1B), Jose Brizuela (3B) and Luke Weaver (SP) joined Stewart on the All-ACC first team, while junior Josh Delph (DH/UT) and senior Gage Smith (RP) was named to the third team.
- Stewart and Weaver were both recognized on the All-ACC second team in 2013.
- Brizuela, Delph, Nogowski and Smith are all first time all-conference honorees.
- It marked the most all-conference honorees since FSU landed six in 2011.

ACC TOURNAMENT RECAP

- Florida State snapped a seven-game losing streak in the ACC Tournament with an opening round victory over North Carolina, 7-1.
- The Seminoles finished the tournament with a 2-1 record posting victories over UNC and UVA.
- Jose Brizuela and John Nogowski led the offensive charge hitting .333 apiece. Nogowski led all batters

TRACKING T	HE SEM	MIN	OLE	BAT	ſS
Hitting Streak	Career	S	eason	Cı	urrent
Jose Brizuela	10		8		1
Danny De La Calle	7		7		-
Josh Delph	6		5		-
Ben DeLuzio	7		7		-
Justin Gonzalez	12		6		-
Nick Graganella	2		2		-
Lee Howard	1		1 5		1
Brett Knief Ladson Montgomery	13		2		1
Matt Mulroy	-		-		
John Nogowski	7		7		5
John Sansone	4		4		1
Casey Smit	7		7		-
DJ Stewart	19		19		1
Hank Truluck	1		1		1
Gage West	1		1		-
Jameis Winston	4		2		-
Reaching Base	Career	S	eason	Cı	urrent
Jose Brizuela	19		19		1
Danny De La Calle	8		8		3
Josh Delph	13		13		13
Ben DeLuzio	10		10		-
Justin Gonzalez	24		14		5
Nick Graganella Lee Howard	4		4		-
Brett Knief	15		9		1
Ladson Montgomery	3		3		-
Matt Mulroy	-		-		_
John Nogowski	26		14		7
John Sansone	22		19		4
Casey Smit	16		15		11
DJ Stewart	65		38		12
Hank Truluck	5		5		3
Gage West	1		1		-
Jameis Winston	9		5		-
Multi-Hit Games	2	3	4	5+	Total
Jose Brizuela	13	7	-	-	20
Danny De La Calle	10	2	-	-	12
Josh Delph Ben DeLuzio	12	3	-	-	15
Justin Gonzalez	8 9	3 4	-	-	11 13
Nick Graganella	-	-	-	-	-
Lee Howard	_	_	_	_	_
Brett Knief	7	1	_	_	8
Ladson Montgomery	1	-	-	-	1
Matt Mulroy	-	-	-	-	-
John Nogowski	13	5	1	-	19
John Sansone	7	2	-	-	9
Casey Smit	8	2	-	-	10
DJ Stewart	13	3	3	-	19
Hank Truluck	-	-	-	-	-
Gage West	-	-	-	-	-
Jameis Winston	-	-	-	-	-
Multi-RBI Games	2	3	4	5+	Total
Jose Brizuela	10	1	1	-	12
Danny De La Calle	4	2	-	-	6
Josh Delph	3	1	-	-	4
Ben DeLuzio	8	1	-	-	9
Justin Gonzalez	7	3	-	-	10
Nick Graganella	-	-	-	-	1
Lee Howard Brett Knief	1 3	-	-	-	1 3
Ladson Montgomery	-	_	-	_	-
Matt Mulroy	-	-	-	-	_
John Nogowski	11	1	2	_	14
John Sansone	6	2	1	-	9
Casey Smit	5	-	1	-	6
DJ Stewart	5	7	-	-	12
Hank Truluck	-	-	-	-	-
Gage West	1	-	-	-	1
Jameis Winston	-	-	-	-	-

FSU'S 2014 RECORDS	
<u>2013</u>	<u>2014</u>
Overall47-17	.43-15
Home35-5	25-7
Away11-9	
Neutral1-3	
vs. Ranked Teams12-11	
On TV27-11	
On Internet	
ACC20-10	
ACC Home	
vs. ACC (non-conference)0-4	
vs. Acc (non-conterence)v-4	
vs. Atlantic Sun	
vs. Big Tenx	
vs. MAACxx	
vs. SEC2-1	2-3
Extra Innings1-1	3-1
Morning Start 1-2	
Afternoon Start28-7	
Evening Start18-8	
In Florida42-6	
In Georgiax	
In North Carolina2-62-6	
In Rhode Islandxx In South Carolinax	
On Monday1-1	
On Tuesday8-1	
On Wednesday4-1	
On Thursday0-2	
On Friday10-3	
On Saturday12-7	14-3
On Sunday12-2	
In February7-0	6-1
In March17-4	
In April11-5	
In May10-6	
In June2-2	
FSU scores 0-3 runs4-14	
FSU scores 4-7 runs15-2 FSU scores 8 + runs28-1	
Opp scores 0-3 runs31-4	
Opp scores 4-7 runs14-7	9-9
Opp scores 8 +2-6	
FSU homers23-3	
Opponent homers6-9	13-9
FSU has more hits31-4	
Opp has more hits10-12	.10-10
Hits are tied6-1	
versus LHP (Starter)16-8	
versus RHP (Starter)31-9	
when a reliever pitches47-16	
Taylor Blatchx	
Kenny Burkhead4-3 Alec Byrdx	5-3
Bryant Holtmann16-5	6-2
Brandon Johnson12-3	8-3
Peter Miller0-1	
Dylan Silva3-4	
Billy Strode10-7	
Gage Smith25-10	
Jim Voylesxx	
Luke Weaver2-0	0-0
Jameis Winston12-5	19-4
Last 5 Games	
Last 10 Games	
Current Streak	
FSU wears Garnet	
FSU wears Gold	
FSU wears White	
FSU wears White Pinstripes0-0	
FSU wears Gray Pinstripes3-2	
FSU wears Green (Military) 1-0	
In one-run games7-6	
In two-run games8-3	
As the No. 1 team0-0	10-6
Against the No. 1 team0-0	1-2

with three RBI.

- Justin Gonzalez and Nogowski each hit a home run in the tournament.
- The Seminoles posted a team ERA of 2.08 as Billy Strode led the charge with 6.0 shutout innings in earning the win over the Tar Heels.

DIVISIONAL CROWN

- For the eighth year in a row, Florida State finished atop the ACC Atlantic Division claiming at least a share of the division title.
- Since the move to divisional play in 2006, FSU has captured at least a share of the division title in eight of the nine years.
- Florida State has won the division title outright seven times (2007-09, 2011-14) including a current streak of four straight years, while sharing the title with Clemson in 2010
- The Seminoles finished atop the Atlantic Division with a 21-9 record, 5.5 games ahead of second place Clemson and Maryland, who both finished at 15-14.
- Florida State reached the 20-win plateau in league play for the seventh time since joining the ACC in 1992.
- FSU tied a league record for victories in ACC play after going 24-6 in 2012, a mark they first established following the 2008 season.
- Florida State is the only school in the league to register 24 wins in ACC play on multiple occasions.
- FSU was picked to finish first in the Atlantic Division ahead of NC State at the start of the 2014 season.

FORTY WIN SEASON

- Following a win over Duke to open the regular season finale on Thursday, May 15, Florida State reached 40 wins for the 37th year in a row.
- The Seminoles have now obtained 40 wins in each of

head coach Mike Martin's 35 years at the helm of the Seminole Baseball program.

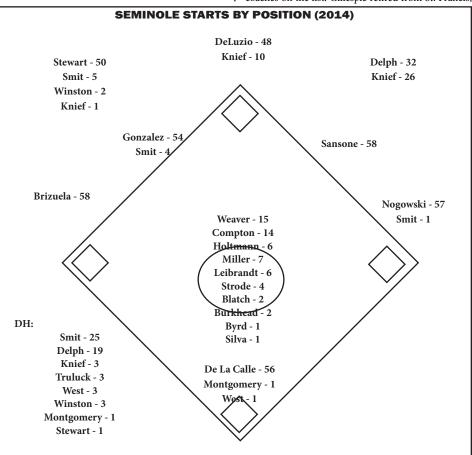
• FSU has averaged over 51 wins a season since 1980.

DJ REACHING BASE

- DJ Stewart's streak of reaching base in consecutive games (via base hit, walk or HBP) came to an end in game two of the doubleheader against Minnesota a streak that stopped at 65 straight games.
- The streak dated back to the 2013 season encompassing the last 27 games of his freshman year and the first 38 games in 2014.
- Stewart needed all 13 innings to keep his streak going in the series finale against NC State (3/15) as the sophomore outfielder got a single in the bottom of the 13 to keep his streak alive.
- Stewart's walk against JU (4/15) in the seventh inning tied the school record for reaching base in consecutive games a mark set by Shane Robinson over two seasons from 2004 to 2005.
- The Yulee, Fla., native broke Robinson's record with a two-run, two-out ninth inning single at Wake Forest on April 18.
- Stewart has reached base in 50 of the 51 games in which he has played this year.

MARTIN REACHES 1,800

- Head coach Mike Martin reached career win No. 1,800 in a 4-3, 13 inning victory at Wake Forest on April 19.
- In reaching 1,800 wins, Martin became just the fourth coach in all divisions to reach the historic milestone and the third to do so in Division I history.
- The elusive group among all divisions includes Augie Garrido Texas (1,912), Gordie Gillespie (1,893) and Gene Stephenson Wichita State (1,837).
- Gillespie and Stephenson are the two non-active coaches on the list. Gillespie retired from St. Francis,



- Ill., (NAIA) in 2011, while Stephenson's last season at Wichita State was in 2013.
- Here is a look at a few of Martin's milestones through the years:
 - 500th Win <u>1989</u> FSU 8, Arizona St. 3
 - 1,000th Win..........1998 FSU 4, Jacksonville 3
 - 1,500th Win..... 2008 FSU 17, Georgia Tech 8
 - 1,600th Win......2010 FSU 9, Virginia Tech 6
 - 1,700th Win 2012 FSU 8, Georgia Tech 4
 - 1,800th Win..2014 FSU 4, Wake Forest 3 (13)

ACC TOURNAMENT WINS LEADER

- With two wins in the 2014 ACC Baseball Tournament, Mike Martin became the all-time wins leader in league tournament history with 65 career victories.
- Martin moved ahead of Clemson's Bill Wilhelm who held the previous record with 64 wins over 21 seasons.
- Martin is already the ACC leader for overall wins, ACC wins and NCAA Tournament victories.

1800 & 2700 ON THE SAME DAY

- When Mike Martin secured career win No. 1,800 on April 19 at Wake Forest, it wasn't the only milestone reached on that day.
- The victory over the Demon Deacons also marked the 2,700th career win in school history.
- The Seminoles reached the mark in only their 67th year of college baseball making Florida State the fastest to reach that mark in NCAA Division I history.
- FSU joins the likes of Fordham, Texas, Southern California, Michigan, Stanford and Arizona State to reach 2,700 career victories in school history.

STEWART TO PLAY FOR TEAM USA

- DJ Stewart accepted an invite to play with the USA Baseball Collegiate National Team this summer.
- Stewart becomes the 18th Seminole to play for Team USA and the second in as many years joining Luke Weaver who played for the team last summer.
- The Collegiate National team begins play June 21.

DIVISIONAL CONFERENCE BREAKDOWN

- Since the ACC adopted divisional play in 2006, the Seminoles have posted a league record of 182-82 (.689) and have captured at least a share of eight straight Atlantic Division titles.
- Now in its ninth season of playing in divisions, FSU has posted a record of 101-35 against teams in the Atlantic Division including a mark of 53-15 at home and 48-20 on the road.
- Against Coastal Division teams, the 'Noles are 81-47 overall, 45-20 at home and 36-27 on the road.
- In the eight seasons (2007-14) that FSU has won the divisional crown, the Seminoles are averaging over 20 wins in the ACC. This includes a school record 24 wins in league action in 2008 & 2012 which ties for the most league wins with Clemson (2006) and Miami (2014).

ACC Series Victories

- The Seminoles opened league play on the right foot in 2014 winning their first five series of the season. FSU finished the year taking 8-of-10 series in 2014.
- FSU concluded the 2014 regular season claiming eight of 10 series. The Seminoles registered sweeps over NC State, Boston College and Notre Dame, while taking 2-of-3 from Maryland, Clemson, Wake Forest, North Carolina and Duke.
- The two series losses came to Georgia Tech (in Atlanta) and Virginia (in Tallahassee).
- Dating back to the start of the 2011 season, FSU has

won 32 of 40 league series.

- The Seminoles saw their streak of consecutive ACC series victories at home come to an end at 13 straight after dropping 2-of-3 from Virginia (April 25-27, 2014).
- Prior to the Virginia loss, the last time FSU lost an ACC series at home was May 19-21, 2011 against Clemson when the Tigers took games 2 & 3 (7-4 & 8-5).

ACC SERIES STREAKS

- Florida State has put together quite an impressive streak of winning series against ACC opponents.
- Since joining the league in 1992, the Seminoles have won 155 of a possible 204 league series good for a 76.0% success rate.
- What's even more impressive is that Florida State has never loss more than half of the ACC series they have played in a single season a span now covering 24 years after sweeping Notre Dame (Apr. 4-6).
- The only year the Seminoles won every ACC series was 1999 when Florida State was a perfect 8-for-8.
- The last time FSU lost an ACC series to a team that did not qualify for the NCAA Tournament was in 1994 when the Seminoles lost 2-of-3 from Duke in Tallahassee (1-4, 11-7, 4-5).

FINE ACC START

- Florida State reached the halfway point of the ACC season with a 13-2 record marking the Seminoles best start in the league since opening the 2012 campaign at 14-1
- The Seminoles went on to finish atop the Atlantic Division standings in 2014 with a 21-9 record marking the second straight year FSU reached 20 wins and the third time in the last four years.
- This season marks the seventh time in school history that Florida State has opened play in the ACC with a record of 13-2 or better since joining the league in
 - 2014 Start: 13-2..... Finish: 21-9 (1st Atlantic)
 - 2012 Start: 14-1..... Finish: 24-6 (1st Atlantic)
- 2008 Start: 14-1..... Finish: 24-6 (1st Atlantic)
- 2001 Start: 14-1..... Finish: 20-4 (1st)
- 1999 Start: 14-1.....Finish: 22-2 (1st)
- 1998 Start: 13-2..... Finish: 18-4 (1st)
- 1996 Start: 15-0.....Finish: 19-5 (1st)

THERE IS NO PLACE LIKE HOME

- Florida State put together a home record of 25-7 following the 2014 regular season schedule.
- Last year, the Noles went 35-5 on their home turf.
- FSU has reached the 30-win plateau at home 28 times since Mike Martin became head coach in 1980 including 11 times since 1999.
- The most home wins in the Martin era came in 1986 when FSU finished the season 45-4.
- In the NCAA Tournament, FSU is 99-37 at home including a streak of 16 straight regional wins inside the friendly confines of Dick Howser Stadium.

67 & Counting

- Florida State first fielded an intercollegiate baseball program in 1948.
- Since that very first team took the field, no Seminole baseball team has ever posted a losing record.
- The Seminoles extended their current streak of consecutive winning seasons to 67 in row in 2014 following an extra inning victory over Wake Forest on April 19

14 ACC STANDINGS

Atlantic Division				
Team	ACC		Overall	
Florida State	21-9-0	.700	43-15-0	.741
Clemson	15-14-0	.515	36-23-0	.610
Maryland	15-14-0	.517	36-21-0	.632
Wake Forest	15-15-0	.500	30-26-0	.536
NC State	13-17-0	.433	32-23-0	.582
Boston College	10-20-0	.333	22-33-0	.400
Notre Dame	9-21-0	.300	22-31-0	.415

	<u>Coasta</u>	<u>l Divisio</u>	<u>n</u>	
Team	ACC		Overall	
Miami	24-6-0	.800	41-17-0	.707
Virginia	22-8-0	.733	44-13-0	.772
Duke	16-14-0	.533	33-25-0	.569
North Carolina		.500	34-25-0	.576
Georgia Tech	14-16-0	.467	36-25-0	.590
Pittsburgh	11-19-0	.367	22-30-0	.423
Virginia Tech	9-21-0	.300	21-31-1	.406
* updated throug	h (5/18/14)			

2014 NCAA Tournament Seeds

- 1. Florida State, Miami, Virginia 2. Maryland
- 3. Clemson, Georgia Tech, North Carolina

Upcoming NCAA Tournament Games May 30 - June 2 (Friday-Monday)

Tituay, May 50	
Maryland vs Old Dominon (Columbia)	1:00 pm
Clemson vs. Oregaon (Nashville)	1:00 pm
North Carolina vs Long Beach St. (Gainesville)	.1:00 pm
Bucknell at Virginia	2:00 pm
Georgia Tech vs Washington (Oxford)	4:00 pm
Georgia Southern at Florida State	.6:00 pm
Bethune-Cookman at Miami	7:00 pm

2014 ACC PRESEASON POLL

Atlantic Division					
School	Points	2013 Record			
1. Florida State (9)	93	47-17 (20-10)			
2. NC State (5)	88	50-16 (19-10)			
3. Clemson	70	40-22 (18-12)			
4. Maryland	48	30-25 (11-19)			
5. Notre Dame	40	*34-24 (10-14)			
Wake Forest	36	28-27 (9-20)			
7. Boston College	17	12-40 (4-25)			

Coastal Division				
School	Points	2013 Record		
1. Virginia (12)	96	50-12 (22-8)		
2. North Carolina (2)	84	59-12 (21-7)		
3. Miami	66	37-25 (14-16)		
4. Georgia Tech	57	37-27 (15-15)		
5. Duke	36	26-29 (9-21)		
6. Virginia Tech	35	40-22 (15-14)		
7. Pittsburgh	18	*42-17 (18-6)		
* denotes BIG EAST reco	rds			

ACC Overall Champion
Virginia (10), Florida State (4)

(#) denotes first place divisional votes

DOUBLE TROUBLE

- Florida State has played in its share of doubleheaders the last two seasons including five in 2014 and five last year.
- The way the Seminoles have responded to playing in those doubleheaders this year is what is impressive sweeping all five including four against ACC foes - NC State, at Clemson, at Boston College and Notre Dame.
- · Over the last two years, FSU is 16-4 when playing doubleheaders.

SHUTOUTS ON THE YEAR

- FSU registered its seventh shutout of the season after blanking Duke in Tallahassee 3-0 on May 15.
- Florida State's shutout over Virginia on April 26 snapped the Cavaliers' streak of scoring at least one run in consecutive games at 156.
- FSU has posted shutouts against Niagara, Maryland, at Boston College, Stetson, Virginia, at North Carolina and Duke
- Florida State has now registered seven shutouts in each of the last three seasons and 29 total since 2010.

PITCHING UNDER MARTIN

• Heading into the NCAA Tournament, the 2014 Seminole pitching staff is once again making a push to become one of the bests at Florida State since Mike

AVG

AB

Martin became head coach in 1980.

- · FSU's 3.02 ERA currently sits tied for the fifth lowest in the Martin era, 10 points higher than last year's club that finished the year with a 2.92 ERA.
- · Last year's pitching staff finished with the third lowest ERA in the Martin era and the lowest since the 1995 squad posted a 2.72 ERA.
- In his 35 years of serving as head coach at Florida State, Martin has had four pitching staffs finish a season with an ERA below 3.00.
- · Here is a look at how the 2014 staff compared to the other top pitching staffs under Martin in terms of ERA:

BB-SO

YEAR	ERA	W-L-T	IP	ER	so
• 1995	2.72 .	53-16	621.1	188	628
• 1993	2.90 .	46-19	589.0	190	620
• 2013	2.92 .	47-17	567.2	184	501
• 2003	2.96 .	54-13-1	613.2	202	569
• 2014	3.02	43-15	525.0	176	. 420
• 1992	3.02	49-21	617.2	207	629
• 1989	3.06 .	54-18	647.2	220	657

• Through 58 games in 2014, FSU's pitching staff ranks second in the ACC in ERA.

LATE INNING BARRAGE

RBI

• Florida State has outscored its opponents 173-54 from the seventh inning on in 58 games this year.

2B-3B-HR

Niagara	.347	95	30	33	28	10-0-1	22-10
Jacksonville	.338	68	18	23	15	6-2-1	13-16
Georgia	.290	62	18	18	17	5-0-1	18-13
Miami	.272	103	24	28	22	7-1-0	16-22
USF	.235	68	9	16	8	3-0-1	7-18
Maryland	.269	93	23	25	21	7-1-0	15-19
UCF	.330	109	32	36	29	7-2-3	21-15
NC State	.325	114	23	37	00	6-1-2	19-34
Florida	.198	96	2	19	2	1-0-2	13-23
Clemson	.284	109	18	31	18	8-0-2	19-27
Boston College	.227	97	27	22	26	4-1-1	21-23
Florida Gulf Coast	.250	32	8	8	8	0-0-1	3-7
Notre Dame	.302	106	23	32	23	6-1-5	28-23
Georgia Tech	.204	98	12	20	11	4-1-1	15-29
Wake Forest	.267	116	13	31	13	4-0-0	15-29
Stetson	.341	91	26	31	22	10-1-0	11-12
Virginia	.232	95	13	22	13	4-0-1	12-31
Minnesota	.320	93 97	15	31	13	6-1-1	5-15
North Carolina	.274	106	21	29	15	7-0-0	15-31
Duke	.274	93	17	29 26	17	7-0-0 4-0-1	14-19
ACC Tourney	.223	93	16	21	17	1-0-2	17-17
NCAA Regional	.223	94	10	21	14	1-0-2	1/-1/
1,011111081011111							
			PITCH	IINC			
	W-L	ERA	IP	H	R	ER	BB-SO
Niagara	3-0	1.04	26.0	12	3	3	10-21
Jacksonville	2 -0	3.50	18.0	16	7	7	6-16
Georgia	2-0	3.50	18.0	18	7	7	8-16
Miami	2-1	2.33	27.0	22	11	7	7-20
USF	2-0	1.00	18.0	13	2	2	5-17
Maryland	2-1	2.33	27.0	17	8	7	2-28
UCF	2-1	6.00	27.0	31	19	18	19-28
NC State	3-0	2.61	31.0	33	11	9	11-36
Florida	0-3	4.32	25.0	22	15	12	13-24
Clemson		7.34	45.0		13		
	2-1	4 15	26.0	25	13	12	8-10
	2-1 3-0	4.15	26.0 27.0	25 17	13	12 7	8-10 6-18
Boston College	3-0	2.33	27.0	17	8	7	6-18
Boston College Florida Gulf Coast	3-0 1-0	2.33 2.00	27.0 9.0	17 5	8	7 2	6-18 3-9
Boston College Florida Gulf Coast Notre Dame	3-0 1-0 3-0	2.33 2.00 3.30	27.0 9.0 30.0	17 5 34	8 3 12	7 2 11	6-18 3-9 8-21
Boston College Florida Gulf Coast Notre Dame Georgia Tech	3-0 1-0 3-0 1-2	2.33 2.00 3.30 6.48	27.0 9.0 30.0 25.0	17 5 34 30	8 3 12 21	7 2 11 18	6-18 3-9 8-21 9-16
Boston College Florida Gulf Coast Notre Dame Georgia Tech Wake Forest	3-0 1-0 3-0 1-2 2-1	2.33 2.00 3.30 6.48 2.70	27.0 9.0 30.0 25.0 30.0	17 5 34 30 23	8 3 12 21 9	7 2 11 18 9	6-18 3-9 8-21 9-16 10-23
Boston College Florida Gulf Coast Notre Dame Georgia Tech Wake Forest Stetson	3-0 1-0 3-0 1-2 2-1 3 -0	2.33 2.00 3.30 6.48 2.70 1.67	27.0 9.0 30.0 25.0 30.0 27.0	17 5 34 30 23 17	8 3 12 21 9 7	7 2 11 18 9 5	6-18 3-9 8-21 9-16 10-23 8-21
Boston College Florida Gulf Coast Notre Dame Georgia Tech Wake Forest Stetson Virginia	3-0 1-0 3-0 1-2 2-1 3-0 1-2	2.33 2.00 3.30 6.48 2.70 1.67 2.89	27.0 9.0 30.0 25.0 30.0 27.0 28.0	17 5 34 30 23 17 30	8 3 12 21 9 7 9	7 2 11 18 9 5 9	6-18 3-9 8-21 9-16 10-23 8-21 5-18
Boston College Florida Gulf Coast Notre Dame Georgia Tech Wake Forest Stetson Virginia Minnesota	3-0 1-0 3-0 1-2 2-1 3-0 1-2 3-0	2.33 2.00 3.30 6.48 2.70 1.67 2.89 2.33	27.0 9.0 30.0 25.0 30.0 27.0 28.0 27.0	17 5 34 30 23 17 30 25	8 3 12 21 9 7 9	7 2 11 18 9 5 9 7	6-18 3-9 8-21 9-16 10-23 8-21 5-18 9-23
Boston College Florida Gulf Coast Notre Dame Georgia Tech Wake Forest Stetson Virginia Minnesota North Carolina	3-0 1-0 3-0 1-2 2-1 3-0 1-2 3-0 2-1	2.33 2.00 3.30 6.48 2.70 1.67 2.89 2.33 2.08	27.0 9.0 30.0 25.0 30.0 27.0 28.0 27.0 26.0	17 5 34 30 23 17 30 25 21	8 3 12 21 9 7 9 7	7 2 11 18 9 5 9 7 6	6-18 3-9 8-21 9-16 10-23 8-21 5-18 9-23 9-19
Boston College Florida Gulf Coast Notre Dame Georgia Tech Wake Forest Stetson Virginia Minnesota North Carolina Duke	3-0 1-0 3-0 1-2 2-1 3-0 1-2 3-0 2-1 2-1	2.33 2.00 3.30 6.48 2.70 1.67 2.89 2.33 2.08 4.00	27.0 9.0 30.0 25.0 30.0 27.0 28.0 27.0 26.0 27.0	17 5 34 30 23 17 30 25 21 25	8 3 12 21 9 7 9 7 7 7	7 2 11 18 9 5 9 7 6 12	6-18 3-9 8-21 9-16 10-23 8-21 5-18 9-23 9-19
Boston College Florida Gulf Coast Notre Dame Georgia Tech Wake Forest Stetson Virginia Minnesota North Carolina Duke ACC Tourney	3-0 1-0 3-0 1-2 2-1 3-0 1-2 3-0 2-1	2.33 2.00 3.30 6.48 2.70 1.67 2.89 2.33 2.08	27.0 9.0 30.0 25.0 30.0 27.0 28.0 27.0 26.0	17 5 34 30 23 17 30 25 21	8 3 12 21 9 7 9 7	7 2 11 18 9 5 9 7 6	6-18 3-9 8-21 9-16 10-23 8-21 5-18 9-23 9-19
Boston College Florida Gulf Coast Notre Dame Georgia Tech Wake Forest Stetson Virginia Minnesota North Carolina Duke	3-0 1-0 3-0 1-2 2-1 3-0 1-2 3-0 2-1 2-1	2.33 2.00 3.30 6.48 2.70 1.67 2.89 2.33 2.08 4.00	27.0 9.0 30.0 25.0 30.0 27.0 28.0 27.0 26.0 27.0	17 5 34 30 23 17 30 25 21 25	8 3 12 21 9 7 9 7 7 7	7 2 11 18 9 5 9 7 6 12	6-18 3-9 8-21 9-16 10-23 8-21 5-18 9-23 9-19

SERIES STATS VS. '14 OPPONENTS BATTING

R

GOLDEN PERFORMANCES

Here is a look at how Florida State has fared when wearing the gold uniforms dating back to 2009:

	^denotes walk-off win; *NCAA Tourney
2009 (6-	
Feb. 22	HofstraW, 10-4
Mar. 8	Boston College L, 5-12
Mar. 22	Clemson^W, 7-4
Apr. 12	North Carolina^W, 9-8
Apr. 26	Wake ForestW, 14-10
May 3	Virginia TechW, 9-4
May 31	Ohio State*W, 37-6
2010 (10	<u>-0)</u>
Feb. 21	Georgia StateW, 12-2
Feb. 28	HofstraW, 14-4
Mar. 7	GeorgiaW, 17-5
Mar. 14	Virginia
Mar. 28	MarylandW, 9-5
Apr. 4	Virginia TechW, 9-6
Apr. 25	Miami^
May 2	LeMoyne W, 17-1
May 16	NC State(7) W, 12-9
June 13	Vanderbilt*W, 7-6
2011 (8-2	
Feb. 20	VMI
Feb. 27	HofstraW, 7-0
Mar. 13	Boston College^
Mar. 27	Wake Forest
Apr. 10	North Carolina L, 6-7
Apr. 24 May 8	Duke W, 13-9 UCF W, 6-1
June 5	Alabama* W, 11-1
June 12	Texas A&M*
June 13	Texas A&M*L, 2-11
2012 (12	
Feb. 19	HofstraW, 13-6
Feb. 26	FIU
Mar. 4	Maine
Mar. 4	Maine
Mar. 18	Virginia
Apr. 1	Virginia Tech
Apr. 22	Miami^(10) W, 8-7
Apr. 29	Rhode Island^W, 6-5
May 6	MarylandW, 9-2
June 3	Samford* W, 5-2
June 10	Stanford*W, 18-7
June 17	Stony Brook*W, 12-2
2013 (9-	1)
Feb. 17	Rhode Island^(10) W, 8-6
Feb. 24	USF W, 8-0
Feb. 24	USF W, 5-2
Mar. 3	VillanovaW, 2-1
Mar. 10	Boston CollegeW, 9-1
Mar. 24	Georgia TechW, 8-6
Apr. 28	Wake ForestW, 11-2
May 5	UCF^W, 5-4
June 2	Troy*W, 11-4
June 9	Indiana*L, 6-11
2014 (6-	
Feb. 16	Niagara(8) W, 13-0
Mar. 2	Miami W, 13-6
Mar. 9	MarylandW, 7-0
Apr. 6	Notre Dame - GM 1
Apr. 6	Notre Dame - GM 2
Apr. 27	Virginia L, 3-4
May 4	MinnesotaW, 7-1

14 HONORS & AWARDS

Preseason All-Americans

Luke Weaver	Baseball America (1st)
	Collegiate Baseball (2nd)
Perfect	Game (2nd), NCBWA (3rd)

Jameis Winston.....Baseball America (3rd)

All-ACC Honorees

DJ Stewart, OF	. Player of the Year, First Team
Jose Brizuela, 3B	First Team
John Nogowski, 1B	First Team
Luke Weaver, SP	First Team
Josh Delph, OF	Third Team
Gage Smith, RP	Third Team

Dick Howser Trophy

DJ Stewart.....Semifinalist

Golden Spikes Award

DJ StewartP	reseason & Midseason Watch List
	Semifinalist
Luke WeaverP	reseason & Midseason Watch List

Senior CLASS Award

Gage Smith......Watch List Candidate

Pitcher of the Year

Gage Smith...... Watch List

Capital One Academic All-District IV

Mike Compton, P	. First Team
Josh Delph, OF	. First Team
Gage Smith, P	. First Team
DJ Stewart, OF	. First Team

Baseball America Top 50 Prospects (by class)

Ben DeLuzio	FR - 12th
Jameis Winston	SO - 20th
D.J. Stewart	SO - 22nd
Luke Weaver	JR - 6th
Peter Miller	SR - 18th
Justin Gonzalez	SR - 29th

Perfect Game Top 100

FR - 24th
FR - 97th
SO - 7th
SO - 36th
JR - 12th
SR - 19th
SR - 36th

Weekly Honors

Jose BrizuelaACC Player of the Week - Mar. 3
Luke Weaver ACC Pitcher of the Week - Mar. 17
ACC Pitcher of the Week - Mar. 31
Casev SmitACC Player of the Week - Apr. 7

- FSU has scored three or more runs in an inning from the seventh inning on 29 different times this year.
- The Seminoles are 37-1 when leading a game after seven innings of play

OUTFIELD ASSISTS

- Florida State enters the NCAA Tournament with nine outfield assists including a team-high three from right fielder Josh Delph.
- The Seminoles went through the first three months of the season compiling just three outfield assists.
- Since May, FSU has six outfield assists including five in its last seven games.
- DJ Stewart recorded two assists against Virginia in the ACC Tournament marking the first time a Seminole had two outfield assists in the same game since Seth Miller at two at Miami on April 6, 2013.
- The Seminoles recorded 17 outfield assists last year including 10 from Seth Miller.

A Run At No. 1

- Florida State had a run of four straight weeks of being ranked No. 1 in the nation (March 17 April 7).
- $\bullet\,$ FSU posted a record of 10-6 when ranked No. 1 this year.
- Before this year, the last time FSU earned the No. 1 ranking was May 21, 2012 when the Seminoles entered the ACC Tournament as the top-ranked team in the nation. FSU went on to play in the College World Series that year.
- FSU made its first appearance at No. 1 in 2012 on April 9 in the USA Today Coaches, Baseball America and NCBWA polls.
- That year the Seminoles held the No. 1 ranking in the Baseball America poll for seven consecutive weeks; a total of six weeks in the USA Today Coaches poll; five total weeks in the NCBWA poll; and one week by Collegiate Baseball.
- UVa is the lone No. 1 team that FSU has played in 2014 as the Noles are 1-2 vs. a top-ranked team this year.

WALK-OFF HITS IN 2014

- Jose Brizuela delivered a walk-off base hit down the line in left in the 13th inning to lead Florida State to a 9-8, come-from-behind victory over No. 7 NC State in game two of a doubleheader on March 15.
- With the game tied at eight and the winning run at second base, Brizuela took the first pitch he saw down the line in left for the game-winning single.
- It marked his first career walk-off hit, the first by FSU in 2014 and the first for the Seminoles since Stephen McGee's run scoring single in the bottom of the ninth against UCF at home on May 5, 2013.
- Casey Smit registered his first career walk-off hit on April 4 against Notre Dame. With the game tied 7-7 in the bottom of the 12, Smit laced an RBI single to left scoring Gage West from third for the game-winner.
- Smit's walk-off hit was the second by a Seminole hitter in 2014.
- John Nogowski joined the ranks of walk-off hits in 2014 with his ninth inning single against Minnesota in game one of a doubleheader. Nogowski drilled a 0-2 pitch through the left side of the infield with the winning run at third and the game tied 4-4 for his first career game-winning hit.

ROAD WARRIORS

- Road wins are always hard to come by and this year Florida State is 18-8 away from the friendly confines of Mike Martin Field at Dick Howser Stadium.
- FSU is outscoring the opposition 168-98 through

26 road games while hitting .264 as a team. On the mound, the Seminoles have posted a team ERA of 3.33, while opponents are hitting .238.

- FSU started the 2014 season winning its first five road contests something they haven't done since 2012 when the Seminoles swept the three game series at Georgia Tech and won the first two games of the series at Boston College.
- What's even more impressive are the fans coming out to see the Seminoles on the road as FSU has set record crowds at Jacksonville, USF and UCF, while the 5,657 out hand in Gainesville tied for the 10th largest crowd in school history.
- A crowd of 10,125 were on hand at the Baseball Grounds of Jacksonville to see game two between Florida State & Florida the third largest crowd to witness a game at the Grounds between those two schools.
- At Stetson on May 6, FSU played in front of the fourth largest crowd at Conrad Park with 2,883 on hand.
- For the year, FSU's average road attendance is 3,261 through 25 dates. A number that would rank as the 16th highest nationally.

SUNSHINE STATE SUCCESS

- Florida State completed the 2014 regular season with a record of 12-5 against schools from the state of Florida
- Last year, FSU posted series victories over all seven schools they faced (Jacksonville, Miami, FGCU, UF, USF, UCF & Stetson).
- The Noles finished the regular season 17-2 against schools from the Sunshine State a season ago.
- Dating back to the start of the 2011 season, FSU is 53-16 against its in-state rivals.
- Here is a look at the Florida schools FSU will play this year:

• vs. Jacksonville (Atlantic Sun)(2-	-0)
• vs. Miami (ACC)(2-	-1)
• vs. USF (American)(2-	-0)
• vs. UCF (American)(2-	-1)
• vs. Florida (SEC)(0-	-3)
• vs. Florida Gulf Coast (Atlantic Sun)(1-	-0)
• vs. Stetson (Atlantic Sun)(3-	-0)

COMPLETE GAMES

- Three different Florida State pitchers have registered a complete game in 2014 including two by shutouts and two by Luke Weaver.
- Mike Compton pitched the first on March 9 against Maryland, followed by Brandon Leibrandt on March 22 (G1) at Clemson and then Luke Weaver on March 28 (G1) against Boston College in Rhode Island.
- Weaver tossed his second complete game of the season at Wake Forest on April 18 allowing just three hits, a walk and one run as he struck out seven in a 3-1 victory.
- Weaver became the first Seminole to register two complete games in a season since Sean Gilmartin threw two during his freshman campaign in 2009.
- Compton and Weaver each have thrown a complete game shutout in 2014.
- The four total complete games by Florida State are the second most in the ACC trailing only Notre Dame, who has five.
- The last time FSU's pitching staff registered three or more complete games came during the 2002 season as the Seminoles registered four (Matt Lynch 3; Blair Varnes 1).
- The last time three different pitchers threw a com-

ACC STAT LEADERS

(As of May 28, 2014)

(As of May 28, 2014)	1
Individual Batting (Average)	
DJ Stewart, So1st	348
Jose Brizuela, Jr 11th	
John Nogowski, Jr18th	311
, 3 ,,	
Individual Pitching (ERA)	
Gage Smith, Sr 6th	2.08
Luke Weaver, Sr 17th	2.66
Hits	
Jose Brizuela, Jrt-7th	69
Dung Casuad	
Runs Scored John Nogowski, Jrt-4th	47
Jose Brizuela, Jrt-7th	
DJ Stewart, Sot-7th	
2) 5(6) 4(1) 5(7)	
Home Runs	
DJ Stewart, Sot-7th	7
Triples	
Ben DeLuzio, Fr t-2nd	5
Doubles	
DJ Stewart, So t-2nd	
Justin Gonzalez, Srt-8th	16
Runs Batted In	
John Nogowski, Jrt-1st	19
DJ Stewart, So 3rd	48
b) stewart, so	
Stolen Bases	
Ben DeLuzio, Frt-8th	16
Walks	
Justin Gonzalez, Sr 3rd	
John Nogowski, Jr 5th	
DJ Stewart, So 8th	38
T-4-1 D	
Total Bases DJ Stewart, So 6th	105
D) Stewart, 50 0til	103
On Base Percentage	
DJ Stewart, So1st	469
Casey Smit, Sr 7th	436
John Nogowski, Jr 8th	433
Slugging Percentage	
DJ Stewart, So1st	561
¥47*	
Wins Luke Weaver, Jrt-3rd	0
Luke weaver, jrt-3rd	
Strikeouts	
Luke Weaver, Jr 8th	81
Edice (veaver,)1.	
Innings Pitched	
Luke Weaver, Jr t-2nd	101.1
Appearances	
Gage Smith, Sr1st	38
Saves	_
Jameis Winston, Sot-8th	/
Complete Comes	
Complete Games Luke Weaver, Jrt-3rd	າ
Lake Weaver, Jr51d	2
Team Batting3rd	278
Team Pitching2nd	3.02
Team Fielding 6th	970

plete game came in 2001	(Trent	Peterson,	Matt	Lynch
and Blair Varnes).				

- Compton scattered just two hits, both two-out singles, and did not walk a batter in 9.0 innings of work. He finished with a career-high 10 strikeouts in his first career complete game.
- The complete game shutout was the first by a Seminole pitcher since Rhett James blanked Virginia 8-0 in Charlottesville back on May 7, 2004.
- Leibrandt's came against Clemson in an 11-1 victory. He allowed an unearned run on four hits as he walked two and struck out one.
- It marked his second career complete game and first covering nine innings. His first came in an eight-inning loss at Virginia back on April 20, 2013.
- Weaver became the third Seminole pitcher to throw a complete game in 2014.
- Weaver's complete game, one-hit shutout was the first of his career in a 6-0 win over Boston College.

NINTH INNING RALLY

- Florida State made the improbable ninth inning comeback in the second game against Boston College at the University of Rhode Island on March 28.
- Trailing 7-2, the Seminoles scored nine runs in the inning capped by John Nogowski's grand slam to break a 7-7 tie.
- It marked the most runs scored by the Seminoles in the ninth inning since plating 11 against Maryland in College Park back on May 11, 2003. Trailing 7-6 in that game, FSU defeated Maryland 17-7.

NICE CROWDS

- The Florida State/Miami series drew 18,094 over its three-game series from Feb. 28 Mar. 2.
- The mark fell just shy of the three-game attendance record set in 2008 when the FSU/UM series drew 19,062.
- Entering this week, FSU sits sixth nationally in total attendance drawing 163,069 in 32 dates, while its average of 5,095 ranks seventh.
- Florida State set records for total attendance and average attendance in 2008 with 202,132 and 4,930, respectively.
- The Seminoles have already welcomed the eighth, 10th and 15th largest crowds in school history this year vs. Miami (3/1) 6,593; vs. Georgia (2/22) 6,568; vs. Florida (4/8) 6,514.
- On the road this year, Florida State has set record crowds at Jacksonville (attd-3,000/cap-3,000), USF (3,615/3,211) and UCF (3,953/3,600).
- The Seminoles helped the Knights set a series attendance record as 7,058 was the called attendance for the two-game mid-week series. The previous record was 5,851 when the Seminoles last visited Orlando in 2011.
- For the year, FSU's average road attendance is 3,089 over 22 dates. A number that would rank as the 19th highest nationally.

BIG INNING

- Florida State has scored four or more runs in an inning 33 times in 2014.
- The biggest run producing innings for the Seminoles have come against Boston College (9 runs/9th inning), Niagara (8 runs/5th inning), Miami (7 runs/6th inning), Maryland (7 runs/8th inning) and at UCF (7 runs/7th inning).
- Last year, FSU scored four or more runs in an inning 39 times including a nine-run inning against Stetson (3/20)
- Here's a look at FSU's big innings in 2014:
 - Four-run inning......17

Five-run inning	4
Six-run inning	7
Seven-run inning	3
• Eight-run inning	1
Nine-run inning	1

Answering the Call

- Through 58 games, opponents have scored a run in just 121 of a possible 525 innings (23.0%).
- The Seminoles have answered their opponents call with a run in the next half inning 44 times (36.4%).
- Eighteen times that call has been answered from the sixth inning to the end of the game.
- Florida State answered Niagara's two-run seventh with five runs in the bottom of the inning on opening day (2/14) and then answered Georgia's run scoring fourth (2/21) with six in the bottom of the inning.
- The Seminoles performed the feat three times against Miami including in the series finale breaking a 6-6 tie with seven runs in the bottom of the sixth inning.
- Florida State also answered the call three times on the road at UCF including a pair of three-run innings in the fifth and seventh that evened the game both times with the Seminoles trailing.
- Against NC State in the series finale, the Seminoles scored twice in the bottom of the 13th after NC State scored one to take a 8-7 lead.

WALK IT OUT

- Florida State has finished no lower than third in the nation in drawing walks since 2008.
- The Seminoles have led the nation four times during that six-year span including 2008 (435), 2010 (402), 2011 (381) and 2012 (386).
- Last year, Florida State finished among the nation's best drawing 359 walks to close out the year third nationally. In 2009, the Noles finished second with 386.
- Florida State is once again being patient at the plate in 2014 drawing 319 walks through 58 games.
- The Seminoles currently lead the ACC in walks and on-base percentage at .394.
- Entering the NCAA Tournament, FSU also leads the nation in walks.
- Justin Gonzalez leads the team with 46 walks followed by John Nogowski and DJ Stewart with 42 and 38, respectively. All three rank in the top 10 in the ACC with Gonzalez sitting third.
- Including this year, Florida State has drawn 2668 walks the last seven years.

OUCH! THAT HURTS

- Florida State set the school record for hit-by-pitches posting 104 in 2013 marking the first time a Seminole team has reached triple digits in the hit-by-pitch category.
- The mark eclipsed the old school record of 97 set in 66 games during the 2001 campaign.
- $\bullet\,$ The 104 HBP led the ACC and ranked eighth nationally.
- Florida State picked up where they left off from last year registering nine hit-by-pitches in the three-game series sweep of Niagara.
- Through 58 games in 2014, FSU has recorded 81 hit-by-pitches.
- John Sansone leads all Seminoles with 17 HBPs followed by Jose Brizuela with 11.

- Justin Gonzalez tied a single-game school record when he was hit three times against Niagara (2/15) in the second game of the season. The previous single-record record was set by Karl Jernigan as he was hit three times against St. Joseph's on March 6, 2001.
- Gonzalez sits in sole possession of fifth place on FSU's all-time with 39 career hit-by-pitches.
- John Sansone is the clubhouse leader with 30 HBPs since the start of the 2013 season.
- The single-season school record for HBP is 24 by Jose Zabala set in 1997. Karl Jernigan holds the all-time school record at 61 (1998-2001).

FSU BASEBALL - AMONG THE ELITE

- Success is synonymous with Florida State Baseball as the program entered its 67th year of existence in 2014.
- In 18 of the last 23 seasons, the Seminoles have claimed the ACC regular season title or finished with the best record in the league, won the ACC Tournament title or advanced to the College World Series in Omaha. Neb.
- All of this is pretty impressive for a school that has the most wins and the highest winning percentage in Division I since 2000 and the second highest winning percentage all-time in Division I history.
- On top of all that, the most impressive stat is the fact that Florida State baseball has never endured a losing season in 66 years.

WINS SINCE 2000

1. Florida State	734
2. South Carolina	711
3. Rice	702
4. North Carolina	687
5. Texas	673
updated through 5/28/14)	

PICKIN' PARTY

- Brandon Leibrandt finished the 2013 season with 13 pick-offs the most in a single-season dating to 1996.
- He added to his career totals picking off two more base runners in his first start of the 2014 campaign against Niagara.
- The junior southpaw' has 20 career pick-offs, the most by a Seminole pitcher dating back to 1996. Tony Richie, who caught for two seasons (2002-03), tallied 14 career pick-offs.
- Here's a look at FSU's career pick-off leaders:

• 1) Brandon Leibrandt (2012-14)	20
• 2) Tony Richie (2002-03)	14
• 3) John Gast (2008-10)	13
• 4) Bryan Henry (2005-07)	12
• 4) Buster Posey (2006-08)	12

• As a team, the Seminoles have 15 pickoffs in 2014. Catcher Danny De La Calle leads the way with four pick-offs. Leibrandt has three followed by Billy Strode, Gage Smith and Luke Weaver with two apiece. Dylan Silva and Alec Byrd each have one pick-off.

ALL IN THE FAMILY

- Florida State opens the 2014 season with a familiar look to its coaching staff.
- In fact, all four coaches Mike Martin (1966), Mike Martin Jr. (1995), Mike Bell (1996) and Bryan Henry (2007) - earned their bachelor's degree from Florida

State.

- The Seminoles are one of four schools in Division I where its entire coaching staff graduated from the school they are currently coaching at. That list includes:
 - Evansville 3 coaches
- Florida State 4 coaches
- Prairie View A&M 4 coaches
- The Citadel 4 coaches

ACC PLAYER/PITCHER OF THE WEEK

- Jose Brizuela was named ACC Player of the Week on March 3 for the first time in his career as he led the Seminoles to their fifth straight regular season series victory over Miami.
- Brizuela led FSU with a .462 average posting team highs in hits (6) and RBIs (6).
- The junior third baseman tied a career-high with back-to-back three hit games in the second and third games of the series.
- Luke Weaver earned his first career ACC Pitcher of the Week honor after taking down Carlos Rodon and the NC State Wolfpack on March 14.
- Weaver picked up his fourth win in five starts working 6.1 innings in a 6-1 FSU victory.
- The DeLand, Fla., native gave up just one run on seven hits as he walked two and struck out seven. He struck out the side in the first and retired the 10 of the first 11 batters that he faced.
- Weaver earned the honor for the second time in 2014 on March 31 after tossing a complete game, one-hit shutout against Boston College in Rhode Island.
- Weaver no-hit the Eagles for 7.2 innings. It marked his first career complete game as a Seminole.
- Casey Smit was named ACC Player of the Week for the first time in his career on April 7. The senior from Tampa, Fla., hit .471 in four games with a home run and nine RBI.
- Smit recorded the walk-off hit in the bottom of the 12th against Notre Dame in game one of the series, while registering the go-ahead base hit in three of FSU's four games during the week.

First Visit to Rhode Island

- Florida State made its first ever visit to the state of Rhode Island when the Seminoles faced Boston College for a three-game conference series.
- The series, originally scheduled to play in Chestnut Hill, was switched to Bill Beck Field on the campus of the University of Rhode Island due to unplayable field conditions at BC.
- Florida State swept the three game series from Boston College outscoring the Eagles 27-8. FSU hit .227 as a team while hold BC to a .191 clip.
- FSU is no stranger to the baseball program at URI having played the Rams in back-to-back three game series in 2012 & 2013 on Mike Martin Field inside Dick Howser Stadium.

SERIES VICTORY AT CLEMSON

- Florida State swept a Saturday doubleheader against Clemson to claim its first series victory inside Doug Kingsmore Stadium since 2008.
- Prior to the three-game series sweep over the Tigers in 2008, FSU was 1-5 at Clemson.
- Florida State is now 21-31 all-time in Clemson.

WOLFPACK SWEEP

• Thanks to a walk-off RBI single by Jose Brizuela in the bottom of the 13th inning, Florida State completed the regular season series sweep of NC State.

2014 MLB ROSTERS

Four former Seminoles are currently listed on major league rosters for the 2014 season.

Those players include:

Randy Choate (1995-97)	St. Louis
Stephen Drew (2002-04)	Boston
Buster Posey (2006-08)	San Francisco
Shane Robinson (2004-06)	St. Louis

NOLES IN THE MINORS LEAGUE

(As of May 18, 2014)

Robert Benincasa . A A Adv-Potomac (Washington)
Jayce BoydAAA-Binghamton (Mets)
Robby Coles A -Savannah (Mets)
Marcus Davis A A-Eugene (San Diego)
John Gast D AAA-Memphis (St. Louis)
Sean Gilmartin A AA-New Britain (Minnesota)
Tyler Holt AAA-Columbus (Cleveland)
Sherman Johnson . A A Adv-Inland Empire (Angels)
Rafael LopezAAA-Tennessee (Cubs)
Stephen McGeeA
James RamseyDAA-Springfield (St. Louis)
D'Vo RichardsonAAA-Huntsville (Milwaukee)
Robby Scott A AA-Portland (Boston)
Scott SitzA-West Michigan (Detroit)
Tony Thomas A AA-New Britain (Minnesota)
Devon Travis A
Elih Villanueva A AAA-New Orleans (Miami)
A denotes Active; D denotes Disabled List

NOLES IN THE DRAFT

- Florida State has 12 players on its current roster who have been selected in the Major League Baseball Draft at one point in their career.
- Justin Gonzalez and Peter Miller are the only two players on the team to be drafted twice.

Ben DeLuzio	2013 - Miami (3rd)
Jameis Winston	2012 - Texas (15th)
Peter Miller	2013 - LA Dodgers (16th)
	2010 - NY Mets (38th)
Luke Weaver	2011 - Toronto (19th)
Taylor Blatch	2013 - Minnesota (27th)
Justin Gonzalez	2012 - LA Dodgers (27th)
	2009 - Houston (46th)
DJ Stewart	2012 - NY Yankees (28th)
Danny De La Calle	2013 - Texas (33rd)
Alec Byrd	2013 - Cincinnati (37th)
John Sansone	2012 - Detroit (39th)
Jose Brizuela	2011 - Cincinnati (46th)
Brandon Leibrandt	2011 - Tampa Bay (48th)

- The Seminoles outscored the Wolfpack 23-11 in the series.
- It marked the first three-game series sweep of the Wolfpack since 2009 when FSU won all three games in Raleigh.
- FSU has registered nine consecutive series victories over NC State and 12 straight series wins over the Wolfpack in Tallahassee.

DJ A HOMETOWN HERO

- DJ Stewart has thrived when playing in front of the hometown crown over in Jacksonville.
- In four games over the last two years, the Yulee, Fla., native is hitting .429 (6-for-14) with three doubles, five runs and three walks.
- Florida State is 3-1 in those four games with two wins over Jacksonville and one over Florida inside the Baseball Grounds.

NOGOWSKI SEVEN STRAIGHT HITS

- Over a three-game series against Minnesota (May 3-4), John Nogowski struck together hits in seven straight at-bats with six singles and a double.
- The last time a Seminole performed such a feat was Giovanny Alfonzo who had seven straight hits (all singles) in games against Florida and Virginia Tech in 2013.

MILLER STRIKES OUT 11

- Peter Miller struck out a career-high 11 batters in 5.0 innings of work at USF (3/4) to earn his first victory of the season.
- The senior right hander struck out at least two batters in every inning he pitched while striking out the side in the third.
- The previous high for Miller was eight set against Villanova on March 3, 2013.
- Miller became the first Seminole in 2014 to eclipse the 10-strikeout mark and is the first since Luke Weaver struck out 14 against Troy in the 2013 Tallahassee Regional game.

RACKING UP THE K'S

- · Florida State's pitching staff finished the first game of the mid-week series against USF striking out 15 Bulls hitters, while issuing just two walks.
- Eleven of those 15 strikeouts came from Peter Miller - who established a new career-high.
- · Mike Compton followed just five days later and struck out a career-high 10 batters in a complete game shutout against Maryland (3/9).
- · Miller and Compton became the fourth and fifth pitchers since the start of the 2012 season to strikeout at least 10 batters in a game.

•	Mike Compton vs. Maryland (3/9/14)10
•	Peter Miller vs. USF (3/4/14)11
•	Luke Weaver vs Troy (6/1/13)14
•	Brandon Leibrandt vs. Duke (4/13/13)10
	Brandon Leibrandt vs. Samford (6/2/12) 10

DOMINATING THE 'U'

- Florida State secured its fifth consecutive regular season series victory over Miami after taking 2-of-3 from its intra-state rival in Tallahassee (2/28-3/2).
- This marks the first time the Seminoles have performed this feat in series history - dating back to when the two teams met for a three-game series on a regular basis starting in 1972.
- FSU's previous best was four consecutive series victories from 2002 to 2003 when the Seminoles went 9-2-1.

YANKEE EXHIBITION

- Florida State fell to the Yankees 8-3 in an exhibition game at Steinbrenner Field in Tampa on Feb. 25.
- Ramsey, N.J. native Brett Knief went 3-for-3 against his favorite Major League Baseball team in pacing the Seminoles offense.
- · Casey Smit drove in all three runs with a two-out bases clearing double in the top of the sixth.
- · Eight different Seminole pitchers worked an inning against the Yankees with starter Mike Compton, Bryant Holtmann and Billy Strode all throwing a scoreless inning.
- Florida State dropped to 1-12 all-time against MLB teams and 0-3 against the Yankees.

ROAD TEST AT JU

- · Florida State passed its first road test of the year defeating Jacksonville 12-6 this past Tuesday.
- The Seminoles scored nine unanswered runs over the final four innings to beat the Dolphins for the eighth straight time and fifth in a row at Jacksonville.
- · DJ Stewart and John Sansone led the Seminole offense with three hits apiece as Sansone's two-run home run in the sixth sparked the come-from-behind victory.
- Billy Strode and Bryant Holtmann both turned in two scoreless innings in relief to keep the Seminoles in the game.

GETTING ON BASE

- Justin Gonzalez put together a nice three game stretch of getting on base in successive at-bats early in the season.
- The senior shortstop reached base in 11 consecutive at-bats over three games (2/15 - 2/18) - last two vs. Niagara and one game at Jacksonville.
- · The streak consisted of three hits, five walks and three hit-by-pitches.
- · The school record for the most consecutive times on base is 13 set by Paul Sorrento in 1985.

OPENING DAY NOTABLES

- With a 13-2 victory over Niagara, Florida State captured its 16th straight opening day victory. The Seminoles improved to 59-7-1 (.888) all-time on opening
- · When it comes to home openers all-time, FSU improved to 63-4 (.940) with only one loss coming in the last 33 years.
- Under Hall of Fame head coach Mike Martin, FSU Baseball is 32-3 on opening day.
- · Following its series sweep of Niagara, FSU extended its streak of consecutive series victories on opening weekend to 33 in a row. FSU has not lost the first series of the season since 1981.
- · Overall, Florida State is 56-2-9 in season opening

BE MY VALENTINE!

- Florida State made its 13th all-time appearance on Valentine's Day when the Seminoles opened the 2014 campaign with a 13-2 victory over Niagara.
- The Noles improved to 11-2 all-time on Valentine's Day. Prior to this year's game, the last time FSU played on Valentine's Day was in 2003 the Noles defeated Evansville at home, 13-2.

RECORD WATCH					
	CAREER PITCHING				
App	earances				
1)	Kevin Lynch136 (2002-05)				
2)	Daniel Hodges127 (2000-03)				
3)	Zach Diaz116 (1996-99)				
4)	Ricky Kimball113 (1988-91)				
5)	Gage Smith112 (2012-14)				
6)	Chris Chavez109 (1996-99)				
7)	Jimmy Marshall108 (2006-09)				
8)	Matt DiBlasi106 (2003-06)				
9)	Mike DiBlasi98 (1997-00)				
10)	Chris Roberts97 (1990-92)				
Reli	ef Appearances				
1)	Kevin Lynch				
2)	Daniel Hodges				
3)	Gage Smith				
4)	Zach Diaz				
5)	Matt DiBlasi				
٥)	Jimmy Marshall				
)				
Stril	keout to Walk Ratio				
1)	Eddie Cannon 5.29 (2003)				
2)	George Lott5.27 (1968-69)				
3)	Steve Mastin 5.23 (1968)				
4)	Mike Ziegler				
5)	Jeff Hill4.00 (1967-69)				
6)	Frank Davis				
7)	Daniel Hodges3.96 (2000-03)				
8)	Mac Scarce				
9)	Luke Weaver				
10)	Tim Davis				
CAREER HITTING					
Hit	By Pitch				
1)	Karl Jernigan61 (1998-01)				
2)	Jose Zabala46 (1995-98)				
3)	Brett Groves41 (1998-00)				
4.	FI 0				

4)	Tommy Oravetz	40 (2006-09)
5)	Justin Gonzalez	39 (2010-14)
5)	Bryan Zech	37 (2001-04)
7)	Mark Barineau	32 (1981-83)
3)	James Ramsey	31 (2009-12)
	Stuart Tapley	31 (2008-11)
	Tony Thomas, Jr	31 (2005-07)

John Sansone......30 (2013-14)

FSU HOME RUNS IN 2014		
Name Opponent (Date)	Inn	Type
1. Gage West	7th	Solo
2. John Sansoneat Jacksonville (2/18)	6th	2-run
3. DJ Stewart	3rd	2-run
4. Brett Knief at USF (3/4)	2nd	Solo
5. DJ Stewart at UCF (3/11)	7th	Solo
6. DJ Stewart at UCF (3/12)	6th	2-run
7. Gage West at UCF (3/12)	9th	Solo
8. Ben DeLuzio	3rd	Solo
9. Brett KniefNC State - (3/15 - G2)	2nd	Solo
10. Jose Brizuelaat Florida (3/18)	6th	Solo
11. DJ Stewart at Clemson (3/22 - G1)	9th	3-run
12. Justin Gonzalezat Clemson (3/22 - G2)	7th	Solo
13. Jose Brizuelavs. Florida (3/25 - Jacksonville)	9th	Solo
14. John Nogowski at Boston College (3/28 - G2)	9th	GS
15. John Nogowski Florida Gulf Coast (4/1)	4th	Solo
16. Casey Smit	3rd	2-run
17. DJ Stewart	3rd	Solo
18. DJ Stewart	5th	2-run
19. John Nogowski Notre Dame (4/6 - G1)	1st	2-run
20. John Nogowski Notre Dame (4/6 - G1)	2nd	2-run
21. DJ Stewart at Georgia Tech (4/12)	7th	2-run
22. John Sansone	3rd	2-run
23. Jose BrizuelaMinnesota (5/4)	7th	2-run
24. Justin Gonzalez	7th	2-run
25. Justin Gonzalezvs. North Carolina (5/21)	6th	Solo
26. John Nogowskivs. North Carolina (5/21)	7th	Solo

	SEMINOLE HO	ME RUN WATCH	
Player	Career	2014	Latest
Gonzalez	(2) 24	3	5/21/14
Stewart	(1) 12	7	4/12/14
Brizuela	(2) 9	3	5/4/14
Nogowski	(1) 9	5	5/21/14
Knief	(1) 3	2	3/15/14
Sansone	4	2	4/27/14
West	2	2	3/12/14
DeLuzio	1	1	3/15/14
Smit	1	1	4/4/14
Delph	1	0	3/6/13
De La Calle	0	0	
Graganella	0	0	
Howard	0	0	
Montgomery	0	0	
Mulroy	0	0	
Truluck	0	0	
Winston	0	0	
		_	

(#) Grand Slam included in the total

SEMINOLE	WALK-OFFS
(since	e 2003)

Name, Date	Walk-off Description e 1)RBI Single vs Minnesota
John Nogowski, May 3, 2014 (Game	21)RBI Single vs Minnesota
Casey Smit, April 4, 2014	RBI Single vs. Notre Dame (12th)
Jose Brizuela, March 15, 2014 (Gam	e 2)RBI Single vs. NC State (13th)
	RBI Single vs. UCF
DJ Stewart, February 17, 2013	2-Run HR vs Rhode Island (10th)
	2-Run Double vs. Rhode Island
Sherman Johnson, April 22, 2012	RBI Single vs Miami (10th)
Rafael Lopez, March 13th, 2011	RBI Sac-Fly vs Boston College
Mike McGee, June 11th, 2010 (Talla	hassee Super Regional)Solo HR vs Vanderbilt
Mike McGee, May 4th, 2010	RBI Single vs Jacksonville (13th)
Mike McGee, April 25th, 2010	2-Run HR vs Miami
	2-Run Double vs Miami
Ohmed Danesh, May 15th, 2009	2-Run HR vs Grambling State
Tommy Oravetz, April 22th, 2009	Solo HR vs UNC-Asheville (11th)
Jason Stidham, April 15th, 2009	RBI Single vs North Florida
Jason Stidham, April 12th, 2009	2-Run Single vs North Carolina
Rafael Lopez, April 10th, 2009	RBI Sac-Fly vs. North Carolina
Mike McGee, March 22th, 2009	3-Run HR vs Clemson
Mike Meschke, February 26th, 2009	RBI Single vs Auburn
Tyler Holt, April 6, 2008	RBI Single vs. Virginia (10th)
Jack Rye, April 6th, 2008	RBI Single vs Virginia (10th)
Ohmed Danesh, March 14, 2008	2-Run Single vs. Georgia Tech
Stuart Tapley, March 9th, 2008	RBI Single vs Maryland
Jack Rye, March 16th, 2007	RBI Single vs Wake Forest (11th)
Shane Robinson, May 25, 2006 (AC)	C Tourney in Jax)RBI Single vs. North Carolina
Dennis Guinn, May 18, 2006	RBI Single vs. NC State (10th)
Aaron Cheesman, May 25, 2005 (ACC	C Tourney in Jax) Sac-bunt vs. North Carolina (12th)
(to move runner from second to thin	
	RBI Single vs. North Carolina (11th)
	3-Run HR vs. North Carolina
	Safety squeeze vs. Clemson
Jack Rye, February 12, 2005	Swinging bunt vs. Auburn
	RBI Single vs. VMI
Matt Sauls, May 29, 2004 (ACC Tou	rney in Salem, Va.)Safety squeeze vs. UNC (11th)
Stephen Drew, May 26, 2004 (ACC	Tourney in Salem, Va.)RBI Single vs. NC State
	RBI Single vs. NC State (11th)
Danny Wardell, March 12, 2004	3-Run HR vs Michigan State
	RBI Single vs. Oral Roberts
	RBI Double vs. VMI
Chris Hart, March 16, 2003	Sac-bunt vs. Virginia (12th)
(to move runner to third, 1B throws	ball away)

THE LAST TIME IT HAPPENED...

HITTING

- A Seminole Hit A Grand Slam: John Nogowski at Boston College (URI), March 28, 2014 G2 (9th); Final Score: FSU 11 Boston College 7
- Florida State Hit Two Grand Slams: Stephen Drew & Jerrod Brown at Miami, April 14, 2002; Final Score: FSU 17 Miami 11
- Hit A Walk Off Home Run: DJ Stewart vs. Rhode Island, February 17, 2013, 2-run (10th); Final Score: FSU 8 Rhode Island 6 (10)
- Had A Walk Off Hit: Jose Brizuela vs. NC State, March 15, 2014 (G2), RBI single (13th);Final Score: FSU 9 NC State 8
- Florida State Hit 2 Home Runs In An Inning: Casey Smit & DJ Stewart, 3rd Inning vs. Notre Dame, April 4, 2014; Final Score: FSU 8, Notre Dame 7 (12) [1st time in 2014]
- Florida State Hit 3 Home Runs In An Inning: Tyler Holt, Stephen Cardullo, Mike McGee, 4th Inning vs. Boston College, May 9, 2010; Final Score: FSU 11 BC 6
- Florida State Hit 4 Home Runs In An Inning: Ryne Malone (2), Jack Rye, Dennis Guinn, 5th Inning, Brown, March 4, 2006; Final Score: FSU 21 Brown 5
- Florida State Hit 5 Home Runs In A Game: 5 Stephen Cardullo (3) & Mike McGee (2) vs. Virginia, May 27, 2010; Final Score: FSU 11 Virginia 4
- Florida State Hit 6 Home Runs In A Game: 6 Tyler Holt, Jason Stidham, Tony Delmonico, Ruairi O'Connor, Dennis Guinn, Parker Brunelle vs. Duquesne, February 23, 2008 (Game 1); Final Score: FSU 14 Duquesne 3
- **Florida State Hit 7+ Home Runs In A Game:** 7 T. Holt (2), M. McGee (2), S. Cardullo, S. Tapley, J. Stidham vs. Miami, April 3, 2009; **Final Score:** FSU 14 Miami 4
- A Seminole Hit An Inside-The-Park Home Run: James Ramsey vs. Hofstra, 2nd Inning, Feb. 25, 2011; Final Score: FSU 14 Hofstra 3
- A Seminole Hit Two Or More Home Runs In An Inning: Ryne Malone (2) vs. Brown, 5th Inning, March 4, 2006; Final Score: FSU 21 Brown 5
- A Seminole Led Off The Game With A Home Run: Sherman Johnson vs. Samford NCAA Regional, June 2, 2012; Final Score: FSU 8, Samford 1
- A Seminole Hit Back-To-Back Home Runs In Consecutive At-Bats: John Nogowski vs Notre Dame, April 6, 2014 (GM1); Final Score: FSU 11, Notre Dame 2
- Florida State Hit Back-To-Back Home Runs: Casey Smit & DJ Stewart, 3rd Inning vs. Notre Dame, April 4, 2014; Final Score: FSU 8, Notre Dame 7 (12) [1st time in 2014]
- Florida State Hit Back-To-Back-To-Back Home Runs: T. Holt, S. Cardullo, M. McGee, 4th Inning, vs. Boston College, May 9, 2010; Final Score: FSU 11 BC 6
- A Seminole Hit Two Home Runs In One Game: John Nogowski vs. Notre Dame, April 6, 2014 (GM1); Final Score: FSU 11, Notre Dame 2 [2nd time in 2014]
- A Seminole Hit Three Home Runs In One Game: Stephen Cardullo (3) vs. Virginia, May 27, 2010; Final Score: FSU 11 Virginia 4
- A Seminole Hit For The Cycle: Tyler Holt vs. Maryland, March 28, 2010 (In order 1B(1), 2B(2), 3B(3), HR(5); Final Score: FSU 9 Maryland 5
- A Seminole Had 5 Hits In One Game: Jayce Boyd (5-for-6) vs. Rhode Island, April 27, 2012; Final Score: FSU 17, Rhode Island 6
- A Seminole Had 6 + Consecutive Hits: John Nogowski vs Minnesota 5/3/14 5/4/14 (1B, 1B, 1B, 1B, 1B, 1B, 2B) [seven straight hits]
- A Seminole Had 7 Hits In One Game: Stephen Cardullo (7-for-9) vs. Ohio State, May 31, 2009; Final Score: FSU 37 OSU 6
- A Seminole Had 3 Doubles In One Game: DJ Stewart, (3) at North Carolina, May 9, 2014; Final Score: FSU 7 North Carolina 0
- A Seminole Had 6 RBIs In One Game: DJ Stewart (6) vs. Georgia Tech (G2), March 22, 2013; Final Score: FSU 11, Georgia Tech 3
- A Seminole Had 7 RBIs In One Game: Buster Posey (7) vs. Miami, April 28, 2007; Final Score: FSU 13 Miami 8
- A Seminole Had 8+ RBIs In One Game: Marshall McDougall (16) at Maryland, May 9, 1999; Final Score: FSU 26 Maryland 2
- Florida State Had Multiple Players With 4+ RBI: Sherman Johnson (5) & Seth Miller (4) vs. Stanford NCAA Super Regional, June 10, 2012; Final Score: FSU 18, Stanford 7
- A Seminole Stole 5 Bases In One Game: Chip Bifano (6) vs. Kearney State, April 7, 1977; Final Score: FSU 11 Kearney St. 1
- A Seminole Stole Home: John Nogowski vs. Stetson, April 23, 2014; 1st Inning Final Score: FSU 13 Stetson 3
- A Seminole Struck Out Four Or More Times In A Game: Justin Gonzalez (4) at Wake Forest, April 19, 2014; Final Score: FSU 4, Wake Forest 3 (13 innings)
- A Seminole Recorded 12 Total Bases: Stephen Cardullo (12: 1 3B, 3 2B, 3 1B) vs. Ohio State, May 31, 2009; Final Score: FSU 37, OSU 6
- A Seminole Scored 5 Runs In A Game: Jayce Boyd (5) vs. Texas A&M, June 12, 2011; Final Score: FSU 23, Texas A&M 9
- Florida State Left 15 Or More Runners On: 15 vs Notre Dame, April 4, 2014; Final Score: FSU 8, Notre Dame 7 (12) [1st time in 2014]
- An Opposing Player Hit Two Or More Home Runs In A Game: Jake Davies (2) Georgia Tech ACC Tournament, May 23, 2012; Final Score: Georgia Tech 5, FSU 4
- **An Opponent Hit Back-To-Back Home Runs:** AJ Murray & Mott Hyde Georgia Tech, ACC Tournament, 9th Inning, May 22, 2013; **Final Score:** Georgia Tech 4, FSU 3
- An Opponent Hit Back-To-Back-To-Back Home Runs: Jeroloman, McArthur and Leclerc at Florida, June 10, 2005; Final Score: UF 8 FSU 1

PITCHING

- A Seminole Pitcher Threw A No-Hitter: Chris Chavez vs. Charleston Southern, February 18, 1998; Final Score: FSU 13 CSU 0
- Florida State Was No-Hit: Terry Harvey, NC State, March 26, 1993

Final Score: NC State 8 FSU 0

- A Seminole Pitcher Threw A Complete Game: Luke Weaver at Wake Forest, April 21, 2014; Final Score: FSU 7 Wake Forest 1 [4th FSU CG in 2014]
- A Seminole Pitcher Thew A Complete Game Shutout: Luke Weaver at Boston College (URI), March 28, 2014 - Game 1 (DH); Final Score: FSU 6 BC 0 [2nd in 2014]
- A Seminole Pitcher Threw A Complete Game (7 INN or <): Sean Gilmartin vs. Grambling State, May 14, 2009; Final Score: FSU 9 GSU 1 (6 Inn, Rain)
- A Seminole Pitcher Thew A Complete Game Shutout (7 INN): Mike Hyde vs. Virginia, May 26, 2006; Final Score: FSU 11 UVA 0
- An Opposing Pitcher Threw A Complete Game: Mathew Wilson (9.0), Bucknell, May 30, 2008;Final Score: Bucknell 7 FSU 0
- Florida State Shut Out An Opponent: Duke, May 15, 2014;

Final Score: FSU 3 Duke 0 [seventh shutout in 2014]

- Florida State Was Shut Out: vs. Florida, April 8, 2014;
 - Final Score: Florida 8 FSU 0 [first time in 2014]
- A Seminole Pitcher Gave Up Three HR In a Game: Luke Weaver at Virginia, April 20, 2013; Final Score: Virginia 9 FSU 2
- A Seminole Pitcher Gave Up Four HR in a Game: Bryan Henry vs. Florida, June 10, 2005; Final Score: Florida 8 FSU 1
- A Seminole Pitcher Gave Up A Grand Slam: Hunter Scantling, April 22, 2012 to Michael Broad, Miami, 4th Inning; Final Score: FSU 8 Miami 7 (10 innings)
- A Seminole Struck Out 10 Or More Batters: Mike Compton (10) vs. Maryland, March 9, 2014; Final Score: FSU 7 Maryland 0 [second time w/10+ K in 2014]
- A Seminole Struck Out 10 Or More Batters in Consecutive Games: Sean Gilmartin 11 at Georgia, March 4, 2011; 11 vs. Boston College March 11, 2011
- A Seminole Struck Out 15 Or More Batters: Tyler Chambliss (15) vs. Maryland, March 11, 2006; Final Score: FSU 6 Maryland 2
- Florida State Walked 10 or More Batters: 10 vs. Georgia Tech, May 10, 2009 Final Score: Georgia Tech 6 FSU 5

Florida State Did Not Walk A Batter: at North Carolina, May 10, 2014;

- Final Score: FSU 10 North Carolina 2 [3rd time in 2014]

 A Seminole Pitcher Won 13+ Games In A Season: Bryan Henry, 2007, 14-2
- A Seminole Pitcher Won 20 Games In A Season: Mike Loynd, 1986, 20-1

SCORING & MISCELLANEOUS

Florida State Recorded 20 Or More Hits: 22 vs. Villanova, March 1, 2013;

Final Score: FSU 23, Villanova 5

 $\textbf{Florida State Scored 20 Or More Runs:}\ 23\ vs.\ Villanova,\ March\ 1,\ 2013;$

Final Score: FSU 23, Villanova 5

Florida State Scored 30 Or More Runs: 37 vs. Ohio State, May 31, 2009;

Final Score: FSU 37 Ohio State 6

- Florida State Scored 10 Or More Runs In An Inning: 11 (5th Inn) vs. Ohio State, May 31, 2009; Final Score: FSU 37 OSU 6
- An Opponent Scored 10 Or More Runs In An Inning: 11 (9th Inn) vs Stanford, June 14, 2008; Final Score: Stanford 16 FSU 5
- Florida State Swept A Three-Game ACC Series At Home: Notre Dame, April 4-6, 2014; Scores: 8-7 (12), 11-2, 4-3
- Florida State Swept A Three-Game ACC Series On The Road: Boston College, March 28-29, 2014 played at URI; Scores: 6-0, 11-7, 10-1
- Florida State Was Swept In An ACC Series At Home: Georgia Tech, April 21-23, 2006; Scores: 15-8, 10-4, 8-7
- Florida State Was Swept In An ACC Series On The Road: at Virginia, April 20-21, 2013; Scores: 2-9, 0-2, 2-5
- Florida State Lost An ACC Series At Home: Virginia, April 25-27, 2014; Scores: 3-5 (10), 7-0, 3-4
- Florida State Was Swept At Home: Georgia Tech, April 21-23, 2006 Scores: 8-15. 4-10. 7-8
- Florida State Was Swept In A Non-ACC Series: Florida, March 18 & 25, April 8, 2014 Scores: 1-3, 1-4, 0-8
- Florida State Played 20 or more innings: Wake Forest, May 6, 2006

Final Score: FSU 4 Wake Forest 3 (20)

- Florida State Turned a Triple Play: Virginia Tech, May 3, 2009; 3rd Inning (9-2-4) RF Ruairi O'Connor to C Parker Brunelle to 2B Jason Stidham
- Florida State Recorded A Walk-Off Win: NC State, March 15, 2014 (G2)
 - Final Score: FSU 9 NC State 8 (13 innings; Jose Brizuela RBI single w/ runners 1st/2nd)
- A Florida State Opponent Recorded A Walk-Off Win: vs. Virginia, May 25, 2013;
- Final Score: UVA 7, FSU 4 Kenny Towns 3-run HR bottom 12th (ACC Tournament)
- Committed 5+ Errors In One Game: 5 vs. ND, Apr. 4, 2014; Final Score: FSU 8, ND 7 (12)

NATIONAL POLLS

BASEBALL AMERICA

Team PS	1	2	3	4	5	6	7	8	9	10	11	12	13	14	
Oregon State2	2	4	5	4	4	6	6	6	5	5	2	2	2	1	
La-Lafayette14	14	10	7	6	5	4	4	3	2	3	3	3	3	2	
Virginia1	1	1	1	3	3	3	3	2	1	1	1	1	1	3	
Florida State 6	4	2	2	2	2	1	1	1	4	4	6	5	4	4	
Cal Poly	22	13	11	11	7	5	5	4	3	2	4	7	6	5	
Miami, Fla16	16	14	16	13	25	-	-	24	15	15	10	8	7	6	
Florida23	23	25	-	-		_	13	15	9	6	5	4	8	7	
Washington	-	-	_	_	_	_	14	9	7	7	7	6	5	8	
Indiana3	10	17	17	16	_	_	24	23	21	18	15	9	9	9	
Mississippi	-	-	25	21	20	13	23	19	13	16	11	11	11	10	
Oklahoma State	_	_			-	-		-	-	21	18	13	12	11	
Louisville20	20	20	19	17	14	14	11	13	10	13	13	10	10	12	
TCU19	19	16	22	-	-	-	-	-	-	23	17	12	13	13	
LSU9	8	7	9	8	8	8	20	16	12	9	8	15	15	14	
South Carolina7	5	3	3	1	1	2	20	5	11	11	9	17	17	15	
Houston	-	-	-	1	23	17	10	8	14	14	16	16	16	16	
Rice15	15	12	18	15	23 11	17	10	21	14	14	16	16	16	16	
Mississippi State 8	7	18	12	24	21	16	9	17	24	20	20	21	20	18	
Vanderbilt10	9	8	8	7	6	7	7	11	18	25	20	18	18	19	
Nebraska	-	-	-	-	-	-	-	-	-	-	-	-	-	20	
Kansas	-		-	-	-	-	-	-	-	-	-	-	22	21	
Texas18	18	15	10	10	15	12	8	7	6	10	19	25	25	22	
Texas Tech	-	-	-	-	-	-			-	-	21	-	-	23	
Alabama21	21	21	-	-	-	-	15	10	8	8	12	19	19	24	
Sam Houston State	-	-	20	18	16	-	-	-	-	-	-	-	-	25	
Liberty	-	-	-	-	-	-	-	-	-	-	22	22	21	-	
Pepperdine	-	-	-	-	-	-	-	-	-	-	-	-	23	-	
UC Irvine	-	-	-	-	-	-	-	-	-	-	-	23	24	-	
Texas A&M24	24	23	-	_	_	-	-	-	-	-	-	20	_	-	
Mercer	_	-	-	_	_	-	-	-	-	-	24	24	_	-	
UCF	_	_	_	_	_	_	_	_	_	_	23	_	_	_	
Kentucky	_	_	23	20	_	19	22	12	19	17	25	_	_	_	
Oregon11	11	9	14	12	12	11	19	25	23	19	_	_	_	_	
Clemson13	13	11	15	14	13	20	16	14	22	22	_	_	_	_	
Arkansas25	25	24	_	_	_	_	_	_	_	24	_	_	_	_	
UC Santa Barbara	_	_	_	23	19	15	17	22	17	_	_	_	_	_	
UNLV	_	_	_	-	-	-	25	20	20	_	_	_	_	_	
Georgia Tech	_	_	_	_	_	23	-	-	25	_	_	_	_	_	
Cal State Fullerton.4	3	5	4	9	9	9	18	18	-	_	_	_	_	_	
UCLA12				25	22	18	21		_	_	_	_	_	_	
Auburn					-	21		_	_	_	_	_	_	_	
Tennessee	_	_	_	22	18	22	_	_	_	_	_	_	_	_	
North Carolina 17	17	22	21	19	17	24	_	_	_	_	_	_	_	_	
NC State5	6	6	6	5	10	25	_	_	_	_	_	_	_	-	
San Diego	U	U	U	5	24	23	-	-	-	-	-	-	-	Ĺ	
Fresno State	-	-	24		44	-	-	-	-	-	-	-	-	-	
Kansas State22	-	-	44	-	-	-	-	-	-	-	-	-	-	-	
Kansas State22	-	-	-	-	-	-	-	-	-	-	-	-	-	-	

USA TODAY/ESPN COACHES' POLL

Team PS	1	2	3	4	5	6	7	8	9	10	11	12	13
Louisiana-Lafayette 24	t13	10	8	6	5	3	2	2	2	3	3	2	1
Oregon State3	6	4	4	7	6	5	3	4	3	2	2	1	2
Florida State5	2	2	1	1	2	1	5	5	4	4	4	5	3
Virginia6	3	5	5	2	1	2	1	1	1	1	1	3	4
LSU2	7	6	6	4	9	8	7	6	6	6	10	t8	5
Cal Poly	16	14	11	10	7	6	4	3	5	5	5	4	6
Oklahoma State 18	12	16	22	-	23	19	16	15	10	9	t6	t8	7
Florida20	-	-	-	-	20	25	18	12	12	8	13	12	8
Louisville13	t13	11	9	13	8	11	9	17	8	7	t6	7	9
TCU23	-	-	-	-	-	-	-	-	21	19	19	19	10
Indiana11	-	-	-	-	-	-	-	24	22	20	18	18	11
Rice 15	19	t19	15	11	14	20	14	11	17	16	15	16	12
South Carolina14	1	1	2	3	3	4	6	8	7	11	8	6	13
Vanderbilt8	4	3	3	5	4	7	12	14	9	10	9	10	14
Houston	-	-	24	17	13	10	15	16	18	18	16	17	15
Miami, Fla 17	23	24	-	-	-	24	17	19	t14	15	12	11	16
Mississippi	15	12	14	9	16	13	10	13	16	14	14	14	17
Oregon7	9	9	7	8	10	12	11	7	t14	12	17	15	18
Washington	_	-	_	-	22	17	13	9	13	13	11	13	19
Texas22	18	15	20	14	11	9	8	10	11	17	20	20	20
Mississippi State4	10	t19	19	16	12	21	-	22	t23	21	21	22	21
Nebraska	-	_	_	-	_	_	-	_	_	_	_	23	22
Texas Tech	-	23	25	24	25	_	24	21	19	23	23	21	23
Pepperdine	_	-	_	-	-	_	25	25	t23	_	_	_	24
Kentucky	22	21	_	t19	19	15	22	23	_	_	_	_	25
,													
Sam Houston State	24	-	23	-	-	-	-	-	-	-	-	24	-
Alabama	-	-	-	-	21	16	19	18	20	22	22	25	-
Liberty	-	-	-	-	-	-	-	-	25	-	24	-	-
UC Irvine	-	-	-	-	-	-	-	-	-	25	25	-	-
Clemson16	20	18	18	22	15	14	20	20	-	24	-	-	-
UC Santa Barbara	-	-	-	23	24	-	21	-	-	-	-	-	-
Cal State Fullerton1	5	8	13	12	t17	18	23	-	-	-	-	-	-
UCLA 10	11	22	17	15	t17	22	-	-	-	-	-	-	-
Tennessee	21	17	16	21	-	23	-	-	-	-	-	-	-
North Carolina 12	17	13	12	18	-	-	-	-	-	-	-	-	-
NC State9	8	7	10	t19	-	-	-	-	-	-	-	-	-
VCU	-	-	-	25	-	-	-	-	-	-	-	-	-
San Diego	-	25	21	-	-	-	-	-	-	-	-	-	-
Arkansas	25	-	-	-	-	-	-	-	-	-	-	-	-
Arizona State19	-	-	-	-	-	-	-	-	-	-	-	-	-
Kansas State21	-	-	-	-	-	-	-	-	-	-	-	-	-
Stanford25	-	-	-	-	-	-	-	-	-	-	-	-	-

NATIONAL POLLS

	CO	LLE	GIA	TE	BAS	SEB	all
--	----	-----	-----	----	-----	-----	-----

Team PS	1	2	3	4	5	6	7	8	9	10	11	12	13	14	15
LaLafayette23	22	13	11	10	6	1	2	1	1	3	6	3	3	2	1
Oregon State4	4	8	8	7	5	8	6	5	5	4	2	1	1	1	2
Miami, Fla13	11	17	20	18	-	-	24	20	11	11	4	5	4	3	3
Virginia 12	9	6	5	5	4	4	3	3	2	2	1	2	2	4	4
Cal Poly27	26	14	13	12	10	9	7	6	3	1	3	11	12	5	5
Indiana7	15	-	-	-	-	-	28	23	18	13	11	8	8	9	6
LSU3	3	1	4	3	7	6	16	15	14	10	9	15	15	14	7
Florida State 5	5	2	2	2	2	3	4	2	7	6	5	6	6	6	8
TCU19	19	12	28	30	27	-	-	-	-	15	13	10	9	12	9
Oklahoma State 18	18	11	12	15	20	-	-	-	20	14	12	9	7	7	10
Florida16	16	21	-	-	-	-	12	13	12	9	8	4	10	11	11
Louisville8	7	9	10	11	9	11	8	11	9	23	19	12 7	11	10	12
Washington30	27	25	18	16	16	19 12	11 20	8 17	6 13	5 12	7 10	13	13	8 13	13 14
South Carolina14	10	5	1	1	1	2	1	4	15	18	14	19	17	15	15
Houston	-	-	_	_		18	17	16	28	-	-	25	19	19	16
Rice17	17	15	29	29	21	14	18	30	24	19	23	21	20	20	17
Arizona State22	21	_	_	_	_	_	25	25	27	_	26	_	_	21	18
Vanderbilt9	8	4	6	4	3	5	5	10	16	26	25	17	14	18	19
Oregon6	6	3	9	9	8	7	14	12	10	7	15	14	18	16	20
Mississippi State2	2	18	14	23	24	16	10	21	22	20	28	18	16	17	21
Cal State Fullerton. 1	1	10	3	8	13	13	19	19	29	-	-	-	-	-	22
Arkansas	-	27	27	-	-	-	-	-	-	25	-	-	-	23	23
Nebraska	-	-	-	-	-	-	-	-	-	-	-	-	26	24	24
Pepperdine	-	-	-	-	-	-	29	24	19	17	17	22	24	-	25
Kentucky	-	-	23	21	-	17	21	18	-	21	-	-	-	-	26
Kennesaw State	-	-	-	-	-	-	-	-	-	-	-	-	-	-	27
Georgia Tech	-	-	-	-	-	-	-	-	30	-	-	-	-	-	28
Texas20	25	24	17	14	19	15	9	7	4	16	22	28	28	28	29
San Diego State	-	-	-	-	-	-	-	-	-	-	-	-	-	-	30
Sam Houston St	_	_	_	_	25	_	_	_	_	_	_	_	25	22	_
Kansas	-	-	26	-	18	-	-	-	-	-	-	-	-	25	-
Ball State	-	-	-	-	-	-	-	-	-	-	-	-	-	26	-
Texas Tech	30	26	-	26	-	-	-	-	-	-	21	27	27	27	-
Canisius	-	-	-	-	-	-	-	-	-	-	-	-	-	29	-
Creighton	-	-	-	-	-	-	-	-	-	-	-	-	30	30	-
UC Irvine	-	-	-	25	-	-	-	-	21	28	20	16	21	-	-
Alabama29	28	-	-	-	28	-	15	9	8	8	16	20	22	-	-
Liberty	-	-	-	-	-	-	-	-	-	30	30	29	23	-	-
Stony Brook	-	-	-	-	-	-	-	-	-	-	-	-	29	-	-
St. John's	-	-	-	-	-	-	-	-	-	-	-	23	-	-	-
San Diego	-	-	24	-	17	-	-	27	26	22	18	24 26	-	-	-
Duke	_	-	-	-	-	-	-	-	-	22	-	30	-	-	-
Southern Cal	-	29	_	-	-	-	-	-	-	-	24	50	-	-	_
UNLV	29		_	_	_	_	_	_	25	_	27	_	_	_	_
Seton Hall		_	22	22	22	22	22	28	23	29	29	_	_	_	_
New Mexico	_	_	_	_	_	_	_	_	_	24	_	_	_	_	_
UC Santa Barbara	-	-	-	20	15	10	13	14	17	27	-	-	-	-	-
Clemson21	20	16	30	28	26	28	23	22	-	-	-	-	-	-	-
Oklahoma	-	-	-	-	-	-	30	26	-	-	-	-	-	-	-
UCLA15	14	20	16	24	23	23	26	29	-	-	-	-	-	-	-
Auburn	-	-	-	-	29	20	27	-	-	-	-	-	-	-	-
Tennessee	-	28	19	17	14	21	-	-	-	-	-	-	-	-	-
North Carolina11	12	19	15	13	12	24	-	-	-	-	-	-	-	-	-
Maryland	-	-	-	-	-	25	-	-	-	-	-	-	-	-	-
VCU	-	-	-	-	-	26	-	-	-	-	-	-	-	-	-
	13	7	7	6	11	27	-	-	-	-	-	-	-	-	-
Baylor	-	20	- 21	10	- 20	29	-	-	-	-	-	-	-	-	-
FIU Texas A&M25	24	30 23	21	19 27	30	30	-	-	-	-	-	-	-	-	-
Fresno State	-	-	25	-	-	-	-	-	-	-	-	-	_	-	-
Arizona24		22	-	-	-	-	-	-	-	-	-	-	_	_	_
Stanford26	-		-	_	_	_	_	_	_	_	_	_	_	_	_
Kansas State28	_	_	_	_	_	_	_	_	_	_	_	_	_	_	_

NCBWA

Team PS	1	2	3	4	5	6	7	8	9	10	11	12	13	14	15
Louisiana-Lafayette 24	24	20	15	11	8	5	4	3	2	3	3	3	3	2	1
Oregon State 3	1	7	5	4	4	8	7	5	4	4	2	1	1	1	2
Virginia2	4	1	1	3	3	1	1	1	1	1	1	2	2	3	3
LSU6	5	3	7	6	6	3	10	8	8	6	5	8	8	8	4
Florida State5	3	2	2	2	1	2	3	2	5	5	6	4	4	6	5
Cal Poly29	22	17	14	12	10	9	6	6	3	2	4	6	6	4	6
Oklahoma State 19	18	14	13	19	20	24	20	18	13	9	9	7	7	7	7
Louisville14	13	12	10	10	7	10	8	10	9	13	8	5	5	5	8
Houston	-		-	30	23	17	12	11	14	12	16	14	12	12	9
Florida	20	23	_	-			19	24	18	14	14	11	14	14	10
Indiana7	16	25	26	28	_	_	-		26	24	19	19	18	18	11
South Carolina12	9	6	3	1	2	4	2	4	6	8	7	12	9	9	12
Vanderbilt 10	6	4	6	5	5	6	5	7	11	15	11	10	10	10	13
Miami, Fla 17	17	19	23	22	-	-	27	23	20	19	17	15	13	11	14
Rice	11	10	18	18	16	13	14	21	16	16	18	18	17	17	15
TCU	23	16	21	27	24	-			-	28	22	20	20	20	16
Ole Miss	26	24	17	14	15	12	18	14	12	18	15	16	16	16	17
Washington	-	-	-	-	-	-	24	20	15	11	13	13	11	13	18
Oregon 11	8	5	11	9	9	7	9	12	10	7	10	9	15	15	19
Texas	28	27	20	16	19	16	11	9	7	10	12	17	19	19	20
Nebraska	-	-	-	-	-	-	-	-	-	-	-	29	28	24	21
Mississippi State4	7	15	12	20	18	15	13	19	22	21	23	21	21	21	22
Texas Tech	,	26	30	25	29	27	26	30	25	23	21	24	23	22	23
Pepperdine		20	-			2/	20	-	28	26	25	27	29	29	24
Sam Houston St			28	24	22				20	20	-	28	26	23	25
Clemson16	15	11	19	17	17	20	15	13	21	20	26	22	25	26	26
Arkansas	25	22	27	- 17	-	-	-	-	21	20	20		23	27	27
Dallas Baptist	23	-	-											30	28
Alabama27	27	28	-	-	28	30	21	16	17	17	20	23	22	25	29
San Diego State	-	20	_		20	50	21	10	1/	1/	20	23	-	23	30
San Diego State															30
Liberty	-	-	-	-	-	-	-	-	30	-	29	26	24	28	-
UC Irvine	-	-	-	-	-	-	-	-	-	-	-	25	27	-	-
UAB	-	-	-	-	-	-	-	-	-	-	-	-	30	-	-
Mercer	-	-	-	-	-	-	-	-	-	-	-	30	-	-	-
UC Santa Barbara	-	-	-	-	-	26	23	26	23	25	24	-	-	-	-
Kentucky	30	30	22	21	27	21	22	17	24	22	27	-	-	-	-
Cal State Fullerton1	2	9	4	8	12	11	16	15	19	29	28	-	-	-	-
UCF	-	-	-	-	-	-	-	-	-	-	30	-	-	-	-
UCLA9	10	13	9	15	14	14	17	22	27	27	-	-	-	-	-
New Mexico	-	-	-	-	-	-	-	-	-	30	-	-	-	-	-
Tennessee	-	-	-	26	21	23	28	27	29	-	-	-	-	-	-
NC State8	12	8	8	7	11	18	25	25	-	-	-	-	-	-	-
Oklahoma28	29	-	-	-	30	28	29	28	-	-	-	-	-	-	-
North Carolina13	14	21	16	13	13	19	30	29	-	-	-	-	-	-	-
Texas A&M	21	18	25	23	26	22	-	-	-	-	-	-	-	-	-
Auburn	-	-	-	-	-	25	-	-	-	-	-	-	-	-	-
FIU	-	-	-	29	-	29	-	-	-	-	-	-	-	-	-
San Diego	-	-	-	-	25	-	-	-	-	-	-	-	-	-	-
Arizona State20	19	29	24	-	-	-	-	-	-	-	-	-	-	-	-
College of Charleston	-	-	29	-	-	-	-	-	-	-	-	-	-	-	-
Kansas State18	_	_	_	_	_	_	_	-	-	-	-	-	-	-	_
Florida Atlantic 30	-	_	-	_	_	_	_	-	-	-	-	-	-	-	-

	2014 STARTER	S C A M	F.DV	C A B	IF				2014 BULLPE	NGAME	PV.		F		
Data						ВВ	I/	Data		IP				BB	IV.
<u>Date</u> 2/14	Opp. (W-L-SV-ND) Niagara (W)	<u>IP</u> 6.0	<u>H</u> 0	<u>R</u> 0	ER 0	1 BB	<u>K</u> 7	<u>Date</u> 2/14	Opp. (W-L-SV-ND) Niagara (ND)	3.0	<u>H</u> 2	<u>R</u> 2	ER 2	3 3	<u>K</u>
2/14	=	6.0	4	0	0	1	5	2/14		3.0	2	1	1	1	2
	Niagara (W)			0	0	2	3		Niagara (SV)	3.0	3	0	0	2	
2/16 2/18	Niagara (W) at Jacksonville (ND)	5.0 2.0	1 6	5	5	3	0	2/16 2/18	Niagara (ND) at Jacksonville (W)	7.0	<i>5</i>	1	1	2	2 7
	, , ,			3		2	2		, , ,						5
2/21	Georgia (W)	5.0	8		3			2/21	Georgia (ND)	4.0	2	0	0	1	
2/22	Georgia (ND)	5.0	5	3	3	2	5	2/22	Georgia (W)	4.0	3	1	1	3	4
2/28	Miami (L)	6.0	6	3	1	2	7	2/28	Miami (ND)	3.0	0	0	0	1	2
3/1	Miami (W)	6.2	6	2	1	1	3	3/1	Miami (ND)	2.1	1	0	0	1	0
3/2	Miami (ND)	5.0	6	3	3	2	4	3/2	Miami (W)	4.0	3	3	2	0	4
3/4	at USF (W)	5.0	4	1	1	2	11	3/4	at USF (ND)	4.0	3	0	0	0	4
3/5	at USF (ND)	1.0	2	1	1	1	1	3/5	at USF (W, SV)	8.0	4	0	0	2	1
3/7	Maryland (W)	7.0	4	2	2	1	8	3/7	Maryland (ND)	2.0	4	1	1	0	1
3/8	Maryland (L)	7.1	6	4	3	0	8	3/8	Maryland (ND)	1.2	1	1	1	1	1
3/9	Maryland (W)	9.0	2	0	0	0	10	3/9	Maryland			ONE	_		1.0
3/11	at UCF (ND)	2.1	3	3	3	3	4	3/11	at UCF (W, SV)	6.2	12	7	7	4	10
3/12	at UCF (W)	*4.0	2	1	1	1	3	3/12	at UCF (ND)	5.0	2	0	0	2	6
3/14	NC State (W)	6.1	7	1	1	2	7	3/14	NC State (ND)	2.2	0	0	0	0	2
3/15	NC State - G1 (W)	5.1	6	1	1	3	8	3/15	NC State - G1 (ND)	3.2	3	1	1	1	4
3/15	NC State - G2 (ND)	4.1	9	6	4	1	2	3/15	NC State - G2 (W)	8.2	8	2	2	4	13
3/18	at Florida (L)	5.1	3	2	2	1	5	3/18	at Florida (ND)	2.2	3	1	1	1	2
3/21	at Clemson (L)	7.0	11	6	6	1	3	3/21	at Clemson (ND)	1.0	2	3	3	2	0
3/22	at Clemson - G1 (W)	9.0	4	1	0	2	1	3/22	at Clemson - G1			ONE			
3/22	at Clemson - G2 (ND)	5.0	6	3	3	3	4	3/22	at Clemson - G2 (W, SV)	4.0	2	0	0	0	2
3/25	vs. Florida (L)	5.0	3	3	2	5	6	3/25	vs. Florida (ND)	3.0	3	1	1	1	2
3/28	at Boston College - G1 (W)	9.0	1	0	0	2	4	3/28	at Boston College - G1			ONE			
3/28	at Boston College - G2 (ND)	5.2	8	4	3	1	2	3/28	at Boston Colege - G2 (W)	3.1	5	3	3	2	4
3/29	at Boston College (W)	6.0	3	1	1	1	4	3/29	at Boston College (SV)	3.0	0	0	0	0	4
4/1	Florida Gulf Coast (ND)	1.1	2	3	2	2	2	4/1	Florida Gulf Coast (W)	7.2	3	0	0	1	7
4/4	Notre Dame (ND)	7.2	8	4	4	1	8	4/4	Notre Dame (W)	4.1	5	3	3	3	2
4/6	Notre Dame - G1 (W)	6.0	10	1	1	1	2	4/6	Notre Dame - G1 (ND)	3.0	4	1	0	0	4
4/6	Notre Dame - G2 (W)	6.0	4	2	2	2	2	4/6	Notre Dame - G2 (SV)	3.0	3	1	1	1	3
4/8	Florida (L)	4.0	2	1	1	3	4	4/8	Florida (ND)	5.0	8	7	5	2	5
4/11	at Georgia Tech (L)	7.0	6	5	4	2	5	4/11	at Georgia Tech (ND)	1.0	0	0	0	0	0
4/12	at Georgia Tech (L)	3.2	6	5	4	2	4	4/12	at Georgia Tech (ND)	4.1	9	7	6	3	0
4/13	at Georgia Tech (ND)	0.1	4	4	4	1	1	4/13	at Georgia Tech (W, SV)	8.2	5	0	0	1	6
4/15	Jacksonville (ND)	6.0	5	1	1	1	4	4/15	Jacksonville (W)	3.0	0	0	0	0	5
4/18	at Wake Forest (W)	9.0	3	1	1	1	7	4/18	at Wake Forest		NO	ONE			
4/19	at Wake Forest (ND)	5.0	4	2	2	2	2	4/19	at Wake Forest (W)	8.0	7	1	1	3	2
4/20	at Wake Forest (ND)	4.2	4	2	2	2	7	4/20	at Wake Forest (L)	3.1	5	3	3	2	5
4/22	Stetson (W)	6.0	2	0	0	2	5	4/22	Stetson (ND)	3.0	1	0	0	0	4
4/23	Stetson (ND)	2.1	1	2	2	2	1	4/23	Stetson (W)	6.2	4	1	1	1	4
4/25	Virginia (ND)	7.0	9	3	3	0	5	4/25	Virginia (L)	3.0	4	2	2	0	1
4/26	Virginia (W)	6.1	7	0	0	1	1	4/26	Virginia (ND)	2.2	2	0	0	0	3
4/27	Virginia (L)	3.1	4	3	3	2	1	4/27	Virginia (ND)	5.2	4	1	1	2	7
5/3	Minnesota - G1 (ND)	4.1	4	1	1	0	2	5/3	Minnesota - G1 (W)	4.2	4	3	3	4	5
5/3	Minnesota - G2 (W)	7.2	7	2	2	1	4	5/3	Minnesota - G2 (SV)	1.1	2	0	0	0	3
5/4	Minnesota (ND)	2.0	4	1	1	2	1	5/4	Minnesota (W)	7.0	4	0	0	2	8
5/6	at Stetson (ND)	3.0	5	2	2	1	1	5/6	at Stetson (W)	6.0	4	2	0	2	6
5/9	at North Carolina (W)	7.0	5	0	0	2	6	5/9	at North Carolina (ND)	2.0	1	0	0	0	1
5/10	at North Carolina (W)	8.0	8	2	2	0	5	5/10	at North Carolina (ND)	1.0	0	0	0	0	2
5/11	at North Carolina (ND)	1.2	2	3	2	2	2	5/11	at North Carolina (L)	6.1	5	2	2	5	3
5/13	UCF (L)	2.1	4	4	4	2	2	5/13	UCF (ND)	6.2	8	4	3	7	3
5/15	Duke (W)	7.0	5	0	0	1	4	5/15	Duke (SV)	2.0	1	0	0	0	0
5/16	Duke (W)	5.1	7	2	2	0	4	5/16	Duke (SV)	3.2	5	6	3	1	2
5/17	Duke (L)	1.0	2	2	2	3	0	5/17	Duke (ND)	8.0	5	5	5	6	3
5/21	vs. North Carolina (W)	6.0	4	0	0	0	5	5/21	vs. North Carolina (ND)	3.0	2	1	0	1	2
5/23	vs. Maryland (L)	6.1	7	5	2	2	3	5/23	vs. Maryland (ND)	1.2	0	0	0	1	3
5/24	vs. Virginia (ND)	6.0	6	4	4	4	6	5/24	vs. Virginia (W, SV)	3.0	2	0	0	0	4
deno	tes controlled start														

1				DRIDA STA	TE GAME	-BY-GAME	BATTING	ORDER			
	Opponent	1	2	3	4	5	6	7	8	9	SP
2/14	Niagara	Delph	Gonzalez	Stewart	Knief	Brizuela	Nogowski	Sansone	DeLuzio	De La Calle	Weaver
2/15	Niagara	Delph	Gonzalez	Stewart	Knief	Brizuela	Nogowski	Sansone	DeLuzio	De La Calle	Leibrandt
2/16	Niagara	Delph	Gonzalez	Stewart	Knief	Brizuela	Nogowski	Sansone	DeLuzio	De La Calle	Compton
2/18	at Jacksonville	Delph	Gonzalez	Stewart	Knief	Nogowski	Brizuela	Sansone	DeLuzio	De La Calle	Miller
2/21	Georgia	Delph	Gonzalez	Stewart	Knief	Nogowski	Brizuela	Sansone	DeLuzio	De La Calle	Weaver
2/22	Georgia	Delph	Gonzalez	Stewart	Knief	Brizuela	Smit	Sansone	DeLuzio	De La Calle	Leibrandt
2/28	Miami	Delph	Gonzalez	Stewart	Knief	Nogowski	Brizuela	Sansone	DeLuzio	De La Calle	Weaver
3/1	Miami	Delph	Gonzalez	Stewart	Knief	Sansone	Nogowski	Brizuela	DeLuzio	De La Calle	Leibrandt
3/2	Miami	Delph	Gonzalez	Stewart	Knief	Sansone	Nogowski	Brizuela	DeLuzio	De La Calle	Compton
3/4	at USF	Delph	Gonzalez	Stewart	Knief	Nogowski	Brizuela	Sansone	DeLuzio	De La Calle	Miller
3/5	at USF	Delph	Gonzalez	Stewart	Nogowski	Brizuela	Winston	Sansone	DeLuzio	De La Calle	Burkhead
3/7	Maryland	Delph	Gonzalez	Stewart	Nogowski	Brizuela	Winston	Sansone	DeLuzio	De La Calle	Weaver
3/8	Maryland	Delph	Gonzalez	Stewart	Knief	Brizuela	Nogowski	Sansone	DeLuzio	De La Calle	Leibrandt
3/9	Maryland	Delph	Gonzalez	Stewart	Knief	Brizuela	Nogowski	Sansone	DeLuzio	De La Calle	Compton
3/11	at UCF	Delph	Gonzalez	Stewart	Knief	Brizuela	Nogowski	Sansone	DeLuzio	West	Miller
3/12	at UCF	Smit	Gonzalez	Stewart	Knief	Brizuela	Nogowski	Sansone	DeLuzio	De La Calle	Holtmann
3/14	NC State	Smit	Gonzalez	Stewart	Knief	Nogowski	Brizuela	Sansone	DeLuzio	De La Calle	Weaver
3/15	NC State - G1	Delph	Gonzalez	Stewart	Brizuela	Smit	Nogowski	Sansone	DeLuzio	De La Calle	Leibrandt
3/15	NC State - G2	Smit	Gonzalez	Stewart	Knief	Nogowski	Brizuela	Sansone	DeLuzio	De La Calle	Compton
3/18	at Florida	Delph	Gonzalez	Stewart	Knief	Nogowski	Brizuela	Sansone	DeLuzio	De La Calle	Miller
3/21	at Clemson	Smit	Gonzalez	Stewart	Knief	Brizuela	Nogowski	Sansone	DeLuzio	De La Calle	Weaver
3/22	at Clemson - G1	Delph	Gonzalez	Stewart	Nogowski	Brizuela	Knief	Sansone	Truluck	De La Calle	Leibrandt
3/22	at Clemson - G2	Delph	Gonzalez	Stewart	Nogowski	Brizuela	Knief	Sansone	West	De La Calle	Compton
3/25	vs. Florida	Delph	Gonzalez	Stewart	Nogowski	Brizuela	Knief	Sansone	Smit	De La Calle	Miller
3/28	at BC - G1	Delph	Gonzalez	Sansone	Nogowski	Brizuela	Knief	Smit	West	De La Calle	Weaver
3/28	at BC - G2	Delph	Gonzalez	Knief	Nogowski	Brizuela	Sansone	Smit	Truluck	De La Calle	Compton
3/29	at BC	Delph	Gonzalez	Knief	Nogowski	Brizuela	Smit	Sansone	Montgomery	De La Callle	Holtmann
4/1	Fla. Gulf Coast	Delph	Sansone	Brizuela	Nogowski	Knief	Smit	West	Winston	De La Calle	Miller
4/4	Notre Dame	Delph	Smit	Stewart	Nogowski	Brizuela	Knief	Sansone	DeLuzio	De La Calle	Weaver
4/6	Notre Dame - G1	Delph	Sansone	Stewart	Nogowski	Knief	Brizuela	Smit	DeLuzio	De La Calle	Compton
4/6	Notre Dame - G2	Delph	Sansone	Smit	Nogowski	Brizuela	Knief	Winston	DeLuzio	De La Calle	Holtmann
4/8	Florida	Smit	Gonzalez	Knief	Nogowski	Brizuela	Sansone	DeLuzio	Winston	De La Calle	Strode
4/11	at Georgia Tech	Smit	Gonzalez	Stewart	Nogowski	Brizuela	Knief	Sansone	DeLuzio	De La Calle	Weaver
4/12	at Georgia Tech	Delph	Gonzalez	Stewart	Nogowski	Brizuela	Knief	Sansone	DeLuzio	De La Calle	Compton
4/13	at Georgia Tech	Delph	Gonzalez	Stewart	Nogowski	Brizuela	Smit	Knief	Sansone	De La Calle	Holtmann
4/15	Jacksonville	Delph	Gonzalez	Stewart	Nogowski	Brizuela	Smit	Sansone	DeLuzio	De La Calle	Strode
4/18	at Wake Forest	Delph	Gonzalez	Stewart	Nogowski	Brizuela	Smit	Sansone	DeLuzio	De La Calle	Weaver
4/19	at Wake Forest	Delph	Gonzalez	Stewart	Nogowski	Brizuela	Knief	Sansone	DeLuzio	De La Calle	Compton
4/20	at Wake Forest	Delph	Sansone	Stewart	Nogowski	Brizuela	Knief	Smit	Gonzalez	De La Calle	Holtmann
4/22	Stetson	Delph	Smit	Stewart	Nogowski	Brizuela	Gonzalez	Sansone	DeLuzio	De La Calle	Strode
4/23	Stetson	Delph	Knief	Nogowski	Brizuela	Gonzalez	Sansone	DeLuzio	Truluck	De La Calle	Blatch
4/25	Virginia	Delph	Knief	Stewart	Nogowski	Brizuela	Sansone	Gonzalez	DeLuzio	De La Calle	Weaver
4/26	Virginia	Delph	Smit	Stewart	Nogowski	Brizuela	Sansone	Gonzalez	DeLuzio	De La Calle	Compton
4/27	Virginia	Delph	Sansone	Stewart	Nogowski	Brizuela	Gonzalez	Knief	DeLuzio	De La Calle	Holtmann
5/3	Minnesota - G1	Delph	Smit	Stewart	Nogowski	Brizuela	Sansone	Gonzalez	DeLuzio	De La Calle	Weaver
5/3	Minnesota - G2	Delph	Smit	Stewart	Nogowski	Brizuela	DeLuzio	Sansone	Gonzalez	De La Calle	Compton
5/4	Minnesota	Delph	Smit	Stewart	Nogowski	Brizuela	DeLuzio	Sansone	Gonzalez	Montgomery	Blatch
5/6	at Stetson	Delph	Smit	Stewart	Nogowski	Brizuela	DeLuzio	Sansone	Gonzalez	De La Calle	Burkhead
5/9	at North Carolina	Delph	Smit	Stewart	Nogowski	Brizuela	DeLuzio	Sansone	Gonzalez	De La Calle	Weaver
5/10	at North Carolina	Delph	Smit	Stewart	Nogowski	Brizuela	DeLuzio	Sansone	Gonzalez	De La Calle	Compton
5/11	at North Carolina	Delph	Smit	Stewart	Nogowski	Brizuela	Knief	Sansone	Gonzalez	De La Calle	Silva
5/13	UCF	Delph	Smit	Stewart	Nogowski	Brizuela	DeLuzio	Sansone	Gonzalez	De La Calle	Byrd
5/15	Duke	Delph	Smit	Stewart	Nogowski	Brizuela	DeLuzio	Sansone	Gonzalez	De La Calle	Weaver
5/16	Duke	Delph	Smit	Stewart	Nogowski	Brizuela	DeLuzio	Sansone	Gonzalez	De La Calle	Compton
5/17	Duke	Knief	Smit	Stewart	Nogowski	Brizuela	DeLuzio	Sansone	Gonzalez	De La Calle	Miller
5/21	vs. North Carolina	Delph	Smit	Stewart	Nogowski	Brizuela	DeLuzio	Sansone	Gonzalez	De La Calle	Strode
5/23	vs. Maryland	Delph	Smit	Stewart	Nogowski	Brizuela	DeLuzio	Sansone	Gonzalez	De La Calle	Compton
5/24	vs. Virginia	Delph	Knief			Brizuela	DeLuzio		Gonzalez	De La Calle	Weaver

							BY POSITIO				
	Opponent	Times (Record)	C	1B	2B	3B	SS	LF	CF	RF	DH
2/14	Niagara	1 (1-0)	De La Calle	Nogowski	Sansone	Brizuela	Gonzalez	Stewart	DeLuzio	Knief	Delph
2/15	Niagara	2 (2-0)	De La Calle	Nogowski	Sansone	Brizuela	Gonzalez	Stewart	DeLuzio	Knief	Delph
2/16	Niagara	1 (1-0)	De La Calle	Nogowski	Sansone	Brizuela	Gonzalez	Stewart	DeLuzio	Delph	Knief
2/18	at Jacksonville	3 (3-0)	De La Calle	Nogowski	Sansone	Brizuela	Gonzalez	Stewart	DeLuzio	Knief	Delph
2/21	Georgia	4 (4-0)	De La Calle	Nogowski	Sansone	Brizuela	Gonzalez	Stewart	DeLuzio	Knief	Delph
2/22	Georgia	1 (1-0)	De La Calle	Smit	Sansone	Brizuela	Gonzalez	Stewart	DeLuzio	Knief	Delph
2/28	Miami	5 (4-1)	De La Calle	Nogowski	Sansone	Brizuela	Gonzalez	Stewart	DeLuzio	Knief	Delph
3/1	Miami	6 (5-1)	De La Calle	Nogowski	Sansone	Brizuela	Gonzalez	Stewart	DeLuzio	Knief	Delph
3/2	Miami	7 (6-1)	De La Calle	Nogowski	Sansone	Brizuela	Gonzalez	Stewart	DeLuzio	Knief	Delph
3/4	at USF	8 (7-1)	De La Calle	Nogowski	Sansone	Brizuela	Gonzalez	Stewart	DeLuzio	Knief	Delph
3/5	at USF	1 (1-0)	De La Calle	Nogowski	Sansone	Brizuela	Gonzalez	Stewart	DeLuzio	Delph	Winston
3/7	Maryland	2 (2-0)	De La Calle	Nogowski	Sansone	Brizuela	Gonzalez	Stewart	DeLuzio	Delph	Winston
3/8	Maryland	9 (7-2)	De La Calle	Nogowski	Sansone	Brizuela	Gonzalez	Stewart	DeLuzio	Knief	Delph
3/9	Maryland	10 (8-2)	De La Calle	Nogowski	Sansone	Brizuela	Gonzalez	Stewart	DeLuzio	Knief	Delph
3/11	at UCF	1 (1-0)	West	Nogowski	Sansone	Brizuela	Gonzalez	Stewart	DeLuzio	Knief	Delph
3/12	at UCF	1 (1-0)	De La Calle	Nogowski	Sansone	Brizuela	Gonzalez	Stewart	DeLuzio	Knief	Smit
3/14	NC State	2 (2-0)	De La Calle	Nogowski	Sansone	Brizuela	Gonzalez	Stewart	DeLuzio	Knief	Smit
3/15	NC State - G1	1 (1-0)	De La Calle	Nogowski	Sansone	Brizuela	Gonzalez	Stewart	DeLuzio	Delph	Smit
3/15	NC State - G2	3 (3-0)	De La Calle	Nogowski	Sansone	Brizuela	Gonzalez	Stewart	DeLuzio	Knief	Smit
3/18	at Florida	2 (1-1)	De La Calle	Nogowski	Sansone	Brizuela	Gonzalez	Stewart	DeLuzio	Delph	Knief
3/21	at Clemson	3 (2-1)	De La Calle	Nogowski	Sansone	Brizuela	Gonzalez	Stewart	DeLuzio	Knief	Smit
3/22	at Clemson - G1	1 (1-0)	De La Calle	Nogowski	Sansone	Brizuela	Gonzalez	Stewart	Knief	Delph	Truluck
3/22	at Clemson - G2	1 (1-0)	De La Calle	Nogowski	Sansone	Brizuela	Gonzalez	Stewart	Knief	Delph	West
3/25	vs. Florida	1 (0-1)	De La Calle	Nogowski	Sansone	Brizuela	Gonzalez	Stewart	Knief	Delph	Smit
3/28	at BC - G1	1 (1-0)	De La Calle	Nogowski	Sansone	Brizuela	Gonzalez	Smit	Knief	Delph	West
3/28	at BC - G2	1 (1-0)	De La Calle	Nogowski	Sansone	Brizuela	Gonzalez	Smit	Knief	Delph	Truluck
3/29	at BC	1 (1-0)	De La Calle	Nogowski	Sansone	Brizuela	Gonzalez	Smit	Knief	Delph	Montgomery
4/1	Fla Gulf Coast	1 (1-0)	De La Calle	Nogowski	Sansone	Brizuela	Smit	Winston	Knief	Delph	West
4/4	Notre Dame	1 (1-0)	De La Calle	Nogowski	Sansone	Brizuela	Smit	Stewart	DeLuzio	Knief	Delph
4/6	Notre Dame - G1	, ,	De La Calle	Nogowski	Sansone	Brizuela	Smit	Stewart	DeLuzio	Knief	Delph
4/6	Notre Dame - G2	, ,	De La Calle	Nogowski	Sansone	Brizuela	Smit	Winston	DeLuzio	Knief	Delph
4/8	Florida	1 (0-1)	De La Calle	Nogowski	Sansone	Brizuela	Gonzalez	Smit	DeLuzio	Knief	Winston
4/11	at Georgia Tech	1 (0-1)	De La Calle	Nogowski	Sansone	Brizuela	Gonzalez	Smit	DeLuzio	Knief	Stewart
4/12	at Georgia Tech	11 (8-3)	De La Calle	Nogowski	Sansone	Brizuela	Gonzalez	Stewart	DeLuzio	Knief	Delph
4/13	at Georgia Tech	2 (1-1)	De La Calle	Nogowski	Sansone	Brizuela	Gonzalez	Stewart	Knief	Delph	Smit
4/15	Jacksonville	2 (2-0)	De La Calle	Nogowski	Sansone	Brizuela	Gonzalez	Stewart	DeLuzio	Delph	Smit
4/18	at Wake Forest	3 (3-0)	De La Calle	Nogowski	Sansone	Brizuela	Gonzalez	Stewart	DeLuzio	Delph	Smit
4/19	at Wake Forest	12 (9-3)	De La Calle	Nogowski	Sansone	Brizuela	Gonzalez	Stewart	DeLuzio	Knief	Delph
4/20	at Wake Forest	3 (1-2)	De La Calle	Nogowski	Sansone	Brizuela	Gonzalez	Stewart	Knief	Delph	Smit
4/22	Stetson	4 (4-0)	De La Calle	Nogowski	Sansone	Brizuela	Gonzalez	Stewart	DeLuzio	Delph	Smit
4/23	Stetson	1 (1-0)	De La Calle	Nogowski	Sansone	Brizuela	Gonzalez	Knief	DeLuzio	Delph	Truluck
4/25	Virginia	13 (9-4)	De La Calle	Nogowski	Sansone	Brizuela	Gonzalez	Stewart	DeLuzio	Knief	Delph
4/26	Virginia	5 (5-0)	De La Calle	Nogowski Nogowski	Sansone	Brizuela	Gonzalez	Stewart	DeLuzio DeLuzio	Delph	Smit
4/27 5/3	Virginia Minnesota - G1	14 (9-5) 6 (6-0)	De La Calle De La Calle	0	Sansone Sansone	Brizuela Brizuela	Gonzalez Gonzalez	Stewart	DeLuzio	Knief	Delph
5/3	Minnesota - G2			Nogowski				Stewart		Delph	Smit
5/4	Minnesota - G2	7 (7-0)	De La Calle	Nogowski Nogowski	Sansone	Brizuela Brizuela	Gonzalez Gonzalez	Stewart	DeLuzio DeLuzio	Delph Delph	Smit
	at Stetson	1 (1-0) 8 (8-0)	Montgomery De La Calle		Sansone		Gonzalez	Stewart Stewart	DeLuzio		Smit Smit
5/6 5/9	at North Carolina		De La Calle De La Calle	Nogowski Nogowski	Sansone Sansone	Brizuela Brizuela	Gonzalez	Stewart	DeLuzio	Delph Delph	Smit
5/10	at North Carolina		De La Calle	Nogowski	Sansone	Brizuela	Gonzalez	Stewart	DeLuzio	Delph	Smit
5/11	at North Carolina		De La Calle	Nogowski	Sansone	Brizuela	Gonzalez	Stewart	Knief	Delph	Smit
5/11	UCF	11 (10-1)	De La Calle De La Calle	Nogowski	Sansone	Brizuela	Gonzalez	Stewart	DeLuzio	Delph	Smit
5/15	Duke	12 (11-1)	De La Calle De La Calle	Nogowski	Sansone	Brizuela	Gonzalez	Stewart	DeLuzio	Delph	Smit
5/16	Duke	13 (12-1)	De La Calle De La Calle	Nogowski	Sansone	Brizuela	Gonzalez	Stewart	DeLuzio	Delph	Smit
5/17	Duke	4 (2-2)	De La Calle De La Calle	Nogowski	Sansone	Brizuela	Gonzalez	Stewart	DeLuzio	Knief	Smit
5/21	vs. North Carolin		De La Calle De La Calle	Nogowski	Sansone	Brizuela	Gonzalez	Stewart	DeLuzio	Delph	Smit
5/23	vs. Maryland	i í	De La Calle De La Calle	_		Brizuela	Gonzalez		DeLuzio		
5/24	vs. Maryland vs. Virginia	15 (13-2)		Nogowski	Sansone		Gonzalez Gonzalez	Stewart	DeLuzio DeLuzio	Delph Delph	Smit Knief
JI 24	vo. viigiilia	3 (2-1)	De La Calle	Nogowski	Sansone	Brizuela	Gonzalez	Stewart	DELUZIO	Delph	Knief

			2014 FL	ORIDA ST	TATE SEN	INOLE ROST	ER
	Name	Pos	B-T	Ht	Wt	Class	Hometown (Previous School)
1	Nick Graganella	OF	R-R	5-8	175	R-SO	Tallahassee, FL (Tallahassee CC)
2	Josh Delph	OF	L-L	6-0	195	JR	Bartow, FL (Bartow HS)
3	John Nogowski	1B	R-L	6-1	210	JR	Tallahassee, FL (North Florida Christian)
5	Billy Strode	LHP	L-L	6-1	185	JR	Parkland, FL (Indian River State College)
7	Luke Weaver	RHP	R-R	6-2	170	JR	DeLand, FL (DeLand HS)
8	DJ Stewart	OF	L-R	6-0	230	SO	
9	Andy Ward (x)	RHP	R-R	6-3	205	FR	Oviedo, FL (Oviedo HS)
10	Justin Gonzalez	INF	R-R	6-3	205	R-SR	Miami, FL (Columbus HS)
12	John Sansone	INF	R-R	5-11	200	SO	New Castle, PA (Neshannock HS)
13	Danny De La Calle	C	R-R	6-3	220	JR	Miami, FL (Miami Dade College)
15	Hank Truluck	INF	R-R	6-1	190	FR	Ocala, FL (Forest HS)
16	Taylor Blatch (x)	RHP	R-R	5-11	165	FR	Stuart, FL (Jensen Beach HS)
17	Mike Compton	RHP	R-R	6-2	195	R-SO	Branson, MO (Branson HS)
18	Ed Voyles (x)	RHP	R-R	6-7	205	FR	Atlanta, GA (Holy Innocents Episcopal HS)
19	Gage Smith	RHP	R-R	6-2	190	R-SR	
20	Gage West	C	L-R	6-1	205	FR	
21	Ben DeLuzio	OF/INF	R-R	6-3	190	FR	Windermere, FL (The First Academy)
24	Dylan Silva	LHP	L-L	6-1	215	SO	Lake Worth, FL (American Heritage HS)
25	Brett Knief	OF	R-R	6-1	198	R-SR	Ramsey, NJ (Seminole State College)
27	Matt Mulroy (x)	OF	R-R	6-1	215	JR	Boca Raton, FL (Palm Beach State College)
28	Lee Howard	C	R-R	6-0	200	JR	Fleming Island, FL (Fleming Island HS)
30	Will Zirzow (x)	RHP	R-R	6-5	220	FR	Jacksonville, FL (The Bolles School)
31	Alec Byrd	LHP	L-L	6-4	175	FR	Miami Shores, FL (St. Thomas Aquinas HS)
32	Ladson Montgomery	C	L-R	5-9	185	SR	St. Johns, FL (Chipola Junior College)
33	Bryant Holtmann	LHP	R-L	6-5	210	JR	Albers, IL (Breese Central HS)
							Deltona, FL (Trinity Christian Academy)
							Alpharetta, GA (Marist School)
40	Peter Miller	RHP/INF	R-R	6-2	195	SR	Lutz, FL (Cambridge Christian HS)
42	Jim Voyles (x)	RHP	R-R	6-7	205	FR	Atlanta, GA (Holy Innocents Episcopal HS)
	•						Tampa, FL (College of Central Florida)
							Bessemer, AL (Hueytown HS)
							Tampa, FL (Alonso HS)

Coaching Staff

Head Coach: Mike Martin (35th Season) Florida State (1966)

Associate Head Coach: Mike Bell (3rd Season) Florida State (1996)

Assistant Coach: Mike Martin, Jr. (17th Season) Florida State (1995)

Volunteer Coach: Bryan Henry (1st Season) Florida State (2007)

EXPERIENCE BREAKDOWN

SEMINOLE BREAKDOWN

Will **Zirzow**......Zear-Zow

<u>Breakdown by State</u>
Florida25 - Blatch, Brizuela, Burkhead, Byrd, De La Calle, Delph,
DeLuzio, Graganella, Gonzalez, Howard, Johnson, Miller,
Montgomery, Mulroy, Nogowski, Silva, Smit, Smith,
Stewart, Strode, Truluck, Ward, Weaver, West, Zirzow
Georgia
Alabama
Illinois
Missouri1 - Compton
New Jersey1 - Knief
Pennsylvania



2014 Florida State Baseball Overall Statistics for Florida State (as of May 25, 2014) (All games Sorted by Batting avg)



Record: 43-15 Home: 25-7 Away: 16-6 Neutral: 2-2 ACC: 21-9

Player	avg	gp-gs	ab	r	h	2b	3b	hr	rbi	tb	slg%	bb	hp	so	gdp	ob%	sf	sh	sb-att	ро	а	е	fld%
8 DJ Stewart	.348	51-51	187	45	65	19	0	7	48	105	.561	38	9	30	5	.469	5	0	4-5	90	2	3	.968
53 Jose Brizuela	.325	58-58	212	45	69	14	2	3	38	96	.453	21	11	37	3	.407	4	2	13-15	39	112	17	.899
3 John Nogowski	.311	58-57	206	47	64	12	1	5	49	93	.451	42	7	26	7	.433	6	0	3-6	512	58	3	.995
43 Casey Smit	.300	53-35	140	25	42	2	0	1	25	47	.336	33	3	32	4	.436	3	2	3-4	34	18	2	.963
21 Ben DeLuzio	.287	49-48	167	34	48	7	5	1	27	68	.407	19	5	44	3	.369	4	5	16-18	88	3	3	.968
2 Josh Delph	.275	56-51	189	34	52	14	1	0	20	68	.360	34	4	30	3	.393	2	2	2-4	58	3	0	1.000
25 Brett Knief	.270	53-40	152	26	41	5	0	2	22	52	.342	16	4	31	5	.353	1	6	4-4	61	2	2	.969
10 Justin Gonzalez	.246	54-54	191	42	47	16	2	3	38	76	.398	46	9	66	1	.410	3	0	3-5	104	154	12	.956
13 Danny De La Calle	.229	56-56	170	27	39	3	0	0	29	42	.247	17	8	34	3	.322	4	6	1-1	364	41	1	.998
12 John Sansone	.228	58-58	193	37	44	13	0	2	38	63	.326	28	17	57	2	.365	6	2	6-8	103	170	14	.951
32 Ladson Montgomery	.320	27-2	25	3	8	1	0	0	3	9	.360	4	2	3	0	.452	0	0	0-0	30	3	1	.971
15 Hank Truluck	.316	21-3	19	3	6	1	0	0	3	7	.368	7	1	6	0	.519	0	0	2-2	7	12	1	.950
1 Nick Graganella	.231	32-0	13	6	3	0	0	0	3	3	.231	3	0	8	0	.375	0	0	0-0	9	0	0	1.000
28 Lee Howard	.200	7-0	5	0	1	0	0	0	2	1	.200	0	0	2	0	.200	0	0	0-0	4	0	0	1.000
20 Gage West	.167	25-4	30	6	5	1	1	2	8	14	.467	3	0	9	1	.222	3	0	0-0	27	1	0	1.000
44 Jameis Winston	.132	23-5	38	6	5	2	0	0	4	7	.184	8	1	9	1	.298	0	1	0-0	6	7	2	.867
27 Matt Mulroy	.000	4-0	2	2	0	0	0	0	1	0	.000	0	0	0	0	.000	1	0	0-0	2	0	0	1.000
19 Gage Smith	.000	2-0	2	0	0	0	0	0	0	0	.000	0	0	1	0	.000	0	0	0-0	3	18	1	.955
40 Peter Miller	.000	2-0	1	0	0	0	0	0	0	0	.000	0	0	0	0	.000	0	0	0-0	4	11	2	.882
Totals	.278	58	1942	388	539	110	12	26	358	751	.387	319	81	425	38	.394	42	26	57-72	1575	689	69	.970
Opponents	.236	58	1940	204	457	85	4	23	185	619	.319	175	34	420	53	.308	13	33	25-45	1524	541	52	.975

LOB - Team (498), Opp (416). DPs turned - Team (60), Opp (51).

(All games Sorted by Earned run avg)

Player	era	w-l	арр	gs	cg	sho	sv	ip	h	r	er	bb	so	2b	3b	hr	b/avg	wp	hp	bk	sfa	sha
19 Gage Smith	2.08	5-2	38	0	0	0/2	1	60.2	52	16	14	5	31	8	0	1	.234	0	4	0	0	4
7 Luke Weaver	2.66	8-3	15	15	2	1/2	0	101.1	83	33	30	22	81	11	0	7	.224	4	4	2	3	2
17 Mike Compton	3.06	7-2	14	14	1	1/2	0	82.1	88	35	28	18	50	16	2	3	.272	2	4	0	2	9
44 Jameis Winston	1.17	1-0	23	0	0	0/2	7	30.2	18	7	4	6	29	3	0	0	.164	2	0	1	1	0
37 Brandon Leibrandt	1.83	4-1	6	6	1	0/0	0	39.1	31	11	8	9	30	9	1	2	.218	3	1	0	0	3
24 Dylan Silva	1.90	4-0	17	1	0	0/1	1	23.2	16	6	5	14	28	7	0	0	.195	2	6	0	1	2
51 Brandon Johnson	1.98	0-0	11	0	0	0/0	1	13.2	14	7	3	4	9	1	0	0	.241	2	0	0	1	0
5 Billy Strode	2.78	2-1	23	4	0	0/3	0	45.1	35	15	14	20	45	3	0	0	.226	1	6	0	0	3
33 Bryant Holtmann	3.68	5-1	14	6	0	0/1	0	36.2	31	15	15	12	29	5	1	2	.228	1	0	0	2	1
31 Alec Byrd	3.68	1-1	9	1	0	0/1	0	14.2	14	7	6	8	13	4	0	2	.259	3	1	0	1	0
42 Jim Voyles	4.05	1-0	5	0	0	0/0	0	6.2	7	3	3	2	3	0	0	1	.280	1	2	0	0	1
40 Peter Miller	5.14	3-4	17	7	0	0/0	1	42.0	38	26	24	31	53	7	0	3	.247	6	1	0	1	7
16 Taylor Blatch	6.23	1-0	14	2	0	0/0	0	17.1	13	12	12	19	11	4	0	1	.210	3	5	0	1	0
36 Kenny Burkhead	8.44	1-0	10	2	0	0/0	0	10.2	17	11	10	5	8	7	0	1	.370	2	0	0	0	1
Totals	3.02	43-15	58	58	4	7/5	11	525.0	457	204	176	175	420	85	4	23	.236	32	34	3	13	33
Opponents	6.09	15-43	58	58	0	1/1	8	508.0	539	388	344	319	425	110	12	26	.278	64	81	4	42	26

PB - Team (8), West, G. 4, DeLaCalle, D 3, Montgomery, L 1, Opp (13). Pickoffs - Team (15), DeLaCalle, D 4, Leibrandt, B 3, Weaver, L. 2, Smith, G. 2, Strode, B. 2, Silva, D. 1, Byrd, A. 1, Opp (14).



2014 Florida State Baseball Games Summary for Florida State (as of May 25, 2014) (All games)



Score by Florida St Opponer	tate		1 26 30	27	3 46 33	4 37 23	5 48 25	6 31 23	7 84 18	51	9 34 13	EX 4 3	•	Total 388 204
		Dane	مارين امين											
		Reco	ord when		42.15	-				Λ.	ft or C	laadin	~	22.1
			Over Conferer	-	43-15 21-9					А		leading		33-1 7-12
			Conferer		21-5							trailing tied		3-2
			ome gan		25-7					Δ		leading		37-1
			Away gan		16-6							trailing		3-14
			Neutral s		2-2							tied	_	3-0
			Day gan		24-9					A		leading		38-0
		N	Night gan		19-6							trailing		2-14
			Left star		13-7	7						tied	-	2-1
		vs F	Right star	ter	30-8	3								
		1	-Run gan	nes	10-2	2				Hit	0 hor	ne run	S	27-10
		2	-Run gan	nes	1-6	5					1 ho	me rur	า	12-5
		5-	Run gan	nes	26-4	4				2	2+ hor	ne run	S	4-0
		E	xtra innir		3-1									
			Shuto	uts	7-1	1			Op	ponent				30-6
												me rur		13-8
			ing 0-2 rι		0-6							2+ HR:	S	0-1
			3-5 rι		11-9									4- 4
			6-9 rเ		17-0					N		error:		15-4
			10+ rı	ıns	15-0	J						1 erro		15-4
		0			24.0	`					∠-	error	S	13-7
			ent 0-2 ru 3-5 ru		24-0 12-10					Onn	nada (orror	_	12.6
			5-5 rt 6-9 rt		6-4					Opp. r		1 erro		13-6 21-8
			10+ rı		1-1							error		9-1
		••••	10+10	1113	1-1	L				•••	Z	CITOIS	3	9-1
		Scored i	n 1st inn	ing	11-2)				Out-	hit on	ponen	t	28-3
			cored in		12-7					Out-hit				10-10
		O P P . 5	Scores fi		26-2					-		are tied		5-2
		Орр.	scores fi		17-13									
		m scores		_			_	_		_		_	_	
Runs	0	1	2	3	4		5	6		7	3		9	10+
W-L	0-1	0-4	0-1	2-6	6-2	2	3-1	4-	0	6-0	4-	-0	3-0	15-0
Doonal														
Runs	men opp O	onent so	ores: 2	3	4		5	6		7	8	•	9	10+
W-L	7-0	11-0	6-0	7-2	5-2		0-6	2-		2-1		·2	0-1	1-1
VV-L	7-0	11-0	0-0	7-2	J-,	_	0-0	۷-	U	2-1	2	- 2	0-1	1-1
Record w	hen lea	ding after	r:											
Inn.	1	2	3	4	5		6	7	•	8				
W-L	10-1	19-2	25-2	25-0			33-1	37		38-0				
		ling after			_		_	_		_				
lnn.	1	2	3	4	5		6	7		8				
W-L	7-7	10-8	6-11	7-11	7-1	13	7-12	3-1	L4	2-14				
Record w	hen tied	l after:												
Inn.	1	2	3	4	5		6	7	,	8				
W-L	26-7	14-5	12-2	11-4			3-2	, 3-		2-1				
=		•	-						-					
Current	vinning c	troak. 1												

Current winning streak: 1 Longest winning streak: 7 Longest losing streak: 3

Home attendance : 163069 (32 dates avg = 5095) Away attendance : 81536 (25 dates avg = 3261) Total attendance: 244605 (57 dates avg = 4291)



2014 Florida State Baseball Game Results for Florida State (as of May 25, 2014) (All games)



Feb 14, 2014 NIAGARA W 13-2 9 1-0-0 0-0-0 Weaver, L. (W 1-0) Feb 15, 2014 NIAGARA W 4-1 9 2-0-0 0-0-0 Leibrandt, B (W 1-0) Feb 16, 2014 NIAGARA W 13-0 8 3-0-0 0-0-0 Compton, M. (W 1-0) Feb 18, 2014 at Jacksonville W 12-6 9 4-0-0 0-0-0 Holtmann, B. (W 1-0) Feb 21, 2014 GEORGIA W 8-3 9 5-0-0 0-0-0 Weaver, L. (W 2-0) Feb 22, 2014 GEORGIA W 10-4 9 6-0-0 0-0-0 Weaver, L. (W 2-0) Feb 28, 2014 #14 MIAMI L 1-3 9 6-1-0 0-0-0 Weaver, L. (L 2-1) Mar 01, 2014 #14 MIAMI W 10-2 9 7-1-0 0-0-0 Weaver, L. (L 2-1) Mar 02, 2014 #14 MIAMI W 13-6 9 8-1-0 0-0-0 Smith, G. (W 2-0) Mar 04, 2014 #14 MIAMI W 13-6 9 8-1-0 0-0-0 Miller, P. (W 1-0) Mar 05, 2014 at USF W 5-1 9 9-1-0 0-0-0 Miller, P. (W 1-0) Mar 07, 2014 MARYLAND W 15-3 9 11-1-0 1-0-0 Weaver, L. (W 3-1) * Mar 08, 2014 MARYLAND W 15-3 9 11-1-0 1-0-0 Weaver, L. (W 3-1) * Mar 09, 2014 MARYLAND W 7-0 9 12-2-0 2-1-0 Compton, M. (W 2-0) Mar 11, 2014 at UCF W 11-10 9 13-2-0 2-1-0 Compton, M. (W 2-0) Mar 12, 2014 at UCF W 11-10 9 13-2-0 2-1-0 Gompton, M. (W 2-0) * Mar 14, 2014 #7 NC STATE W 6-1 9 15-2-0 3-1-0 Weaver, L. (W 4-1) * Mar 15, 2014 #7 NC STATE W 6-1 9 15-2-0 3-1-0 Weaver, L. (W 4-1) * Mar 15, 2014 #7 NC STATE-1 W 8-2 9 16-2-0 4-1-0 Leibrandt, B (W 3-1) * Mar 12, 2014 at #13 Clemson L 3-9 9 17-4-0 5-2-0 Weaver, L. (W 4-1) * Mar 22, 2014 at #13 Clemson L 3-9 9 17-4-0 5-2-0 Weaver, L. (W 4-1) * Mar 22, 2014 at #13 Clemson L 3-9 9 17-4-0 5-2-0 Weaver, L. (L 4-2) * Mar 22, 2014 at #13 Clemson L 3-9 9 17-4-0 5-2-0 Weaver, L. (L 4-2) * Mar 28, 2014 at Boston College-1 W 6-0 9 20-5-0 8-2-0 Weaver, L. (W 5-2) * Mar 29, 2014 at Boston College-1 W 6-0 9 20-5-0 8-2-0 Weaver, L. (W 5-2) * Mar 29, 2014 at Boston College-1 W 10-1 9 22-5-0 10-2-0 Smith, G. (W 4-0) * Mar 29, 2014 at Boston College-2 W 11-7 9 21-5-0 9-2-0 Wolve, J. (W 1-0) * Mar 29, 2014 At Boston College-1 W 6-0 9 20-5-0 8-2-0 Weaver, L. (W 5-2) * Mar 29, 2014 At Boston College-1 W 6-0 9 20-5-0 8-2-0 Weaver, L. (W 5-2) * Mar 29, 2014 At Boston College-1 W 11-1 9 21-5-0 10-2-0 Smith, G. (W 4-0) * Apr 06, 2014 NOTRE DAME-1 W	5756 5511 4578 3000 5024 6568 5599 6593 5902 3615 2261 4056 4801 4059 3953 3105 4504 5481 5657 4948 - 6016 10125 313 178 245	3:10 2:41 3:00 3:22 3:03 3:50 2:36 3:09 2:50 2:45 2:35 3:09 2:41 2:21 3:53 3:03 3:07 3:24 5:11 2:37 2:48 2:56 3:10 2:56
Feb 16, 2014 NIAGARA W 13-0 8 3-0-0 0-0-0 Compton, M. (W 1-0) Feb 18, 2014 at Jacksonville W 12-6 9 4-0-0 0-0-0 Holtmann, B. (W 1-0) Feb 21, 2014 GEORGIA W 8-3 9 5-0-0 0-0-0 Weaver, L. (W 2-0) Feb 22, 2014 GEORGIA W 10-4 9 6-0-0 0-0-0 Smith, G. (W 1-0) Feb 28, 2014 #14 MIAMI L 1-3 9 6-1-0 0-0-0 Weaver, L. (L 2-1) Mar 01, 2014 #14 MIAMI W 10-2 9 7-1-0 0-0-0 Leibrandt, B (W 2-0) Mar 02, 2014 #14 MIAMI W 13-6 9 8-1-0 0-0-0 Smith, G. (W 2-0) Mar 04, 2014 #14 MIAMI W 13-6 9 8-1-0 0-0-0 Miller, P. (W 1-0) Mar 05, 2014 #15 W 5-1 9 9-1-0 0-0-0 Miller, P. (W 1-0) Mar 07, 2014 MARYLAND W 15-3 9 11-1-0 1-0-0 Weaver, L. (W 3-1) * Mar 08, 2014 MARYLAND L 1-5 9 11-2-0 1-0-0 Weaver, L. (W 3-1) * Mar 09, 2014 MARYLAND W 7-0 9 12-2-0 2-1-0 Compton, M. (W 2-0) Mar 11, 2014 #1 UCF W 11-10 9 13-2-0 2-1-0 Silva, D. (W 1-0) Mar 12, 2014 #1 VCF W 18-1 9 14-2-0 2-1-0 Holtmann, B. (W 3-0) * Mar 14, 2014 #7 NC STATE W 6-1 9 15-2-0 3-1-0 Weaver, L. (W 4-1) * Mar 15, 2014 #7 NC STATE-1 W 8-2 9 16-2-0 4-1-0 Leibrandt, B (W 3-1) * Mar 15, 2014 #7 NC STATE-1 W 8-2 9 16-2-0 4-1-0 Leibrandt, B (W 3-1) * Mar 18, 2014 #7 NC STATE-2 W 9-8 (13) 17-2-0 5-1-0 Burkhead, K. (W 1-0) * Mar 14, 2014 #7 NC STATE-1 W 8-2 9 16-2-0 4-1-0 Leibrandt, B (W 3-1) * Mar 22, 2014 at #13 Clemson L 3-9 9 17-3-0 5-1-0 Miller, P. (L 1-1) * Mar 22, 2014 at #13 Clemson L 3-9 9 17-3-0 5-1-0 Weaver, L. (L 4-2) * Mar 22, 2014 at #13 Clemson L 3-9 9 17-3-0 5-1-0 Weaver, L. (L 4-2) * Mar 28, 2014 at Boston College W 10-1 9 22-5-0 Meaver, L. (W 5-2) * Mar 28, 2014 at Boston College-1 W 6-0 9 20-5-0 8-2-0 Weaver, L. (W 5-2) * Mar 29, 2014 at Boston College W 10-1 9 22-5-0 Holtmann, B. (W 4-0) * Apr 01, 2014 PLORIDAME W 8-7 (12) 24-5-0 Holtmann, B. (W 4-0) * Apr 01, 2014 PLORIDAME	4578 3000 5024 6568 5599 6593 5902 3615 2261 4056 4801 4059 3953 3105 4504 5481 5657 4948 - 6016 10125 313 178	3:00 3:22 3:03 3:50 2:36 3:09 2:50 2:45 2:35 3:09 2:41 2:21 3:53 3:07 3:24 5:11 2:37 2:48 2:56 3:10
Feb 18, 2014 at Jacksonville w 12-6 9 4-0-0 0-0-0 Holtmann, B. (W 1-0) Feb 21, 2014 GEORGIA w 8-3 9 5-0-0 0-0-0 Weaver, L. (W 2-0) Feb 22, 2014 GEORGIA w 10-4 9 6-0-0 0-0-0 Smith, G. (W 1-0) Feb 28, 2014 #14 MIAMI L 1-3 9 6-1-0 0-0-0 Weaver, L. (L2-1) Mar 01, 2014 #14 MIAMI w 10-2 9 7-1-0 0-0-0 Leibrandt, B (W 2-0) Mar 02, 2014 #14 MIAMI w 13-6 9 8-1-0 0-0-0 Smith, G. (W 2-0) Mar 04, 2014 at USF w 5-1 9 9-1-0 0-0-0 Miller, P. (W 1-0) Mar 05, 2014 at USF w 4-1 9 10-1-0 0-0-0 Holtmann, B. (W 2-0) * Mar 07, 2014 MARYLAND L 1-5 9 11-2-0 1-1-0 Leibrandt, B (L2-1) * Mar 10, 2014 at UCF W	3000 5024 6568 5599 6593 5902 3615 2261 4056 4801 4059 3953 3105 4504 5481 5657 4948 - 6016 10125 313 178	3:22 3:03 3:50 2:36 3:09 2:50 2:45 2:35 3:09 2:41 2:21 3:53 3:03 3:07 3:24 5:11 2:37 2:48 2:56 3:10
Feb 21, 2014 GEORGIA W 8-3 9 5-0-0 0-0-0 Weaver, L. (W 2-0) Feb 22, 2014 GEORGIA W 10-4 9 6-0-0 0-0-0 Smith, G. (W 1-0) Feb 28, 2014 #14 MIAMI L 1-3 9 6-1-0 0-0-0 Weaver, L. (L 2-1) Mar 01, 2014 #14 MIAMI W 10-2 9 7-1-0 0-0-0 Leibrandt, B (W 2-0) Mar 02, 2014 #14 MIAMI W 13-6 9 8-1-0 0-0-0 Smith, G. (W 2-0) Mar 04, 2014 at USF W 5-1 9 9-1-0 0-0-0 Miller, P. (W 1-0) Mar 05, 2014 at USF W 4-1 9 10-1-0 0-0-0 Holtmann, B. (W 2-0) *Mar 07, 2014 MARYLAND L 1-5 9 11-2-0 1-1-0 Leibrandt, B (L 2-1) *Mar 09, 2014 MARYLAND L 1-5 9 11-2-0 1-1-0 Leibrandt, B (L 2-1) *Mar 12, 2014 at UCF W	5024 6568 5599 6593 5902 3615 2261 4056 4801 4059 3953 3105 4504 5481 5657 4948 - 6016 10125 313 178	3:03 3:50 2:36 3:09 2:50 2:45 2:35 3:09 2:41 2:21 3:53 3:03 3:07 3:24 5:11 2:37 2:48 2:56 3:10
Feb 22, 2014 GEORGIA W 10-4 9 6-0-0 0-0-0 Smith, G. (W 1-0) Feb 28, 2014 #14 MIAMI L 1-3 9 6-1-0 0-0-0 Weaver, L. (L 2-1) Mar 01, 2014 #14 MIAMI W 10-2 9 7-1-0 0-0-0 Leibrandt, B (W 2-0) Mar 02, 2014 #14 MIAMI W 13-6 9 8-1-0 0-0-0 Smith, G. (W 2-0) Mar 04, 2014 at USF W 5-1 9 9-1-0 0-0-0 Miller, P. (W 1-0) Mar 05, 2014 at USF W 4-1 9 10-1-0 0-0-0 Holtmann, B. (W 2-0) * Mar 07, 2014 MARYLAND W 15-3 9 11-1-0 1-0-0 Weaver, L. (W 3-1) * Mar 18, 2014 MARYLAND W 7-0 9 12-2-0 2-1-0 Compton, M. (W 2-0) Mar 11, 2014 at UCF W 11-10 9 13-2-0 2-1-0 Holtmann, B. (W 3-1) * Mar 12, 2014 #7 NC STATE-1 W	6568 5599 6593 5902 3615 2261 4056 4801 4059 3953 3105 4504 5481 5657 4948 - 6016 10125 313 178	3:50 2:36 3:09 2:50 2:45 2:35 3:09 2:41 2:21 3:53 3:03 3:07 3:24 5:11 2:37 2:48 2:56 3:10 2:56
Feb 28, 2014 #14 MIAMI	5599 6593 5902 3615 2261 4056 4801 4059 3953 3105 4504 5481 5657 4948 - 6016 10125 313 178	2:36 3:09 2:50 2:45 2:35 3:09 2:41 2:21 3:53 3:03 3:07 3:24 5:11 2:37 2:48 2:56 3:10 2:56
Mar 01, 2014 #14 MIAMI w 10-2 9 7-1-0 0-0-0 Leibrandt, B (W 2-0) Mar 02, 2014 #14 MIAMI w 13-6 9 8-1-0 0-0-0 Smith, G. (W 2-0) Mar 04, 2014 at USF w 5-1 9 9-1-0 0-0-0 Miller, P. (W 1-0) Mar 05, 2014 at USF w 4-1 9 10-1-0 0-0-0 Holtmann, B. (W 2-0) * Mar 07, 2014 MARYLAND w 15-3 9 11-1-0 1-0-0 Weaver, L. (W 3-1) * Mar 08, 2014 MARYLAND L 1-5 9 11-2-0 1-1-0 Leibrandt, B (L 2-1) * Mar 09, 2014 MARYLAND w 7-0 9 12-2-0 2-1-0 Compton, M. (W 2-0) Mar 11, 2014 at UCF w 11-10 9 13-2-0 2-1-0 Silva, D. (W 1-0) Mar 12, 2014 #7 NC STATE w 6-1 9 15-2-0 3-1-0 Weaver, L. (W 4-1) * Mar 15, 2014 #7 NC STATE-1	6593 5902 3615 2261 4056 4801 4059 3953 3105 4504 5481 5657 4948 - 6016 10125 313 178	3:09 2:50 2:45 2:35 3:09 2:41 2:21 3:53 3:03 3:07 3:24 5:11 2:37 2:48 2:56 3:10 2:56
Mar 02, 2014 #14 MIAMI w 13-6 9 8-1-0 0-0-0 Smith, G. (W 2-0) Mar 04, 2014 at USF w 5-1 9 9-1-0 0-0-0 Miller, P. (W 1-0) Mar 05, 2014 at USF w 4-1 9 10-1-0 0-0-0 Holtmann, B. (W 2-0) * Mar 07, 2014 MARYLAND w 15-3 9 11-1-0 1-0-0 Weaver, L. (W 3-1) * Mar 09, 2014 MARYLAND w 7-0 9 12-2-0 2-1-0 Compton, M. (W 2-0) Mar 11, 2014 at UCF w 11-10 9 13-2-0 2-1-0 Silva, D. (W 1-0) Mar 12, 2014 at UCF w 18-1 9 14-2-0 2-1-0 Holtmann, B. (W 3-0) * Mar 14, 2014 #7 NC STATE w 6-1 9 15-2-0 3-1-0 Weaver, L. (W 4-1) * Mar 15, 2014 #7 NC STATE-1 w 8-2 9 16-2-0 4-1-0 Leibrandt, B (W 3-1) * Mar 18, 2014 at Florida	5902 3615 2261 4056 4801 4059 3953 3105 4504 5481 5657 4948 - 6016 10125 313 178	2:50 2:45 2:35 3:09 2:41 2:21 3:53 3:03 3:07 3:24 5:11 2:37 2:48 2:56 3:10 2:56
Mar 04, 2014 at USF w 5-1 9 9-1-0 0-0-0 Miller, P. (W 1-0) Mar 05, 2014 at USF w 4-1 9 10-1-0 0-0-0 Holtmann, B. (W 2-0) * Mar 07, 2014 MARYLAND w 15-3 9 11-1-0 1-0-0 Weaver, L. (W 3-1) * Mar 09, 2014 MARYLAND L 1-5 9 11-2-0 1-1-0 Leibrandt, B (L 2-1) * Mar 09, 2014 MARYLAND w 7-0 9 12-2-0 2-1-0 Compton, M. (W 2-0) Mar 11, 2014 at UCF w 11-10 9 13-2-0 2-1-0 Silva, D. (W 1-0) Mar 12, 2014 at UCF w 18-1 9 14-2-0 2-1-0 Holtmann, B. (W 3-0) * Mar 14, 2014 #7 NC STATE w 6-1 9 15-2-0 3-1-0 Weaver, L. (W 4-1) * Mar 15, 2014 #7 NC STATE-1 w 8-2 9 16-2-0 4-1-0 Leibrandt, B (W 3-1) * Mar 18, 2014 at Florida	3615 2261 4056 4801 4059 3953 3105 4504 5481 5657 4948 - 6016 10125 313 178	2:45 2:35 3:09 2:41 2:21 3:53 3:03 3:07 3:24 5:11 2:37 2:48 2:56 3:10 2:56
Mar 05, 2014 at USF w 4-1 9 10-1-0 0-0-0 Holtmann, B. (W 2-0) * Mar 07, 2014 MARYLAND w 15-3 9 11-1-0 1-0-0 Weaver, L. (W 3-1) * Mar 08, 2014 MARYLAND L 1-5 9 11-2-0 1-1-0 Leibrandt, B (L 2-1) * Mar 09, 2014 MARYLAND W 7-0 9 12-2-0 2-1-0 Compton, M. (W 2-0) Mar 11, 2014 at UCF W 11-10 9 13-2-0 2-1-0 Silva, D. (W 1-0) Mar 12, 2014 at UCF W 18-1 9 14-2-0 2-1-0 Holtmann, B. (W 3-0) * Mar 14, 2014 #7 NC STATE W 6-1 9 15-2-0 3-1-0 Weaver, L. (W 4-1) * Mar 15, 2014 #7 NC STATE-1 W 8-2 9 16-2-0 4-1-0 Leibrandt, B (W 3-1) * Mar 18, 2014 #7 NC STATE-2 W 9-8 (13) 17-2-0 5-1-0 Burkhead, K. (W 1-0) Mar 18, 2014 #1 S	2261 4056 4801 4059 3953 3105 4504 5481 5657 4948 - 6016 10125 313 178	2:35 3:09 2:41 2:21 3:53 3:03 3:07 3:24 5:11 2:37 2:48 2:56 3:10 2:56
* Mar 07, 2014 MARYLAND W 15-3 9 11-1-0 1-0-0 Weaver, L. (W 3-1) * Mar 08, 2014 MARYLAND L 1-5 9 11-2-0 1-1-0 Leibrandt, B (L 2-1) * Mar 09, 2014 MARYLAND W 7-0 9 12-2-0 2-1-0 Compton, M. (W 2-0) Mar 11, 2014 at UCF W 11-10 9 13-2-0 2-1-0 Silva, D. (W 1-0) Mar 12, 2014 at UCF W 18-1 9 14-2-0 2-1-0 Holtmann, B. (W 3-0) * Mar 14, 2014 #7 NC STATE W 6-1 9 15-2-0 3-1-0 Weaver, L. (W 4-1) * Mar 15, 2014 #7 NC STATE-1 W 8-2 9 16-2-0 4-1-0 Leibrandt, B (W 3-1) * Mar 15, 2014 #7 NC STATE-2 W 9-8 (13) 17-2-0 5-1-0 Burkhead, K. (W 1-0) Mar 18, 2014 at Florida L 1-3 9 17-3-0 5-1-0 Miller, P. (L 1-1) * Mar 21, 2014 at #13 Clemson L 3-9 9 17-4-0 5-2-0 Weaver, L. (L 4-2) * Mar 22, 2014 at #13 Clemson-1 W 11-1 9 18-4-0 6-2-0 Leibrandt, B (W 3-1) * Mar 22, 2014 at #13 Clemson-2 W 4-3 9 19-4-0 7-2-0 Smith, G. (W 3-0) ! Mar 25, 2014 vs Florida L 1-4 9 19-5-0 7-2-0 Miller, P. (L 1-2) * Mar 28, 2014 at Boston College-1 W 6-0 9 20-5-0 8-2-0 Weaver, L. (W 5-2) * Mar 29, 2014 at Boston College-2 W 11-7 9 21-5-0 9-2-0 Voyles, J. (W 1-0) * Mar 29, 2014 at Boston College W 10-1 9 22-5-0 10-2-0 Holtmann, B. (W 4-0) * Apr 01, 2014 FLORIDA GULF COAST W 8-3 9 23-5-0 10-2-0 Smith, G. (W 4-0) * Apr 04, 2014 NOTRE DAME W 8-7 (12) 24-5-0 11-2-0 Blatch, T. (W 1-0)	4056 4801 4059 3953 3105 4504 5481 5481 5657 4948 - 6016 10125 313 178	3:09 2:41 2:21 3:53 3:03 3:07 3:24 5:11 2:37 2:48 2:56 3:10 2:56
* Mar 08, 2014 MARYLAND L 1-5 9 11-2-0 1-1-0 Leibrandt, B (L 2-1) * Mar 09, 2014 MARYLAND W 7-0 9 12-2-0 2-1-0 Compton, M. (W 2-0) Mar 11, 2014 at UCF W 11-10 9 13-2-0 2-1-0 Silva, D. (W 1-0) Mar 12, 2014 at UCF W 18-1 9 14-2-0 2-1-0 Holtmann, B. (W 3-0) * Mar 14, 2014 #7 NC STATE W 6-1 9 15-2-0 3-1-0 Weaver, L. (W 4-1) * Mar 15, 2014 #7 NC STATE-1 W 8-2 9 16-2-0 4-1-0 Leibrandt, B (W 3-1) * Mar 15, 2014 #7 NC STATE-2 W 9-8 (13) 17-2-0 5-1-0 Burkhead, K. (W 1-0) Mar 18, 2014 at Florida L 1-3 9 17-3-0 5-1-0 Miller, P. (L 1-1) * Mar 21, 2014 at #13 Clemson L 3-9 9 17-4-0 5-2-0 Weaver, L. (L 4-2) * Mar 22, 2014 at #13 Clemson-1 W 11-1 9 18-4-0 6-2-0 Leibrandt, B (W 4-1) * Mar 22, 2014 vs Florida L 1-4 9 19-5-0 7-2-0 Smith, G. (W 3-0) ! Mar 25, 2014 vs Florida L 1-4 9 19-5-0 7-2-0 Miller, P. (L 1-2) * Mar 28, 2014 at Boston College-1 W 6-0 9 20-5-0 8-2-0 Weaver, L. (W 5-2) * Mar 29, 2014 at Boston College-2 W 11-7 9 21-5-0 9-2-0 Voyles, J. (W 1-0) * Mar 29, 2014 at Boston College W 10-1 9 22-5-0 10-2-0 Holtmann, B. (W 4-0) * Apr 01, 2014 NOTRE DAME W 8-7 (12) 24-5-0 11-2-0 Blatch, T. (W 1-0)	4801 4059 3953 3105 4504 5481 5481 5657 4948 - 6016 10125 313 178	2:41 2:21 3:53 3:03 3:07 3:24 5:11 2:37 2:48 2:56 3:10 2:56
*Mar 09, 2014 MARYLAND	4059 3953 3105 4504 5481 5481 5657 4948 - 6016 10125 313 178	2:21 3:53 3:03 3:07 3:24 5:11 2:37 2:48 2:56 3:10 2:56
Mar 11, 2014 at UCF w 11-10 9 13-2-0 2-1-0 Silva, D. (W 1-0) Mar 12, 2014 at UCF w 18-1 9 14-2-0 2-1-0 Holtmann, B. (W 3-0) * Mar 14, 2014 #7 NC STATE w 6-1 9 15-2-0 3-1-0 Weaver, L. (W 4-1) * Mar 15, 2014 #7 NC STATE-1 w 8-2 9 16-2-0 4-1-0 Leibrandt, B (W 3-1) * Mar 15, 2014 #7 NC STATE-2 w 9-8 (13) 17-2-0 5-1-0 Burkhead, K. (W 1-0) Mar 18, 2014 at Florida L 1-3 9 17-3-0 5-1-0 Miller, P. (L 1-1) * Mar 21, 2014 at #13 Clemson L 3-9 9 17-4-0 5-2-0 Weaver, L. (L 4-2) * Mar 22, 2014 at #13 Clemson-1 w 11-1 9 18-4-0 6-2-0 Leibrandt, B (W 4-1) * Mar 22, 2014 at #13 Clemson-2 w 4-3 9 19-4-0 7-2-0 Smith, G. (W 3-0) ! Mar 28, 2014 at Boston College-1 w 6-0 9 20-5-0 8-2-0 <td>3953 3105 4504 5481 5481 5657 4948 - 6016 10125 313 178</td> <td>3:53 3:03 3:07 3:24 5:11 2:37 2:48 2:56 3:10 2:56</td>	3953 3105 4504 5481 5481 5657 4948 - 6016 10125 313 178	3:53 3:03 3:07 3:24 5:11 2:37 2:48 2:56 3:10 2:56
Mar 12, 2014 at UCF w 18-1 9 14-2-0 2-1-0 Holtmann, B. (W 3-0) * Mar 14, 2014 #7 NC STATE w 6-1 9 15-2-0 3-1-0 Weaver, L. (W 4-1) * Mar 15, 2014 #7 NC STATE-1 w 8-2 9 16-2-0 4-1-0 Leibrandt, B (W 3-1) * Mar 15, 2014 #7 NC STATE-2 w 9-8 (13) 17-2-0 5-1-0 Burkhead, K. (W 1-0) Mar 18, 2014 at Florida L 1-3 9 17-3-0 5-1-0 Miller, P. (L 1-1) * Mar 21, 2014 at #13 Clemson L 3-9 9 17-4-0 5-2-0 Weaver, L. (L 4-2) * Mar 22, 2014 at #13 Clemson-1 w 11-1 9 18-4-0 6-2-0 Leibrandt, B (W 4-1) * Mar 22, 2014 at #13 Clemson-2 w 4-3 9 19-4-0 7-2-0 Smith, G. (W 3-0) ! Mar 28, 2014 at Boston College-1 w 6-0 9 20-5-0 8-2-0 Weaver, L. (W 5-2) <t< td=""><td>3105 4504 5481 5481 5657 4948 - 6016 10125 313 178</td><td>3:03 3:07 3:24 5:11 2:37 2:48 2:56 3:10 2:56</td></t<>	3105 4504 5481 5481 5657 4948 - 6016 10125 313 178	3:03 3:07 3:24 5:11 2:37 2:48 2:56 3:10 2:56
* Mar 14, 2014 #7 NC STATE	4504 5481 5481 5657 4948 - 6016 10125 313 178	3:07 3:24 5:11 2:37 2:48 2:56 3:10 2:56
* Mar 15, 2014 #7 NC STATE-1 W 8-2 9 16-2-0 4-1-0 Leibrandt, B (W 3-1) * Mar 15, 2014 #7 NC STATE-2 W 9-8 (13) 17-2-0 5-1-0 Burkhead, K. (W 1-0) Mar 18, 2014 at Florida L 1-3 9 17-3-0 5-1-0 Miller, P. (L 1-1) * Mar 21, 2014 at #13 Clemson L 3-9 9 17-4-0 5-2-0 Weaver, L. (L 4-2) * Mar 22, 2014 at #13 Clemson-1 W 11-1 9 18-4-0 6-2-0 Leibrandt, B (W 4-1) * Mar 22, 2014 at #13 Clemson-2 W 4-3 9 19-4-0 7-2-0 Smith, G. (W 3-0) ! Mar 25, 2014 vs Florida L 1-4 9 19-5-0 7-2-0 Miller, P. (L 1-2) * Mar 28, 2014 at Boston College-1 W 6-0 9 20-5-0 8-2-0 Weaver, L. (W 5-2) * Mar 29, 2014 at Boston College-2 W 11-7 9 21-5-0 9-2-0 Voyles, J. (W 1-0) * Mar 29, 2014 at Boston College W 10-1 9 22-5-0 10-2-0 Holtmann, B. (W 4-0) Apr 01, 2014 FLORIDA GULF COAST W 8-3 9 23-5-0 10-2-0 Smith, G. (W 4-0) * Apr 04, 2014 NOTRE DAME W 8-7 (12) 24-5-0 11-2-0 Blatch, T. (W 1-0)	5481 5481 5657 4948 - 6016 10125 313 178	3:24 5:11 2:37 2:48 2:56 3:10 2:56
* Mar 15, 2014 #7 NC STATE-2 W 9-8 (13) 17-2-0 5-1-0 Burkhead, K. (W 1-0) Mar 18, 2014 at Florida L 1-3 9 17-3-0 5-1-0 Miller, P. (L 1-1) * Mar 21, 2014 at #13 Clemson L 3-9 9 17-4-0 5-2-0 Weaver, L. (L 4-2) * Mar 22, 2014 at #13 Clemson-1 W 11-1 9 18-4-0 6-2-0 Leibrandt, B (W 4-1) * Mar 22, 2014 at #13 Clemson-2 W 4-3 9 19-4-0 7-2-0 Smith, G. (W 3-0) ! Mar 25, 2014 vs Florida L 1-4 9 19-5-0 7-2-0 Miller, P. (L 1-2) * Mar 28, 2014 at Boston College-1 W 6-0 9 20-5-0 8-2-0 Weaver, L. (W 5-2) * Mar 28, 2014 at Boston College-2 W 11-7 9 21-5-0 9-2-0 Voyles, J. (W 1-0) * Mar 29, 2014 at Boston College W 10-1 9 22-5-0 10-2-0 Holtmann, B. (W 4-0) Apr 01, 2014 FLORIDA GULF COAST W 8-3 9 23-5-0 10-2-0 Smith, G. (W 4-0) * Apr 04, 2014 NOTRE DAME W 8-7 (12) 24-5-0 11-2-0 Blatch, T. (W 1-0)	5481 5657 4948 - 6016 10125 313 178	5:11 2:37 2:48 2:56 3:10 2:56
Mar 18, 2014 at Florida L 1-3 9 17-3-0 5-1-0 Miller, P. (L 1-1) * Mar 21, 2014 at #13 Clemson L 3-9 9 17-4-0 5-2-0 Weaver, L. (L 4-2) * Mar 22, 2014 at #13 Clemson-1 W 11-1 9 18-4-0 6-2-0 Leibrandt, B (W 4-1) * Mar 22, 2014 at #13 Clemson-2 W 4-3 9 19-4-0 7-2-0 Smith, G. (W 3-0) ! Mar 25, 2014 vs Florida L 1-4 9 19-5-0 7-2-0 Miller, P. (L 1-2) 1 * Mar 28, 2014 at Boston College-1 W 6-0 9 20-5-0 8-2-0 Weaver, L. (W 5-2) * Mar 28, 2014 at Boston College-2 W 11-7 9 21-5-0 9-2-0 Voyles, J. (W 1-0) * Mar 29, 2014 at Boston College W 10-1 9 22-5-0 10-2-0 Holtmann, B. (W 4-0) Apr 01, 2014 FLORIDA GULF COAST W 8-3 9 23-5-0 10-2-0 Smith, G. (W 4-0) * Apr 04, 2014 NOTRE DAME W 8-7 (12)	5657 4948 - 6016 10125 313 178	2:37 2:48 2:56 3:10 2:56
* Mar 21, 2014 at #13 Clemson L 3-9 9 17-4-0 5-2-0 Weaver, L. (L 4-2) * Mar 22, 2014 at #13 Clemson-1 w 11-1 9 18-4-0 6-2-0 Leibrandt, B (W 4-1) * Mar 22, 2014 at #13 Clemson-2 w 4-3 9 19-4-0 7-2-0 Smith, G. (W 3-0) ! Mar 25, 2014 vs Florida L 1-4 9 19-5-0 7-2-0 Miller, P. (L 1-2) * Mar 28, 2014 at Boston College-1 w 6-0 9 20-5-0 8-2-0 Weaver, L. (W 5-2) * Mar 28, 2014 at Boston College-2 w 11-7 9 21-5-0 9-2-0 Voyles, J. (W 1-0) * Mar 29, 2014 at Boston College w 10-1 9 22-5-0 10-2-0 Holtmann, B. (W 4-0) Apr 01, 2014 FLORIDA GULF COAST w 8-3 9 23-5-0 10-2-0 Smith, G. (W 4-0) * Apr 04, 2014 NOTRE DAME w 8-7 (12) 24-5-0 11-2-0 Blatch, T. (W 1-0)	4948 - 6016 10125 313 178	2:48 2:56 3:10 2:56
* Mar 22, 2014 at #13 Clemson-1 w 11-1 9 18-4-0 6-2-0 Leibrandt, B (W 4-1) * Mar 22, 2014 at #13 Clemson-2 w 4-3 9 19-4-0 7-2-0 Smith, G. (W 3-0) ! Mar 25, 2014 vs Florida L 1-4 9 19-5-0 7-2-0 Miller, P. (L 1-2) 19-10-10-10-10-10-10-10-10-10-10-10-10-10-	6016 10125 313 178	2:56 3:10 2:56
* Mar 22, 2014 at #13 Clemson-2 w 4-3 9 19-4-0 7-2-0 Smith, G. (W 3-0) ! Mar 25, 2014 vs Florida L 1-4 9 19-5-0 7-2-0 Miller, P. (L 1-2) 19-5-0 7-2-0 * Mar 28, 2014 at Boston College-1 w 6-0 9 20-5-0 8-2-0 Weaver, L. (W 5-2) * Mar 28, 2014 at Boston College-2 w 11-7 9 21-5-0 9-2-0 Voyles, J. (W 1-0) * Mar 29, 2014 at Boston College w 10-1 9 22-5-0 10-2-0 Holtmann, B. (W 4-0) Apr 01, 2014 FLORIDA GULF COAST w 8-3 9 23-5-0 10-2-0 Smith, G. (W 4-0) * Apr 04, 2014 NOTRE DAME w 8-7 (12) 24-5-0 11-2-0 Blatch, T. (W 1-0)	6016 10125 313 178	3:10 2:56
! Mar 25, 2014 vs Florida L 1-4 9 19-5-0 7-2-0 Miller, P. (L 1-2) : * Mar 28, 2014 at Boston College-1 w 6-0 9 20-5-0 8-2-0 Weaver, L. (W 5-2) * Mar 28, 2014 at Boston College-2 w 11-7 9 21-5-0 9-2-0 Voyles, J. (W 1-0) * Mar 29, 2014 at Boston College w 10-1 9 22-5-0 10-2-0 Holtmann, B. (W 4-0) Apr 01, 2014 FLORIDA GULF COAST w 8-3 9 23-5-0 10-2-0 Smith, G. (W 4-0) * Apr 04, 2014 NOTRE DAME w 8-7 (12) 24-5-0 11-2-0 Blatch, T. (W 1-0)	10125 313 178	2:56
* Mar 28, 2014 at Boston College-1 w 6-0 9 20-5-0 8-2-0 Weaver, L. (W 5-2) * Mar 28, 2014 at Boston College-2 w 11-7 9 21-5-0 9-2-0 Voyles, J. (W 1-0) * Mar 29, 2014 at Boston College w 10-1 9 22-5-0 10-2-0 Holtmann, B. (W 4-0) Apr 01, 2014 FLORIDA GULF COAST w 8-3 9 23-5-0 10-2-0 Smith, G. (W 4-0) * Apr 04, 2014 NOTRE DAME w 8-7 (12) 24-5-0 11-2-0 Blatch, T. (W 1-0)	313 178	
* Mar 28, 2014 at Boston College-2 w 11-7 9 21-5-0 9-2-0 Voyles, J. (W 1-0) * Mar 29, 2014 at Boston College w 10-1 9 22-5-0 10-2-0 Holtmann, B. (W 4-0) Apr 01, 2014 FLORIDA GULF COAST w 8-3 9 23-5-0 10-2-0 Smith, G. (W 4-0) * Apr 04, 2014 NOTRE DAME w 8-7 (12) 24-5-0 11-2-0 Blatch, T. (W 1-0)	178	
* Mar 29, 2014 at Boston College w 10-1 9 22-5-0 10-2-0 Holtmann, B. (W 4-0) Apr 01, 2014 FLORIDA GULF COAST w 8-3 9 23-5-0 10-2-0 Smith, G. (W 4-0) * Apr 04, 2014 NOTRE DAME w 8-7 (12) 24-5-0 11-2-0 Blatch, T. (W 1-0)		2:11
Apr 01, 2014 FLORIDA GULF COAST w 8-3 9 23-5-0 10-2-0 Smith, G. (W 4-0) * Apr 04, 2014 NOTRE DAME w 8-7 (12) 24-5-0 11-2-0 Blatch, T. (W 1-0)	745	2:58
* Apr 04, 2014 NOTRE DAME w 8-7 (12) 24-5-0 11-2-0 Blatch, T. (W 1-0)		2:23
	4685	2:50
* ADT UD, 2014 NOTRE DAIVIE-1 W 11-2 9 25-5-0 12-2-0 COMBTON IVI. IVV 3-01	5678	3:59
	6041	2:57
* Apr 06, 2014 NOTRE DAME-2 w 4-3 9 26-5-0 13-2-0 Holtmann, B. (W 5-0) Apr 08, 2014 #25 FLORIDA L 0-8 9 26-6-0 13-2-0 Strode, B. (L 0-1)	6041	2:36
• •	6514 2681	3:33 2:34
	3204	2:50
* Apr 12, 2014 at Georgia Tech L 4-12 9 26-8-0 13-4-0 Compton, M. (L 3-1) * Apr 13, 2014 at Georgia Tech w 5-4 9 27-8-0 14-4-0 Silva, D. (W 2-0)	3288	2:54
Apr 15, 2014	4162	2:41
* Apr 18, 2014 at Wake Forest w 7-1 9 29-8-0 15-4-0 Weaver, L. (W 6-3)	1684	2:28
* Apr 19, 2014 at Wake Forest w 4-3 (13) 30-8-0 16-4-0 Winston, J. (W 1-0)	953	4:12
*Apr 20, 2014 at Wake Forest L 2-5 9 30-9-0 16-5-0 Miller, P. (L 2-3)	851	2:43
Apr 22, 2014 STETSON w 4-0 9 31-9-0 16-5-0 Strode, B. (W 1-1)	4393	2:36
Apr 23, 2014 STETSON w 13-3 9 32-9-0 16-5-0 Silva, D. (W 3-0)	4040	3:06
* Apr 25, 2014 #1 VIRGINIA L 3-5 (10) 32-10-0 16-6-0 Smith, G. (L 4-1)	4852	3:42
* Apr 26, 2014 #1 VIRGINIA w 7-0 9 33-10-0 17-6-0 Compton, M. (W 4-1)	5572	3:00
* Apr 27, 2014 #1 VIRGINIA L 3-4 9 33-11-0 17-7-0 Holtmann, B. (L 5-1)	4791	3:18
May 03, 2014 MINNESOTA-1 w 5-4 9 34-11-0 17-7-0 Byrd, A. (W 1-0)	5196	2:58
May 03, 2014 MINNESOTA-2 w 3-2 9 35-11-0 17-7-0 Compton, M. (W 5-1)	5196	2:28
May 04, 2014 MINNESOTA w 7-1 9 36-11-0 17-7-0 Silva, D. (W 2-0)	4293	2:48
May 06, 2014 at Stetson w 9-4 9 37-11-0 17-7-0 Miller, P. (W 3-3)	2883	3:21
* May 09, 2014 at North Carolina w 7-0 9 38-11-0 18-7-0 Weaver, L. (W 7-3)	3942	2:51
* May 10, 2014 at North Carolina w 10-2 9 39-11-0 19-7-0 Compton, M. (W 6-1)	3039	3:12
* May 11, 2014 at North Carolina L 4-5 9 39-12-0 19-8-0 Smith, G. (L 4-2)	2028	3:05
May 13, 2014 UCF L 3-8 9 39-13-0 19-8-0 Byrd, A. (L 1-1)	3871	3:25
* May 15, 2014 DUKE w 3-0 9 40-13-0 20-8-0 Weaver, L. (W 8-3)	4326	2:34
* May 16, 2014 DUKE w 9-8 9 41-13-0 21-8-0 Compton, M. (W 7-1)	4595	4:02
* May 17, 2014 DUKE L 5-7 9 41-14-0 21-9-0 Miller, P. (L 3-4)	4910	2:51
	4738	2:24
^ May 21, 2014 vs North Carolina w 7-1 9 42-14-0 21-9-0 Strode, B. (W 2-1)	3531	3:07
^ May 21, 2014 vs North Carolina w 7-1 9 42-14-0 21-9-0 Strode, B. (W 2-1) ^ May 23, 2014 vs Maryland L 3-5 9 42-15-0 21-9-0 Compton, M. (L 7-2)	JJJI	

^{* =} Conference game

^{^ =} ACC Tournament - Greensboro, N.C.



2014 Florida State Baseball Individual Season/Career Summary for Florida State (as of May 28, 2014) (All games Sorted by Batting avg)



Record: 43-15 Home: 25-7 Away: 16-6 Neutral: 2-2 ACC: 21-9

						SEA	SON												CAR	EER						
Player	Avg	G-GS	AB	R	Н	2B	3B	HR	RBI	BB ł	Нbр	S0	Sb-Att	Avg	G-GS	AB	R	Н	2B	3B	HR	RBI	BB F	Нbр	S0	Sb-Att
8 DJ Stewart	.348	51-51	187	45	65	19	0	7	48	38	9	30	4-5	.357	111-111	412	95	147	44	2	12	107	76	17	70	12-17
53 Jose Brizuela	.325	58-58	212	45	69	14	2	3	38	21	11	37	13-15	.291	185-184	649	119	189	40	7	9	120	81	23	120	26-34
3 John Nogowski	.311	58-57	206	47	64	12	1	5	49	42	7	26	3-6	.283	169-138	505	104	143	28	3	9	105	90	22	79	7-15
43 Casey Smit	.300	53-35	140	25	42	2	0	1	25	33	3	32	3-4	.300	98-60	237	43	71	11	0	1	38	47	9	47	4-5
21 Ben DeLuzio	.287	49-48	167	34	48	7	5	1	27	19	5	44	16-18	.287	49-48	167	34	48	7	5	1	27	19	5	44	16-18
2 Josh Delph	.275	56-51	189	34	52	14	1	0	20	34	4	30	2-4	.271	155-122	431	85	117	30	1	1	61	79	20	81	10-16
25 Brett Knief	.270	53-40	152	26	41	5	0	2	22	16	4	31	4-4	.293	94-61	239	42	70	10	2	3	36	28	10	47	5-6
10 Justin Gonzalez	.246	54-54	191	42	47	16	2	3	38	46	9	66	3-5	.260	231-205	745	163	194	44	6	24	146	129	39	250	26-32
13 Danny De La Calle	.229	56-56	170	27	39	3	0	0	29	17	8	34	1-1	.229	56-56	170	27	39	3	0	0	29	17	8	34	1-1
12 John Sansone	.228	58-58	193	37	44	13	0	2	38	28	17	57	6-8	.231	121-119	386	73	89	24	0	4	70	61	30	113	8-13
32 Ladson Montgomery	.320	27-2	25	3	8	1	0	0	3	4	2	3	0-0	.291	51-5	55	4	16	2	0	0	6	8	4	4	0-0
15 Hank Truluck	.316	21-3	19	3	6	1	0	0	3	7	1	6	2-2	.316	21-3	19	3	6	1	0	0	3	7	1	6	2-2
1 Nick Graganella	.231	32-0	13	6	3	0	0	0	3	3	0	8	0-0	.231	32-0	13	6	3	0	0	0	3	3	0	8	0-0
28 Lee Howard	.200	7-0	5	0	1	0	0	0	2	0	0	2	0-0	.040	31-0	25	0	1	0	0	0	2	2	0	11	0-0
20 Gage West	.167	25-4	30	6	5	1	1	2	8	3	0	9	0-0	.167	25-4	30	6	5	1	1	2	8	3	0	9	0-0
44 Jameis Winston	.132	23-5	38	6	5	2	0	0	4	8	1	9	0-0	.210	64-37	157	27	33	9	3	0	13	30	6	42	2-4
27 Matt Mulroy	.000	4-0	2	2	0	0	0	0	1	0	0	0	0-0	.000	4-0	2	2	0	0	0	0	1	0	0	0	0-0
19 Gage Smith	.000	2-0	2	0	0	0	0	0	0	0	0	1	0-0	.000	2-0	2	0	0	0	0	0	0	0	0	1	0-0
40 Peter Miller	.000	2-0	1	0	0	0	0	0	0	0	0	0	0-0	.500	10-0	8	1	4	1	0	0	3	1	0	1	0-0
Totals	.278	58-58	1942	388	539	110	12	26	358	319	81	425	57-72													
Opponents	.236	58-58	1940	204	457	85	4	23	185	175	34	420	25-45													

(All games Sorted by Earned run avg)

							SEAS	ON	()					3/					(CAREI	ER					
Player	ERA	W-L	App	GS	CG	Sho	Sv	ΙP	Н	R	ER	BB	S0	ERA	W-L	App	GS	CG	Sho	Sv	ΙP	Н	R	ER	BB	SO
19 Gage Smith	2.08	5-2	38	0	0	0	1	60.2	52	16	14	5	31		14-4	112	0	0	0	5	154.2	140	53	42	30	95
7 Luke Weaver	2.66	8-3	15	15	2	1	0	101.1	83	33	30	22	81	3.07	16-5	48	36	2	1	1	240.2	202	90	82	62	240
17 Mike Compton	3.06	7-2	14	14	1	1	0	82.1	88	35	28	18	50	2.96	19-4	32	32	1	1	0	173.1	177	70	57	46	114
44 Jameis Winston	1.17	1-0	23	0	0	0	7	30.2	18	7	4	6	29	2.03	2-2	40	0	0	0	9	57.2	36	18	13	18	50
37 Brandon Leibrandt	1.83	4-1	6	6	1	0	0	39.1	31	11	8	9	30	2.89	22-8	41	41	2	0	0	227.1	209	92	73	68	190
24 Dylan Silva	1.90	4-0	17	1	0	0	1	23.2	16	6	5	14	28	1.56	4-0	24	1	0	0	1	34.2	20	12	6	24	35
51 Brandon Johnson	1.98	0-0	11	0	0	0	1	13.2	14	7	3	4	9	3.66	2-1	45	0	0	0	1	51.2	52	27	21	17	32
5 Billy Strode	2.78	2-1	23	4	0	0	0	45.1	35	15	14	20	45	2.62	3-1	43	7	0	0	1	82.1	65	27	24	28	78
33 Bryant Holtmann	3.68	5-1	14	6	0	0	0	36.2	31	15	15	12	29	3.67	10-1	60	7	0	0	0	98.0	86	41	40	40	69
31 Alec Byrd	3.68	1-1	9	1	0	0	0	14.2	14	7	6	8	13	3.68	1-1	9	1	0	0	0	14.2	14	7	6	8	13
42 Jim Voyles	4.05	1-0	5	0	0	0	0	6.2	7	3	3	2	3	4.05	1-0	5	0	0	0	0	6.2	7	3	3	2	3
40 Peter Miller	5.14	3-4	17	7	0	0	1	42.0	38	26	24	31	53	4.09	14-8	49	30	0	0	1	145.1	140	81	66	87	137
16 Taylor Blatch	6.23	1-0	14	2	0	0	0	17.1	13	12	12	19	11	6.23	1-0	14	2	0	0	0	17.1	13	12	12	19	11
36 Kenny Burkhead	8.44	1-0	10	2	0	0	0	10.2	17	11	10	5	8	7.85	1-0	17	2	0	0	0	18.1	26	17	16	11	11
Totals		43-15	58	58	4	7	11	525.0	457	204	176	175	420													
Opponents	6.09	15-43	58	58	0	1	8	508.0	539	388	344	319	425													



2014 Florida State Baseball Individual Season/Career Summary for Florida State (as of May 28, 2014) (All games Sorted by Fielding pct)



					SEASO	N									CAREE	R				
Player	CH	PO	Α	Ε	Fld%	SBA	CSB	SBA%	PB	CI	Ch	PO	Α	Ε	Fld%	SBA	CSB	SBA%	PB	CI
2 Josh Delph	61	58	3	0	1.000	0	0		0	0	202	194	6	2	.990	0	0		0	0
20 Gage West	28	27	1	0	1.000	0	0		4	0	28	27	1	0	1.000	0	0		4	0
7 Luke Weaver	25	7	18	0	1.000	2	1	.667	0	0	55	19	34	2	.964	17	11	.607	0	0
5 Billy Strode	14	2	12	0	1.000	4	4	.500	0	0	23	7	16	0	1.000	7	6	.538	0	0
1 Nick Graganella	9	9	0	0	1.000	0	0		0	0	9	9	0	0	1.000	0	0		0	0
33 Bryant Holtmann	5	2	3	0	1.000	1	1	.500	0	0	23	5	15	3	.870	8	3	.727	0	0
28 Lee Howard	4	4	0	0	1.000	0	0		0	0	18	17	1	0	1.000	1	0	1.000	0	0
31 Alec Byrd	4	1	3	0	1.000	0	0		0	0	4	1	3	0	1.000	0	0		0	0
36 Kenny Burkhead	4	1	3	0	1.000	0	0		0	0	6	3	3	0	1.000	0	0		0	0
42 Jim Voyles	3	0	3	0	1.000	0	0		0	0	3	0	3	0	1.000	0	0		0	0
51 Brandon Johnson	3	0	3	0	1.000	0	0		0	0	12	4	8	0	1.000	2	0	1.000	0	0
27 Matt Mulroy	2	2	0	0	1.000	0	0		0	0	2	2	0	0	1.000	0	0		0	0
13 Danny De La Calle	406	364	41	1	.998	23	14	.622	3	0	406	364	41	1	.998	23	14	.622	3	0
3 John Nogowski	573	512	58	3	.995	0	0		0	0	1017	908	103	6	.994	0	0		0	0
32 Ladson Montgomery	34	30	3	1	.971	2	2	.500	1	0	96	88	6	2	.979	3	2	.600	2	0
25 Brett Knief	65	61	2	2	.969	0	0		0	0	101	96	2	3	.970	0	0		0	0
8 DJ Stewart	95	90	2	3	.968	0	0		0	0	183	173	5	5	.973	0	0		0	0
21 Ben DeLuzio	94	88	3	3	.968	0	0		0	0	94	88	3	3	.968	0	0		0	0
17 Mike Compton	29	13	15	1	.966	7	3	.700	0	0	41	15	23	3	.927	13	10	.565	0	0
43 Casey Smit	54	34	18	2	.963	0	0		0	0	266	205	54	7	.974	0	0		0	0
10 Justin Gonzalez	270	104	154	12	.956	0	0		0	0	917	309	553	55	.940	0	0		0	0
19 Gage Smith	22	3	18	1	.955	5	4	.556	0	0	49	7	38	4	.918	17	7	.708	0	0
12 John Sansone	287	103	170	14	.951	0	0		0	0	531	193	314	24	.955	0	0		0	0
15 Hank Truluck	20	7	12	1	.950	0	0		0	0	20	7	12	1	.950	0	0		0	0
37 Brandon Leibrandt	15	2	12	1	.933	1	2	.333	0	0	64	10	50	4	.938	24	14	.632	0	0
53 Jose Brizuela	168	39	112	17	.899	0	0		0	0	447	185	218	44	.902	0	0		0	0
40 Peter Miller	17	4	11	2	.882	4	3	.571	0	0	54	20	31	3	.944	16	7	.696	0	0
44 Jameis Winston	15	6	7	2	.867	1	1	.500	0	0	82	60	16	6	.927	3	1	.750	0	0
24 Dylan Silva	6	2	2	2	.667	0	1	.000	0	0	8	2	4	2	.750	1	1	.500	0	0
16 Taylor Blatch	1	0	0	1	.000	0	0		0	0	1	0	0	1	.000	0	0		0	0
Totals	2333	1575	689	69	.970	25	20	.556	8	0										
Opponents	2117	1524	541	52	.975	57	15	.792	13	0										

1 NICK GRAGANELLA • INF

- Went 1-for-1 with an RBI at Boston College (3/29)... three RBI on the season.
- Went 1-for-2 as a pinch hitter vs. UCF (3/12), recording an RBI single.
- Collected his first hit as a Seminole on a single in the eighth inning of Sunday's series finale against Niagara (2/16).
- Made his Florida State debut on opening day against Niagara (2/14).

SEASON-HIGHS

AB	2	3x, last at Georgia Tech (4/12)
		6x, last North Carolina (5/9)
Н	1	3x, last at Boston College (3/29)
BB	1	2x, last Notre Dame-1 (4/6)
RBI.	1	3x. last at Boston College (3/29)

2 JOSH DELPH • OF

- Third Team All-ACC.
- ACC ranks: T-12th walks (34), T-16th doubles (14).
- Only Seminole regular without an error on the season (perfect in 61 chances).
- Had a .467 OBP in the ACC Tournament (three games), including three hits and four walks in 15 plate appearances.
- Against Duke (5/16), went 2-for-5 with a double, two RBI and two runs scored.
- Reached base in 6 of 14 appearances against Minnesota (5/3-4)...included a hit, three walks, and two HBP
- Had a two-run single Friday against No. 1 Virginia (4/25) and went 3-for-5 Saturday in the Noles 7-0 win.
- Had a season-high three hits in back-to-back games against Georgia Tech (4/13) and Jacksonville (4/15).
- Against the Yellow Jackets, finished with two doubles, a run, a walk, and the game winning two-run single in the 5-4 Seminole win.
- Went 4-for-12 with two doubles, two runs scored, three walks and an RBI in the sweep against Notre Dame (4/4-6).
- Had a hit and two runs scored in each of the final two games at Boston College (3/28-29).
- Went 2-for-6 in the first game of the doubleheader at Clemson (3/22); scored two runs and had an RBI.
- Registered his first career triple on the road at Jacksonville (2/18), bringing home the last run in a five-run ninth inning to give FSU a 12-6 win over the Dolphins.
- Recorded two hits, both doubles, against Niagara on opening day (2/14).

AB..... 7......at Wake Forest (4/19)

SEASON-HIGHS

	, ,
R 2	7x, last Duke (5/16)
H3	3x, last Virginia (4/26)
BB 2	6x, last vs. Virginia (5/24 - ACC)
RBI 3	at Stetson (5/6)
CAREER-HIGHS	
AB 7	at Wake Forest (4/19/14)
R 3	2x, last Georgia Tech-2 (3/22/13)
H4	Presbyterian (3/6/13)
BB 4	Boston College (3/8/13)
RBI4	Stetson (3/20/13)

3 JOHN NOGOWSKI • 1B

- First Team All-ACC.
- ACC ranks: T-1st RBI (49), T-4th runs (47), 5th walks (42), 8th OBP (.433), 17th avg. (.311), 18th slugging pct. (.451), T-18th hits (64).
- Had hits and an RBI in all three games at the ACC Tournament (5/21-24), including his fifth home run of the season in the opener against North Carolina.
- Hit .769 (10-for-13) against Minnesota (5/3-4), including nine singles and a double.
- Also had three runs and three RBI against the Golden Gophers...had a streak of seven consecutive plate appearances with a hit.
- Had the walk-off single in the bottom of the ninth against Minnesota (5/3), rallying the Noles from a 4-3 hole entering the frame for a 5-4 victory.
- Had four walks, two runs scored and an RBI in the series against No. 1 Virginia (4/25-27).
- Went 3-for-6 with five runs scored, two walks and an RBI over two games versus Stetson (4/22-23).
- Multiple hits in two games at Wake Forest (4/18, 4/20); reached base 7-of-15 appearances against the Demon Deacons.
- Hit two home runs in the opener of the double-header against Notre Dame (4/6)...second on team with five home runs.
- Hit his second home run of the season on the first pitch of the fourth inning against FGCU...finished 1-for-3 with two RBI, two runs and a walk.
- Started and ended a remarkable nine-run ninthinning rally at Boston College-2 (3/28)...led off the frame with a single (later scored), and finished the scoring with a game-winning grand slam for his first home run of the season...Noles entered the inning down 7-2 and won 11-7.
- Went 2-for-3 with a double, two RBI, and a run scored in the rubber match vs. Maryland (3/9).
- Hit .333 (3-9) with a double, triple, four RBI, three runs scored and drew three walks against Miami (2/28-3/2).
- Hit .250 (2-8) with a double, three RBI, three runs scored and drew four walks against Niagara (2/14-16).

SEASON-HIGHS

R 3	Stetson (4/23)
H4	Minnesota-2 (5/3)
BB 3	3x, last at Wake Forest (4/19)
RBI 4	2x, last Notre Dame-1 (4/6)
HR 2	Notre Dame-1 (4/6)
CAREER-HIGHS	
AB 6	NC State-2 (3/15/14)
	NC State-2 (3/15/14) 2x, last Stetson (4/23/14)
R3	, ,
R 3 H 4	2x, last Stetson (4/23/14)
R 3 H 4 BB 3	2x, last Stetson (4/23/14) Minnesota-2 (5/3/14)

5 BILLY STRODE • LHP

- Threw only 71 pitches in six innings at the ACC Tournament against North Carolina (5/21), allowing four hits and striking out five while allowing no runs in the 7-1 FSU victory.
- Streak of 17.2 innings without allowing an earned

run ended at North Carolina (5/11).

- In three appearances against the Tar Heels this season (one start), went 9.1 innings, allowing an earned run on six hits and struck out six (0.96 ERA).
- In four starts this season (22.0 innings), has allowed two earned runs and struck out 18 (0.82 ERA).
- Entered for Luke Weaver at North Carolina (5/9), threw final two innings to help notch the first shutout against the Tar Heels since March 23, 2001.
- Preserved the shutout win against No. 1 Virginia (4/26) with 2.2 relief innings...Virginia had the nation's longest streak without getting shutout at 156 games, dating to February 2012.
- Second start came against Jacksonville (4/15), where he allowed five hits and one earned run in the no decision.
- First start of the season against Florida (4/8); allowed one earned run in 4.0 innings.
- Has 45 strikeouts over 45.1 innings pitched.
- Struck out five in two scoreless innings pitched at Jacksonville (2/18).
- Pitched a scoreless frame against Maryland (3/7).

SEASON-HIGHS

Н5	Jacksonville (4/15)
R 3	2x, last at Boston College-2 (3/28)
ER 3	2x, last at Boston College-2 (3/28)
BB 3	2x, last Minnesota-1 (5/3)
SO 5	3x, last vs. UNC (5/21 - ACC)
CAREER-HIGHS	
IP 6.0	4x, last vs. UNC (5/21/14 - ACC)
Н 5	2x, last Jacksonville (4/15/14)
R4	Florida Gulf Coast (4/2/13)
ER 4	Florida Gulf Coast (4/2/13)
BB 3	2x, last Minnesota-1 (5/3/14)

STRODE'S CAREER APPEARANCES

SO 9...... Stetson (3/20/13)

2013	(3 STARTS, 20 APPEARANCE	S - 1.	0, 2	43	ERA	; 1 8	SV)
Date	Opp. (W-L-ND-SV) GS	ΙP	Н	R	ER :	BB	K
2/17	Rhode Island (ND)	2.0	1	0	0	0	2
3/1	Villanova (ND)	1.0	0	0	0	0	0
3/6	Presbyterian (ND) *	1.2	2	1	1	0	0
3/15	at Maryland (ND)	0.2	0	0	0	0	0
3/20	Stetson (W) *	6.0	3	1	0	2	9
3/29	at Virginia Tech (ND)	3.0	1	0	0	1	0
4/2	Fla. Gulf Coast (ND) *	4.1	4	4	4	2	3
4/9	Florida (ND)	0.2	0	0	0	0	0
4/13	Duke-1 (ND)	3.0	3	0	0	0	4
4/16	South Alabama (ND)	1.0	0	0	0	0	1
4/21	at Virginia (ND)	1.2	0	0	0	0	2
4/27	Wake Forest (ND)	0.1	2	0	0	0	0
5/3	UCF (ND)	0.1	1	2	2	1	1
5/7	at Stetson (ND)	2.0	5	1	1	0	3
5/17	Clemson (ND)	0.2	0	0	0	0	1
5/18	Clemson (SV)	4.0	4	0	0	0	2
5/22	vs. Georgia Tech (ND)	1.0	0	0	0	0	1
5/25	vs. Virginia (ND)	1.2	1	1	1	1	2
6/2	Troy (ND)	1.0	1	0	0	0	1
6/8	Indiana (ND)	1.0	2	2	1	1	1

2014 (4 STARTS, 23 APPEARANCES - 2-1, 2.78 ERA)

Date Opp. (W-L-ND-SV) GS IP H R ER BB K

2/14	Niagara (ND)		0.1	1	2	2	2	1
2/18	at Jacksonville (ND)		2.0	1	0	0	1	5
2/21	Georgia (ND)		1.2	1	0	0	1	3
3/2	Miami (ND)		0.1	2	2	2	0	1
3/5	at USF (ND)		2.0	2	0	0	1	1
3/7	Maryland (ND)		1.0	1	0	0	0	0
3/11	at UCF (ND)		1.0	3	3	3	1	2
3/15	NC State-2 (ND)		0.2	1	0	0	1	1
3/22	at Clemson-2 (ND)		0.1	0	0	0	0	0
3/28	at Boston Col2 (ND)		1.1	3	3	3	1	2
4/4	Notre Dame (ND)		0.0	0	1	1	0	0
4/8	Florida (L)	*	4.0	2	1	1	3	4
4/15	Jacksonville (ND)	*	6.0	5	1	1	1	4
4/22	Stetson (W)	*	6.0	2	0	0	2	5
4/26	Virginia (ND)		2.2	2	0	0	0	3
4/27	Virginia (ND)		0.1	1	0	0	1	1
5/3	Minnesota-1 (ND)		3.2	1	0	0	3	4
5/6	at Stetson (ND)		1.0	0	1	0	0	0
5/9	at UNC (ND)		2.0	1	0	0	0	1
5/11	at UNC (ND)		1.1	1	1	1	2	0
5/13	UCF (ND)		1.0	1	0	0	0	1
5/16	Duke (ND)		0.2	0	0	0	0	1
5/21	vs. UNC (W)	*	6.0	4	0	0	0	5

7 LUKE WEAVER • RHP

- First Team All-ACC.
- ACC ranks: T-2nd IP (101.1), T-3rd wins (8), 8th K's (81) [3rd K's looking - 21], 15th opp. batting avg. (.224), 16th ERA (2.66).
- Streak of 19.2 IP without allowing a run ended in the third against Virginia (5/24), dating back to the first inning against Minnesota (5/3).
- Against Duke (5/15), second consecutive week going 7.0 innings allowing no runs...fourth start this season and 12th of career he left without allowing an earned run.
- Against UNC (5/9), went 7.0 innings of shutout ball, allowing five hits and striking out six.
- Left against Minnesota-1 (5/3) after getting hit with a hard liner - went 4.1 innings, allowing four hits and earned run against the Golden Gophers.
- No decision against No. 1 Virginia (4/25); went 7.0 innings and allowed three runs in the extra-inning
- · Pitched his second complete game of the year at Wake Forest (4/18), allowing only one run on three hits with seven strikeouts for his sixth win of the year.
- Became the first Seminole with multiple complete games in a season since Sean Gilmartin had two in 2009.
- Allowed five runs (four earned) in the first inning at Georgia Tech (4/11), but responded by allowing only four baserunners the next six innings...GT won 5-3.
- Two-time ACC Pitcher of the Week in 2014 1st against NC State (3/14, first of career), second against Boston College (3/28).
- Rebounded from the loss at Clemson (3/21) by tossing a one-hit shutout in a 6-0 win at Boston College-1 (3/28)...set a career-high with 9.0 innings pitched.
- Joined teammate Mike Compton (3/9 vs. Maryland) for the first two complete game shutouts in ACC play this season.
- Allowed only one run on seven hits against NC State (3/14) while striking out seven.

- · Allowed four hits in 7.0 innings against Maryland (3/7).
- · Suffered first loss of the season against Miami (2/28), allowing three runs, one earned, on six hits over 6.0 innings; struck out seven.
- · Allowed zero hits and struck out seven in six innings as the opening day starter against Niagara (2/14).

SEASON-HIGHS

IP 9.0	2x, last at Wake Forest (4/18)
H11	at Clemson (3/21)
R 6	at Clemson (3/21)
ER 6	at Clemson (3/21)
BB 4	vs. Virginia (5/24 - ACC)
SO 8	2x, last Notre Dame (4/4)
CAREER HIGHS	

CAREER-HIGH	S
IP 9.0	2x, last at Wake Forest (4/18/14)
H11	at Clemson (3/21/14)
R 7	at Virginia-1 (4/20/13)
ER 7	at Virginia-1 (4/20/13)
BB 4	2x, last vs. Virginia (5/24/14 - ACC)
SO 14	Troy (6/1/13 - NCAA Regional)

WEAVER'S CAREER APPEARANCES

2012 (6 STARTS, 16 APPEAR	ANCE	S - 1-	0, 5.	93	EKA	1;13	5V)
Date	Opp. (W-L-ND-SV)	GS	ΙP	Н	R	ER	ВВ	K
2/21	Jacksonville (ND)	*	1.1	3	6	6	4	1
3/6	at UCF (ND)	*	3.0	5	4	4	1	3
3/13	at Florida (ND)	*	2.0	1	2	2	3	1
3/21	Stetson (W)	*	7.0	4	1	0	1	4

0.2 1 1 1 1 0 3/27 vs. Florida (ND) 2.2 2 1 1 0 5 4/10 Florida (ND) 4/15 at Boston College (ND) 3.0 2 3 1 1 4 4/18 North Georgia (ND) 1.0 0 0 0 0 0 4/21 Miami (ND) 3.0 1 0 0 0 4 4/29 Rhode Island (ND) 2.2 3 1 1 1 3 2 2 2 * 3.0 4 3 Maryland (ND) 4.0 6 2 2 1 3 5/14 at Clemson (ND)

5/19 NC State (SV) 3.0 1 0 0 1 5 5/26 vs. Virginia (ND) 1.1 2 4 4 6/10 Stanford (ND) 0.1 1 0 0 1 1

6/21 vs. Arizona (ND)

2012 (15 STARTS 17 ARREADANCES - 7-2 2 20 FRA)

3.0 5 3 3 2 2

2013	(15 STARTS, 17 APPEAL	(A)	NCES	- 7	-2,	2.29) EK	A)
Date	Opp. (W-L-ND-SV)	S	IP	Η	R	ER	BB	K
2/15	Rhode Island (ND)		1.0	1	1	1	1	2
2/20	Jacksonville (W)	*	6.0	1	0	0	0	9
3/1	Villanova (ND)		1.0	0	0	0	0	2
3/5	Presbyterian (W)	*	6.0	3	0	0	0	8
3/12	at Florida (W)	*	6.1	3	1	0	2	5
3/19	Stetson (ND)	*	6.2	7	2	2	1	4
3/26	vs. Florida (ND)	*	6.0	3	1	1	1	9
4/5	at Miami (ND)	*	5.0	8	2	2	1	6
4/12	Duke (W)	*	7.0	6	1	1	0	6
4/20	at Virginia-1 (L)	*	4.2	6	7	7	3	5
4/26	Wake Forest (W)	*	7.0	3	0	0	3	9
5/3	UCF (ND)	*	7.0	6	0	0	1	9
5/11	at NC State (L)	*	7.0	8	3	3	1	9
5/17	Clemson (W)	*	7.1	7	1	1	2	8
5/23	vs. Virginia Tech (ND)) *	6.1	5	2	2	1	9
6/1	Troy (W)	*	8.0	4	0	0	0	14
6/8	Indiana (ND)	*	6.0	7	5	5	2	5

20	2014 (15 STARTS, 15 APPEARANCES - 8-3, 2.66 ERA)								
Da	ite	Opp. (W-L-ND-SV)	S	IP	Н	R	ER	BB	K
2/1	14	Niagara (W)	*	6.0	0	0	0	1	7
2/2	21	Georgia (W)	*	5.0	8	3	3	2	2
2/2	28	Miami (L)	*	6.0	6	3	1	2	7
3/7	7	Maryland (W)	*	7.0	4	2	2	1	8
3/1	14	NC State (W)	*	6.1	7	1	1	2	7
3/2	21	at Clemson (L)	*	7.0	11	6	6	1	3
3/2	28	at Boston Col1 (W)	*	9.0	1	0	0	2	4
4/4	4	Notre Dame (ND)	*	7.2	8	4	4	1	8
4/1	11	at Georgia Tech (L)	*	7.0	6	5	4	2	5
4/1	18	at Wake Forest (W)	*	9.0	3	1	1	1	7
4/2	25	Virginia (ND)	*	7.0	9	3	3	0	5
5/3	3	Minnesota-1 (ND)	*	4.1	4	1	1	0	2
5/9	9	at North Carolina (W)	*	7.0	5	0	0	2	6
5/1	16	Duke (W)	*	7.0	5	0	0	1	4
5/2	24	vs. Virginia (ND)	*	6.0	6	4	4	4	6

8 DJ STEWART • OF

- · Named the ACC Player of the Year; seventh Seminole to win the award, and first since James Ramsey in 2012...also First Team All-ACC.
- · Semifinalist for the Howser Trophy and Golden Spikes Award.
- · Accepted invite to play with USA Collegiate National team this summer.
- School-record 65 game streak of reaching base ended against Minnesota-2 (5/3).
- ACC ranks: 1st slugging pct. (.561), 2nd avg. (.348), 2nd OBP (.469), T-2nd doubles (19), 3rd RBI (48) [1st RBI/game - 0.94], T-7th runs (45), T-7th home runs (7), 8th walks (38), T-15th hits (65).
- Tied career-highs with four hits and three runs against Duke (5/16), and tied a season-high with three RBI against the Blue Devils.
- Went 3-for-4 with three doubles and three RBI at UNC (5/9)...first Seminole since Sherman Johnson on April 27, 2012 to record three doubles in a game.
- Against Minnesota-1 (5/3), had the game-tying RBI on a single, went to second on the throw, stole third (his third SB of the year), and scored the winning run on John Nogowski's RBI single.
- Reached base in 6-of-10 (.600) appearances against No. 1 Virginia.
- Finished with four RBI at Wake Forest (4/18-20).
- Went 5-for-12 at Georgia Tech (4/11-13), with a double, home run, four RBI, two runs and two walks.
- Returned against Notre Dame (4/4) after a fourgame absence with two home runs and three RBI in the extra-inning Seminole victory.
- Hit home runs in both games at UCF (3/11-12), his second and third of the season.
- · Hit his first home run of the season in the third inning against Georgia (2/22), tying the game 3-3 en route to a 10-4 FSU victory.
- · Reached base in all five plate appearances (single, two doubles, and two walks) and scored two runs at Jacksonville (2/18) - Stewart graduated high school from The Bolles School in Jacksonville.
- · Career-high four hits in the season opener against Niagara (2/14) that extended his hitting streak to 18 games - streak came to an end in game two (2/15).

SEASON-HIGHS

AB7	NC State-2 (3/15)
R 3	4x, last Duke (5/16)
H 4	3x, last Duke (5/16)
BB 3	Niagara (2/16)
	7x, last Duke (5/16)
HR 2	Notre Dame (4/4)
CAREER-HIGHS	
AB 7	NC State-2 (3/15/14)

R	3	4x, last Duke (5/16)
Н	4	4x, last Duke (5/16)
ВВ	3	3x, last Niagara (2/16/14)
RBI	6	Georgia Tech-2 (3/22/13)
HR	2	

10 JUSTIN GONZALEZ • SS

- ACC ranks: 3rd walks (46), T-8th doubles (16), T-15th runs (42), T-16th RBI (38), 17th OBP (.410).
- In the win against No. 3 Virginia (5/24) in the ACC Tournament, had one of the defensive plays of the year for the 'Noles with a diving snag that started a double play with FSU clinging to a 5-4, eighth-inning lead.
- Against UNC in the ACC Tournament opener (5/21), hit a home run for the second consecutive game...finished 2-for-3 with two RBI, two runs, and a walk.
- Tied a season-high with three RBI against Duke (5/17), including his second home run of the season.
- Hitting in the No. 8 spot, went 2-for-5 with two RBI-doubles at UNC (5/10) and his third stolen base of the year.
- Batting in the No. 7 spot for the first time this season, went 2-for-3 with a double, run, RBI and walk against No. 1 Virginia (4/25).
- Went 3-for-4 against Stetson with an RBI hitting out of the No. 6 hole for the first time this season.
- Hit a double, had three RBI and a run scored at Boston College-2 (3/28).
- Hit his first home run of the season at Clemson (3/22)
- Reached base in 11 consecutive plate appearances (five walks, three HBP, three hits) against Niagara (2/15-16) and at Jacksonville (2/18) before striking out in the fifth inning at JU.
- Tied the single-game school record with three HBPs in Saturday's contest vs. Niagara (2/15); fifth in school history with 38 career HBP.
- Career-high 12-game hitting streak ended at Jack-sonville (2/18), but still scored three runs in the 12-6 FSU win.

AB..... 6......2x, last at Clemson-1 (3/22)

SEASON-HIGHS

R 3	at Jacksonville (2/18)
H 3	4x, last Stetson (4/22)
BB 3	2x, last NC State (3/14)
RBI 3	3x, last Duke (5/17)
CAREER-HIGHS	
AB 6	3x, last at Clemson-1 (3/22/14)
R4	Hofstra (2/28/10)
	Hofstra (2/28/10) 11x, last Stetson (4/22/14)
Н3	

HR 2 Miami (4/20/12)

12 JOHN SANSONE • 2B

- ACC ranks: T-2nd HBP (17), T-16th RBI (38).
- Has started 119 games in career (2013 61; 2014 58)...11th in school history with 30 HBP.
- In four games against No. 1/3 Virginia this year, most recently at the ACC Tournament (5/24), has gone 5-for-13 with three runs and seven RBI...also has a home run, two sac flies, and a HBP against the Cavaliers.
- Went 2-for-3 with two doubles, two runs and an RBI at Stetson (5/6).
- \bullet Went 3-for-5 with two RBI and two runs against Stetson (4/23).
- Finished the Notre Dame series (4/4-6) with a .333 average (3-for-9), two runs, two RBI, and five walks.
- Tied a season high with three RBI at Boston College (3/29).
- Went 5-for-10 over three games at Clemson (3/21-22).
- Went 3-for-5 over two games at UCF; tallied a double, three runs, three RBI, a walk, and was hit by pitch three times vs. the Knights.
- Hit a two-run home run and a double in going 3-for-4 with three RBI and two runs scored at Jacksonville (2/18)...tied a career-high with three hits.

SEASON-HIGHS

AB	. 5	/x, last Duke (5/16)
R	. 3	at UCF (3/12)
Н	. 3	2x, last Stetson (4/23)
ВВ	. 3	2x, last Notre Dame (4/4)
RBI	. 4	Virginia (4/26)
CAREI	ER-HIGHS	

1 (D 1 (E/16)

AB	5	
R	4	
Н	3	6x, last Stetson (4/23/14)
BB	3	3x, last Notre Dame (4/4/14)
RBI	4	2x, last Virginia (4/26/14)

13 DANNY DE LA CALLE • C

- ACC ranks: T-3rd runners caught stealing (14), T-3rd runners picked off (4).
- Against UNC (5/21), had a double and two RBI... reached base in three of ten plates appearances.
- $\bullet\,$ Against Duke (5/15-17), hit .400 (2-for-5) with two runs, two RBI, four walks and a sac fly.
- Had his second double of the season against UCF (5/13).
- Recorded a hit in all three games at UNC (5/9-11)... finished Sunday's game 2-for-4 with a run and RBI.
- Career-high seven-game hitting streak ended against No. 1 Virginia (4/26)...during streak, hit 13-for-24 with five RBI, four runs, and a walk.
- Fielded a bunt attempt and tagged the runner attempting to score from third in the ninth of the 3-3 ballgame against Wake Forest (4/19)...Noles won 4-3 in 13 innings.
- Went 3-for-4 against Jacksonville (4/15), setting a career-high for hits in a game.
- Threw out three base runners versus Florida (4/8) one stealing and two pick offs.
- Went 2-for-4 vs. UCF (3/12), tying a career-high

with three RBI and two runs scored.

- Batting 4-for-6 with the bases loaded this season.
- Had five RBI in the two-game series against Georgia (2/21-22), including a career-high three on Saturday.
- Sixth-inning single vs. Georgia (2/22) tied the game at 4-all; 2-run single in 7th made the score 8-4 FSU in eventual 10-4 Seminole victory.
- Drove in two runs on his first career hit at FSU in the series finale against the Purple Eagles (2/16).

SEASON-HIGHS

AB	5	4x, last at Wake Forest (4/19)
R	2	3x, last at UCF (3/12)
Н	3	2x, last at Wake Forest (4/20)
ВВ	3	Duke (5/16)
RBI	3	2x, last at UCF (3/12)

15 HANK TRULUCK • INF

- RBI single against Duke (5/17)...6-for-19 at the plate.
- Started and had a single and stolen base in one plate appearance against Stetson (4/23).
- Had his first extra base hit as a Seminole against Notre Dame-1 (4/6)...the double also recorded his second RBI in as many weekends.
- Picked up his first career RBI in the opener at Boston College (3/28), then started the second game of the doubleheader later in the day.
- Received his first career start at Clemson (3/22) in game one of doubleheader as DH...walked and struck out in two plate appearances.
- Recorded a single in his first collegiate plate appearance against Niagara (2/14).
- Singled as a 7th-inning pinch hitter vs. Georgia (2/22).

SEASON-HIGHS

AB	2	3x, last UCF (5/13)
R	1	3x, last at UNC (5/11)
Н	1	6x, last Duke (5/17)
BB	1	6x, last UCF (5/13)
RBI	1	3x, last Duke (5/17)

16 TAYLOR BLATCH • RHP

- Second start came against Minnesota (5/4)...went two innings, allowing an earned run and did not factor in the decision.
- First career start came against Stetson (4/23)...went 2.1 innings, allowing two runs on one hit in the nodecision.
- Struck out two batters in a scoreless inning against Florida (4/8).
- Pitched a scoreless 12th inning against Notre Dame (4/4) to record his first career win as a Seminole.
- Threw two innings of no-hit ball at UCF (3/12).
- Pitched 2.2 innings against Miami (2/28), giving up no hits or runs and striking out two.
- Made collegiate debut against Niagara (2/15).

SEASON-HIGHS

IP 2.2	Miami (2/28)
H4	Minnesota (5/4)
R3	at Clemson (3/21)
ER 3	at Clemson (3/21)

BB 3	2x, last Duke (5/17)
SO 2	3x, last Florida (4/8)

BLATCH'S CAREER APPEARANCES

2014 (2 STARTS, 14 APPEARANCES - 1-0, 6.23 ERA)								
Date	Opp. (W-L-ND-SV) G	S	ΙP	Н	R	ER	BB	K
2/15	Niagara (ND)		0.0	2	1	1	1	0
2/28	Miami (ND)		2.2	0	0	0	1	2
3/7	Maryland (ND)		1.0	3	1	1	0	1
3/12	at UCF (ND)		2.0	0	0	0	2	2
3/15	NC State-2 (ND)		1.0	1	1	1	1	1
3/21	at Clemson (ND)		1.0	2	3	3	2	0
4/4	Notre Dame (W)		1.0	0	0	0	0	1
4/8	Florida (ND)		1.0	0	0	0	0	2
4/12	at Georgia Tech (ND)		0.1	0	2	2	2	0
4/20	at Wake Forest (ND)		0.1	0	0	0	0	0
4/23	Stetson (ND)	*	2.1	1	2	2	2	1
5/4	Minnesota (ND)	*	2.0	4	1	1	2	1
5/13	UCF (ND)		0.2	0	0	0	3	0
5/17	Duke (ND)		2.0	0	1	1	3	0

17 MIKE COMPTON • RHP

- ACC ranks: T-8th wins (7), T-16th IP (82.1)
- Allowed two runs over eight innings in win at UNC (5/10)...second longest outing of career (9.0 innings vs. Maryland, 3/9).
- Another solid performance against Minnesota-2 (5/3), going 7.2 innings, allowing only two earned runs and seven hits for his fifth win of the season.
- Held No. 1 Virginia to seven hits over 6.1 innings in getting his fourth win of the year...first time since February 2012 (156 games longest in nation) that the Cavaliers had been shutout.
- Allowed two runs in five innings in a no decision at Wake Forest (4/19); Noles won 4-3 in 13 innings.
- Surrendered 10 hits to Notre Dame-1 (4/6), all singles, and only allowed one run in six innings in picking up his third win of the season.
- Was his first win in nearly a month (3/9 vs. Maryland) after three consecutive no decisions (all FSU wins) in ACC play.
- Threw a complete game shutout vs. the Terrapins, allowing two hits, no walks, and striking out a career-high 10 batters on only 107 pitches...first complete game shutout for a Seminole pitcher since Rhett James in 2004 at Virginia.
- Did not factor into the decision in his second start, working 5.0 innings against Miami (3/2), allowing three runs on six hits; finished with four strikeouts.
- Returned from injury that erased 2013 season allowing one hit in 5.0 innings against Niagara (2/16).

SEASON-HIGHS

H 10	Notre Dame-1 (4/6)
R 6	NC State-2 (3/15)
ER 4	2x, last at Georgia Tech (4/12)
BB 3	at Clemson-2 (3/22)
SO 10	Maryland (3/9)
CAREER-HIGHS	
IP 9.0	Maryland (3/9/14)
H Star	nford (6/10/12 - NCAA Super Reg)
R 6	2x, last NC State-2 (3/15/14)
ER 5	at Georgia Tech (4/7/12)

BB 3	4x, last at Clemson-2 (3/22/14)
SO 10	Maryland (3/9/14)

COMPTON'S CAREER APPEARANCES

2012	(18 STARTS, 18 APPEAR	AN	CES	- 12	-2,	2.8	7 ER	A)
Date	Opp. (W-L-ND-SV)	S	IP	Η	R	ER	BB	K
2/19	Hofstra (W)	*	5.0	4	2	2	2	3
2/25	FIU (W)	*	6.0	2	0	0	2	4
3/4	Maine G1 (W)	*	5.1	5	2	2	3	3
3/10	at Duke (W)	*	7.0	3	0	0	3	5
3/18	Virginia (ND)	*	6.1	3	3	2	2	3
3/24	at Wake Forest (W)	*	5.0	6	2	2	2	2
3/31	Virginia Tech (W)	*	7.2	6	1	1	0	8
4/7	at Georgia Tech (ND)	*	2.0	7	5	5	0	2
4/14	at Boston College (ND)	*	2.1	2	2	2	2	1
4/21	Miami (W)	*	5.0	5	1	1	1	3
4/28	Rhode Island (W)	*	6.0	2	0	0	3	2
5/6	Maryland (W)	*	5.0	4	2	1	2	6
5/14	at Clemson (L)	*	1.1	6	6	3	1	1
5/19	NC State (W)	*	6.0	6	2	2	1	7
5/26	Virginia (L)	*	5.0	6	1	1	2	2
6/3	Samford (W)	*	6.0	5	2	1	0	5
6/10	Stanford (ND)	*	4.0	11	2	2	0	3
6/17	Stony Brook (W)	*	6.0	6	2	2	2	4

2014 (14 STARTS, 14 APPEARANCES - 7-2, 3.06 ERA) Date Opp. (W-L-ND-SV) GS IP H R ER BB K 2/16 Niagara (W) * 5.0 1 0 * 5.0 6 3 3/2 Miami (ND) 3 3/9 Maryland (W) * 9.0 2 0 0 0 10 3/15 NC State-2 (ND) * 4.1 9 6 4 1 2 * 5.0 6 3 3 3/22 at Clemson (ND) 3 4 3/28 at Boston Col.-2 (ND) * 5.2 8 4 3 1 2 Notre Dame-1 (W) * 6.0 10 1 1 1 2 4/12 at Georgia Tech (L) * 3.2 6 5 4 2 4 4/19 at Wake Forest (ND) * 5.0 4 2 2 2 2 * 6.1 7 0 0 1 1 4/26 Virginia (W) * 7.2 7 2 2 1 4 Minnesota-2 (W) 5/10 at North Carolina (W) * 8.0 8 2 2 0 5 5/16 Duke (W) 5.1 7 2 2 0 4 * 6.1 7 5 2 2 3 5/23 vs. Maryland (L)

19 GAGE SMITH • RHP

- Named to the Pitcher of the Year Award watch list.
- Third Team All-ACC.
- ACC ranks: 1st appearances (38), 6th ERA (2.08), 19th opp. batting avg. (.234).
- Picked up his fifth win of the season against No. 3 Virginia (5/24) in the ACC Tournament...went 1.1 innings of scoreless ball for the win.
- Pitched a career-high 6.1 innings of relief at Georgia Tech (4/13)...held the Yellow Jackets off the board as the Noles responded from a 4-0 first inning deficit to win 5-4.
- Finished with 3.1 innings pitched against Notre Dame (4/4) as the Noles fought back from a 7-5 deficit to win 8-7 in 12 innings...picked up his first career at-bat against the Irish in the double-header opener (4/6).
- In the finale against the Irish, picked up his first save of the season with a scoreless ninth inning in the 4-3 FSU win.
- Pitched 3.0 innings of one-hit ball against FGCU (4/1)...faced the minimum in his fourth win of the

season.

- Picked up his third win of the season at Clemson (3/22), throwing 1.1 innings and striking out two and allowing no runs.
- In three games against NC State (3/14-15), threw 4.2 innings of scoreless ball.
- Appeared in all three games against Miami throwing 3.1 innings allowing only two hits and one unearned run; earned his second win of the season in the series finale (3/2).
- Picked up his first win of the season, throwing 1.1 innings of no-hit ball vs. Georgia (2/22).
- Went 14.0 innings dating to last season without allowing an earned run; streak ended vs. UCF (3/11).

SEASON-HIGHS

IP 6.1	at Georgia Tech (4/13)
H4	3x, last at Wake Forest (4/19)
R3	2x, last Minnesota-1 (5/3)
ER 3	2x, last Minnesota-1 (5/3)
BB 1	5x, last Minnesota (5/3)
SO 4	at Georgia Tech (4/13)
CAREER-HIGHS	
IP 6.1	at Georgia Tech (4/13/14)
Н6	at Boston College (4/15/12)
R4.	2x, last Stanford (6/10/12)
ER 4	at Boston College (4/15/12)
BB 3	at Wake Forest (3/23/12)
SO 5	

SMITH'S CAREER APPEARANCES

2012 (0 STARTS, 39 APPEARANCES - 5-0, 2.89 ERA; 3 SV)								
<u>Date</u>	Opp. (W-L-ND-SV) GS	IP	H		ER		<u>K</u>	
2/17	Hofstra (ND)	1.0	0	0	0	0	0	
2/21	Jacksonville (ND)	1.0	2	1	0	0	3	
2/24	FIU (ND)	0.1	2	2	1	0	0	
3/4	Maine-2 (ND)	1.0	0	0	0	0	1	
3/6	at UCF (ND)	1.0	0	0	0	0	0	
3/7	at UCF (ND)	1.0	1	0	0	0	0	
3/9	at Duke (ND)	1.0	0	0	0	0	2	
3/10	at Duke (SV)	1.2	0	0	0	0	1	
3/13	at Florida (ND)	0.1	1	0	0	0	1	
3/18	Virginia (ND)	0.2	1	0	0	0	0	
3/19	Virginia (W)	0.1	0	0	0	0	0	
3/20	Stetson (SV)	2.1	4	1	1	1	0	
3/23	at Wake Forest (ND)	2.1	1	0	0	3	1	
3/30	Virginia Tech (ND)	1.0	2	1	0	0	1	
4/4	FGCU (ND)	0.0	2	1	1	0	0	
4/6	at Georgia Tech (ND)	0.1	0	0	0	0	1	
4/8	at Georgia Tech (ND)	1.1	2	2	1	0	2	
4/13	at Boston College (ND)	1.2	2	2	2	0	1	
4/14	at Boston College (ND)	0.1	0	0	0	0	0	
4/15	at Boston College (ND)	0.0	6	4	4	0	0	
4/18	North Georgia (ND)	1.0	0	0	0	0	0	
4/22	Miami (ND)	4.1	2	0	0	1	4	
4/27	Rhode Island (ND)	2.0	1	0	0	0	0	
4/29	Rhode Island (ND)	2.0	3	0	0	0	1	
5/2	at Jacksonville (ND)	1.0	0	0	0	1	2	
5/6	Maryland (ND)	2.0	1	0	0	1	1	
5/7	Maryland (ND)	0.1	0	0	0	0	1	
5/8	at Stetson (SV)	2.0	1	0	0	1	0	
5/9	at Stetson (ND)	0.1	0	0	0	0	0	
5/12	at Clemson (ND)	0.0	1	1	1	0	0	
5/14	at Clemson-2 (W)	2.1	0	0	0	1	2	
J/ 1-1	at Cicilison 2 (11)	4.1	U	U	U	1	4	

5/18	NC State (W)	2.1	5	1	1	0	1	
5/23	vs. Georgia Tech (ND)	2.0	0	0	0	0	1	
5/25	vs. Clemson (ND)	0.2	2	2	2	1	1	
6/1	UAB (W)	3.2	3	0	0	1	3	
6/3	Samford (ND)	2.0	0	0	0	1	1	
6/10	Stanford (W)	2.1	4	4	3	2	0	
6/15	vs. Arizona (ND)	2.2	1	0	0	2	0	
6/21	vs. Arizona (ND)	1.1	3	0	0	1	0	
2013 (0 STARTS, 35 APPEARANCES - 4-2, 2.41 ERA; 1 SV)								

	, ,						
2013 ((o starts, 35 appearance	s - 4-	2, 2.	41	ERA	; 1 8	SV)
Date	Opp. (W-L-ND-SV) GS	ΙP	Н	R	ER	BB	K
2/16	Rhode Island (ND)	1.0	2	2	2	1	0
2/17	Rhode Island (W)	1.0	0	0	0	0	0
2/24	USF-2 (ND)	1.2	2	1	1	1	2
3/2	Villanova (ND)	1.0	0	0	0	1	3
3/6	Presbyterian (W)	1.1	2	1	1	0	1
3/9	Boston College (SV)	1.2	1	0	0	0	0
3/12	at Florida (ND)	0.2	0	0	0	0	0
3/15	at Maryland (ND)	1.1	2	0	0	0	2
3/16	at Maryland (ND)	0.1	0	0	0	0	0
3/17	at Maryland (ND)	1.0	0	0	0	0	1
3/22	Georgia Tech-2 (ND)	1.2	2	0	0	0	0
3/24	Georgia Tech (ND)	0.2	1	0	0	1	0
3/26	vs. Florida (W)	0.1	0	0	0	0	0
3/29	at Virginia Tech (ND)	1.0	0	0	0	0	1
3/30	at Virginia Tech-1 (ND)	2.0	2	1	1	0	2
3/30	at Virginia Tech-2 (ND)	0.2	2	0	0	0	0
4/2	Florida Gulf Coast (W)	2.1	1	1	0	0	2
4/5	at Miami (ND)	2.1	0	0	0	1	3
4/9	Florida (ND)	1.1	1	1	0	0	1
4/16	South Alabama (ND)	0.1	0	0	0	0	0
4/21	at Virginia (ND)	1.0	0	0	0	0	0
4/26	Wake Forest (ND)	1.0	0	0	0	0	2
4/27	Wake Forest (ND)	2.2	2	2	2	0	5
5/3	UCF (ND)	0.0	1	0	0	0	0
5/4	UCF (ND)	2.0	2	0	0	0	2
5/5	UCF (ND)	0.1	2	1	1	0	0
5/8	at Stetson (ND)	1.0	1	0	0	0	0
5/11	at NC State (ND)	1.0	0	0	0	1	0
5/13	at NC State (ND)	2.1	2	1	0	1	3
5/23	vs. Virginia Tech (L)	2.0	3	1	1	1	1
5/25	vs. Virginia (ND)	0.2	2	1	1	0	0
6/1	Troy (ND)	1.0	0	0	0	0	0
6/2	Troy (ND)	2.0	1	0	0	0	1

2014 (0 STARTS, 38 APPEARANCES - 5-2, 2.08 ERA; 1 SV)

0.0 1 2 1 0 0

0.1 0 0 0 0 0

2014	USTAKIS, 30 APPEARANCE	3-5-	2, 2.	.00	LIC	1, 1) V)
Date	Opp. (W-L-ND-SV) GS	IP	Η	R	ER	BB	K
2/14	Niagara (ND)	1.2	0	0	0	0	1
2/15	Niagara (ND)	1.0	0	0	0	0	1
2/18	at Jacksonville (ND)	1.0	0	0	0	0	0
2/21	Georgia (ND)	2.1	1	0	0	0	2
2/22	Georgia (W)	1.1	0	0	0	1	1
2/28	Miami (ND)	0.1	0	0	0	0	0
3/1	Miami (ND)	1.1	1	0	0	0	0
3/2	Miami (W)	1.2	1	1	0	0	0
3/4	at USF (ND)	1.1	1	0	0	0	0
3/5	at USF (ND)	1.0	0	0	0	0	0
3/11	at UCF (ND)	1.1	4	2	2	0	2
3/14	NC State (ND)	1.2	0	0	0	0	1
3/15	NC State-1 (ND)	2.1	1	0	0	1	2
3/15	NC State-2 (ND)	0.2	2	0	0	0	1
3/18	at Florida (ND)	1.2	1	0	0	1	0

3/22	at Clemson-2 (W)	1.1	1	0	0	0	2
3/25	vs. Florida (ND)	0.1	0	0	0	0	0
3/28	at Boston Col2 (ND)	1.0	1	0	0	0	1
4/1	FGCU (W)	3.0	1	0	0	0	1
4/4	Notre Dame (ND)	3.1	3	0	0	1	1
4/6	Notre Dame-2 (SV)	1.0	1	0	0	0	0
4/8	Florida (ND)	0.1	3	3	3	0	0
4/11	at Georgia Tech (ND)	1.0	0	0	0	0	0
4/13	at Georgia Tech (ND)	6.1	4	0	0	0	4
4/19	at Wake Forest (ND)	2.2	4	1	1	0	0
4/20	at Wake Forest (ND)	1.0	3	2	2	0	1
4/22	Stetson (ND)	2.0	1	0	0	0	1
4/23	Stetson (ND)	1.1	1	0	0	0	0
4/25	Virginia (L)	2.0	2	1	1	0	0
4/27	Virginia (ND)	1.2	1	0	0	0	1
5/3	Minnesota-1 (ND)	0.2	3	3	3	1	0
5/6	at Stetson (ND)	1.0	1	0	0	0	1
5/10	at North Carolina (ND)	1.0	0	0	0	0	2
5/11	at North Carolina (L)	3.0	3	1	1	0	2

20 GAGE WEST • C

5/15 Duke (ND)

5/16 Duke (ND)

5/21 vs. UNC (ND)

5/24 vs. Virginia (W)

• Scored the game winning run against Notre Dame (4/4) after leading off the 12th inning with his first career triple...scored on an RBI single by Casey Smit.

1.0 1 0 0 0 0

1.2 2 1 1 0 0

2.0 2 1 0 0 1

 $1.1 \quad 2 \quad 0 \quad 0 \quad 0 \quad 2$

- \bullet Has started three games as the DH, last vs. FGCU (4/1).
- Entered as a pinch hitter at Clemson (3/22)...finished with three runs, two walks, and his first career double
- Hit his second home run of the season at UCF (3/12) both as pinch hitter.
- Picked up a pinch-hit, two run single in the 7th inning vs. Maryland (3/7).
- Hit the Noles first home run of the season in his second college at-bat in the Sunday contest against Niagara (2/16) a solo shot over the fence in right to open the bottom of the seventh.

SEASON-HIGHS

AB	. 3	3x, last FGCU (4/1)
R	. 3	at Clemson-1 (3/22)
Н	. 1	5x, last Notre Dame (4/4)
BB	2	at Clemson-1 (3/22)
RBI	2	Maryland (3/7)

21 BEN DeLUZIO • OF/INF

- ACC ranks: T-2nd triples (5), T-8th stolen bases (16).
- Had a hit and at least one run scored in four straight games against Stetson and UNC (5/6-11).
- Went 2-for-4 against Minnesota-1 (5/3), with a two-run double and his fourth triple of the year... picked up two stolen bases against the Golden Gophers on Sunday.
- Had three of four Seminole hits against No. 1 Virginia (4/27)...scored two of the three FSU runs.
- Went 1-for-3 against Stetson (4/23), including his third triple of the season...also had two runs and two RBI versus the Hatters.
- Returned from a seven game absence against Notre

Dame (4/4)...finished the weekend 4-for-10, highlighted by a 3-for-3 showing in the series finale.

- Now 16-for-18 on the year stealing bases.
- \bullet Career-high three hits in final game against NC State (3/15).
- Hit a 3-run triple in the seventh inning against Maryland (3/7).
- Went 3-for-5 over two games against Georgia (2/21-22); also drew four walks and had two stolen bases.
- Notched a double and triple with two RBI and a run scored in helping the Noles score nine consecutive runs in a 12-6 victory at Jacksonville (2/18).

SEASON-HIGHS

AB	6	NC State-2 (3/15)
R	2	9x, last at UNC (5/10)
Н	3	3x, last Virginia (4/27)
ВВ	2	3x, last Notre Dame (4/4)
RBI	3	Maryland (3/7)

24 DYLAN SILVA • LHP

- Picked up his first career save against Duke (5/16), entering for the final out of the 9-8 FSU victory.
- First career start at UNC (5/11)...went 1.2 innings and allowed two earned runs.
- Allowed one hit over three relief innings against Minnesota (5/4), picking up his fourth win of the year.
- \bullet Third win of the season came against Stetson (4/23)...entered in the sixth inning and stuck out three batters.
- Got the win at Georgia Tech (4/13), pitching 1.1 innings of no-hit ball in the 5-4 FSU win.
- Held the lead against Notre Dame-2 (4/6), allowing a run in two innings of work.
- Had his best career outing against FGCU (4/1), throwing a career-high tying 3.2 innings and striking out a career-high four batters...held FGCU off the board as the Noles rallied from a 3-0 deficit to win 8-3
- Allowed a run in 1.1 innings of work in the second game against NC State (3/15).
- Picked up his first career win at UCF (3/11), allowing no runs in 1.1 innings of relief in the 11-10 FSU
- Pitched an inning in relief against Niagara (2/16) and Georgia (2/22), allowing no runs in either appearance.
- Has allowed zero earned runs in 19 of 24 career appearances.

SEASON-HIGHS

IP 3.2	FGCU (4/1)
H2	4x, last at UNC (5/11)
R 3	at UNC (5/11)
ER 2	at UNC (5/11)
BB 2	2x, last at UNC (5/11)
SO 4	FGCU (4/1)
CAREER-HIGHS	
IP 3.2	2x, last FGCU (4/1/14)
H2	5x, last at UNC (5/11/14)
R 5	Jacksonville (2/20/13)
ER 2	at UNC (5/11/14)
BB 3	2x, last Georgia Tech-1 (3/22/13)
SO 4	FGCU (4/1/14)

6/8

Indiana (L)

Indiana (ND)

SILVA'S CAREER APPEARANCES

2013 (0 STARTS, 7 APPEARANCES - 0-0, 0.82 EKA)								
Date	Opp. (W-L-ND-SV) GS	ΙP	Η	R	ER	BB	K	
2/20	Jacksonville (ND)	0.1	0	5	0	3	0	
3/20	Stetson (ND)	1.0	0	0	0	0	1	
3/22	Georgia Tech-1 (ND)	3.0	0	0	0	3	2	
4/12	Duke (ND)	1.0	0	0	0	1	0	
4/20	at Virginia-1 (ND)	1.2	2	1	1	2	2	
5/16	Clemson (ND)	3.2	2	0	0	1	2	
5/20	at North Carolina (ND)	0.1	0	0	0	0	0	

2014 (1 START, 17 APPEARANCES - 4-0, 1.90 ERA; 1 SV)							
Date	Opp. (W-L-ND-SV) GS	ΙP	Н	R	ER	ВВ	K
2/16	Niagara (ND)	1.0	1	0	0	1	0
2/22	Georgia (ND)	1.0	0	0	0	1	1
3/8	Maryland (ND)	0.0	1	1	1	1	0
3/11	at UCF (W)	1.1	1	0	0	1	3
3/15	NC State-1 (ND)	1.1	2	1	1	0	2
4/1	FGCU (ND)	3.2	1	0	0	1	4
4/6	Notre Dame-2 (ND)	2.0	2	1	1	1	3
4/13	at Georgia Tech (W)	1.1	0	0	0	0	1
4/19	at Wake Forest (ND)	0.2	1	0	0	2	0
4/23	Stetson (W)	1.2	1	0	0	0	3
4/27	Virginia (ND)	0.2	1	0	0	0	1
5/3	Minnesota-2 (ND)	0.2	2	0	0	0	1
5/4	Minnesota (W)	3.0	1	0	0	2	3
5/11	at UNC (ND) *	1.2	2	3	2	2	2
5/13	UCF (ND)	1.2	0	0	0	1	1
5/16	Duke (SV)	0.1	0	0	0	0	0
5/23	vs. Maryland (ND)	1.2	0	0	0	1	3

25 BRETT KNIEF • OF

- Entered as pinch hitter at Stetson (5/6), went 2-for-2 with an RBI and run scored against the Hatters.
- Pinch hit against Minnesota-1 (5/3) and had a single and sac bunt in the 5-4 FSU win...hitting .270 with a .353 on base percentage for the season.
- Went 2-for-5 with a walk at Wake Forest (4/19) in the Noles 13-inning, 4-3 victory.
- Had a hit and an RBI in the final two games at Boston College (3/28-29).
- Went 1-for-3 with a walk vs. Florida (3/25) and his fourth stolen base of the year.
- Opened the doubleheader at Clemson (3/22) with a 2-for-5 performance, including two RBI and a run scored
- \bullet Went 4-for-7 against NC State (3/14-15) with an RBI in each of the three games.
- Hit doubles in four consecutive games (three vs. Maryland, one at UCF) five total during the stretch.
- Career-day vs. UCF (3/11) included batting 3-for-4 with two doubles, an RBI, and four runs scored in an 11-10 FSU victory.
- Hit his first home run of the season in game one at USF (3/4) solo shot to left to spark a four-run 2nd inning.
- Registered three hits in three at-bats in an exhibition game against the New York Yankees in Tampa (2/25).

SEASON-HIGHS

AB	6	Notre Dame (4/4)
R	4	at UCF (3/11)
н	3	at IICE (3/11)

BB 2	2x, last NC State (3/14)			
RBI 2	3x, last at Boston College-2 (3/28)			
CAREER-HIGHS				
AB 6	Notre Dame (4/4/14)			
R4	at UCF (3/11/14)			
Н 3	3x, last at UCF (3/11/14)			
BB 2	4x, last NC State (3/14/14)			
RBI 4	Troy (6/2/13 - NCAA Regional)			

27 MATT MULROY • OF/INF

- Recorded his first career RBI with a sacrifice fly against Notre Dame-1 (4/6).
- Made his Florida State debut vs. Niagara (2/16) as a pinch runner and scored a run.

SEASON-HIGHS

AB 1	2x, last at UCF (3/12)
R 1	2x, last NC State-1 (3/15)
H 0	
BB 0	
RBI 1	Notre Dame-1 (4/6)

28 LEE HOWARD • C

• Recorded his first career hit with a two-run single against Niagara (2/14).

AB..... 2......at Boston College (3/29)

SEASON-HIGHS

R 0	
H1	Niagara (2/14)
BB 0	
RBI 2	Niagara (2/14)
CAREER-HIGHS	
AB24x, last at Boston Col	llege (3/29/14)

AD 24X, 1881 a	ii bostoff Coffege (3/29/14)
R 0	
H 1	Niagara (2/14/14)
BB 1	2x, last Stetson (3/20/13)

31 ALEC BYRD • LHP

- Allowed a run in a career-high 4.0 relief innings against Duke (5/17).
- First career start vs. UCF (5/13)...went 2.1 innings, allowing four earned runs and striking out two.
- Picked up first career win against Minnesota-1 (5/3), his first appearance since April 12 at Georgia Tech...threw four pitches and struck out his only batter faced in the ninth as FSU rallied for a 5-4 victory in the bottom of the inning.
- Pitched a scoreless inning at Georgia Tech (4/12).
- Recorded three strikeouts in two innings of work against Notre Dame-1 (4/6), allowing an unearned run on three hits.
- Pitched a career-high 2.2 innings of scoreless ball in relief at USF (3/4) and struck out four.
- Pitched a scoreless inning of relief against Niagara (2/16) in his Florida State debut.

SEASON-HIGHS

IP 4.0	Duke (5/17)
H4	UCF (5/13)
R4	UCF (5/13)
ER 4	UCF (5/13)
BB 2	2x, last Duke (5/17)

ı	SO 4ai	⊦ T	TCE	12	11	١
	SO 4ai	į١	J 5F	(3)	/4)

BYRD'S CAREER APPEARANCES

2014 (1 START, 9 APPEARANCES - 1-1, 3.68 ERA)							
Date	Opp. (W-L-ND-SV) GS	ΙP	Н	R	ER	BB	K
2/16	Niagara (ND)	1.0	1	0	0	1	0
2/22	Georgia (ND)	0.0	0	0	0	1	0
3/4	at USF (ND)	2.2	2	0	0	0	4
3/11	at UCF (ND)	1.1	2	1	1	1	0
4/6	Notre Dame-1 (ND)	2.0	3	1	0	0	3
4/12	at Georgia Tech (ND)	1.0	0	0	0	1	0
5/3	Minnesota-1 (W)	0.1	0	0	0	0	1
5/13	UCF (L)	2.1	4	4	4	2	2
5/17	Duke (ND)	4.0	2	1	1	2	3

32 LADSON MONTGOMERY • C

- Reached in all four plate appearances (career-high two hits, two HBP) against Minnesota (5/4) starting at catcher...hitting 8-for-25 on the season, on base pct. of .452.
- Played in all three games at Georgia Tech (4/11-13)...threw out the would-be tying run in the bottom of the ninth in Sunday's 5-4 FSU win.
- Recorded walks in both plate appearances against Notre Dame (4/4, 4/6).
- Went 1-for-1 as a pinch hitter against FGCU (4/1).
- Had an RBI double in the ninth inning at Boston College-2 (3/28)...made his first start of the season as the DH the next day versus the Eagles.
- Notched a pinch-hit single at UCF (3/12).
- Pinch hit against Maryland (3/7) walked and scored a run.
- Recorded a hit in his first at-bat of the season against Niagara (2/16) a pinch hit single to left.

AB..... 3.....at Boston College (3/29)

SEASON-HIGHS

R	1	3x, last Minnesota (5/4)			
Н	2	Minnesota (5/4)			
BB	1	4x, last at UNC (5/10)			
RBI	1	3x, last Stetson (4/23)			
CAREER-HIGHS					
AB	3	3x, last at Boston College (3/29/14)			
R	1	4x, last Minnesota (5/4/14)			
Н	2	Minnesota (5/4/14)			
BB	1	7x, last Notre Dame-1 (4/6/14)			
RBI	2	USF (2/23/13)			

33 BRYANT HOLTMANN • LHP

- Tabbed with first loss of career (now 10-1) against No. 1 Virginia (4/27), going 3.1 IP, allowing three earned runs and striking out one.
- Struck out a career-high seven batters at Wake Forest (4/20).
- Tied his career-high for the second consecutive game with 6.0 innings pitched against Notre Dame-2 (4/6)...allowed two earned runs and struck out two in recording his fifth victory of the year.
- Struck out four batters over a career-high six innings at Boston College (3/29).
- Struck out two batters in 1.2 innings vs. Florida (3/25).
- Pitched a scoreless 1.1 innings in second game against NC State (3/15).

- Pitched 4.0 innings as the starter during a controlled start at UCF (3/12); allowed one earned run and struck out three in second career start.
- Recorded his second win of the year at USF (3/5), pitching four innings and allowing no runs.
- Struck out the side in an inning of work against Miami in the series finale (3/2).
- Gave up one hit and struck out two in two relief innings at Jacksonville (2/18) to earn his first win of the season.

SEASON-HIGHS

IP 6.0	2x, last Notre Dame-2 (4/6)
H4	4x, last Virginia (4/27)
R4	at Georgia Tech (4/13)
ER 4	at Georgia Tech (4/13)
BB 2	3x, last Virginia (4/27)
SO 7	at Wake Forest (4/20)

CAREER-HIGHS

IP 6.0	
H 5	at Stetson (5/8/13)
R4	4x, last at Georgia Tech (4/13)
ER 4	4x, last at Georgia Tech (4/13)
BB 4	
SO 7	at Wake Forest (4/20/14)

HOLTMANN'S CAREER APPEARANCES

2012	(n	STARTS.	2.4	APPEARANCES	_	2-0, 3.20 ERA)
2012	v	SIAKIS,	44	AFFEARANCES		2-0, 3.20 LICA)

2012	(0 01/11(10), 24 /1111 E/11(11)	CLO		", "	.20 .	O LIGIT					
Date	Opp. (W-L-ND-SV) GS	ΙP	Н	R	ER	BB	K				
2/19	Hofstra (ND)	0.2	3	4	4	2	0				
2/24	FIU (ND)	2.0	2	1	1	0	3				
3/4	Maine (ND)	1.2	3	0	0	0	0				
3/11	at Duke (ND)	2.0	3	1	1	0	0				
3/18	Virginia (W)	1.0	1	0	0	0	0				
3/21	Stetson (ND)	1.0	0	0	0	0	0				
3/24	at Wake Forest (ND)	1.1	0	0	0	0	1				
3/27	vs. Florida (ND)	0.2	0	0	0	1	0				
3/31	Virginia Tech (ND)	0.1	0	0	0	0	0				
4/4	FGCU (ND)	0.2	0	0	0	0	1				
4/7	at Georgia Tech (ND)	0.1	0	1	1	2	0				
4/15	at Boston College (ND)	0.2	0	0	0	0	1				
4/18	North Georgia (ND)	1.0	1	0	0	0	0				
4/20	Miami (ND)	2.0	3	1	0	0	3				
4/27	Rhode Island (ND)	1.0	0	0	0	0	1				
5/2	at Jacksonville (W)	2.0	0	0	0	0	2				
5/6	Maryland (ND)	2.0	0	0	0	1	2				
5/8	at Stetson (ND)	1.0	1	0	0	0	1				
5/9	at Stetson (ND)	0.1	1	0	0	0	0				
5/12	at Clemson (ND)	1.1	2	2	2	1	0				
5/17	NC State (ND)	0.1	1	0	0	1	1				
5/25	vs. Clemson (ND)	0.0	0	0	0	1	0				
6/17	vs. Stony Brook (ND)	1.0	1	0	0	0	1				
6/21	vs. Arizona (ND)	1.0	2	0	0	0	0				

2013 (1 START, 22 APPEARANCES - 3-0, 4.00 ERA)

Date	Opp. (W-L-ND-SV) GS	ΙP	Н	R	ER	ВВ	K
2/15	Rhode Island (ND)	2.0	0	0	0	1	0
2/17	Rhode Island (ND)	1.2	3	1	1	0	1
2/24	USF-2 (ND)	0.0	1	1	1	1	0
3/2	Villanova (ND)	2.0	1	0	0	0	2
3/6	Presbyterian (ND)	2.0	1	0	0	0	1
3/9	Boston College (ND)	2.0	0	0	0	3	3
3/12	at Florida (ND)	0.2	2	0	0	0	1

3/17	at Maryland (W)	2.1	1	0	0	1	1
3/22	Georgia Tech-1 (ND)	2.2	3	2	2	1	2
3/24	Georgia Tech (ND)	3.1	2	1	1	1	5
3/26	vs. Florida (ND)	1.2	0	0	0	1	0
3/30	at Virginia Tech-1 (W)	2.1	3	0	0	1	0
4/2	Florida Gulf Coast (ND)	0.2	0	0	0	0	0
4/7	at Miami (ND)	1.0	0	0	0	0	0
4/13	Duke-1 (ND)	2.0	4	4	4	1	1
4/23	at Jacksonville (ND)	1.0	0	0	0	0	1
4/28	Wake Forest (ND)	0.2	0	1	1	4	1
5/8	at Stetson (W) *	2.0	5	1	1	0	1
5/16	Clemson (ND)	2.2	4	4	4	1	1
5/20	at North Carolina (ND)	2.0	0	0	0	1	2
5/25	vs. Virginia (ND)	0.0	0	1	1	1	0
6/8	Indiana (ND)	1.1	1	0	0	1	0

2014 (6 STARTS, 14 APPEARANCES - 5-1, 3.68 ERA) Date Opp. (W-L-ND-SV) GS IP H R ER BB K

2/16	Niagara (ND)	1.0	1	0	0	0	2
2/18	at Jacksonville (W)	2.0	1	0	0	0	2
2/22	Georgia (ND)	0.1	3	1	1	0	0
3/2	Miami (ND)	1.0	0	0	0	0	3
3/5	at USF (W)	4.0	2	0	0	1	0
3/12	at UCF (W) *	4.0	2	1	1	1	3
3/15	NC State-2 (ND)	1.1	0	0	0	1	0
3/18	at Florida (ND)	1.0	2	1	1	0	2
3/25	vs. Florida (ND)	1.2	1	0	0	1	2
3/29	at Boston College (W) *	6.0	3	1	1	1	4
4/6	Notre Dame-2 (W) *	6.0	4	2	2	2	2
4/13	at Georgia Tech (ND) *	0.1	4	4	4	1	1
4/20	at Wake Forest (ND) *	4.2	4	2	2	2	7
4/27	Virginia (L) *	3.1	4	3	3	2	1

36 KENNY BURKHEAD • RHP

- Started at Stetson (5/6), allowing two runs in 3.0 innings.
- Pitched a season-high two innings against NC State (3/15), earning his first career win while striking out three.
- Made his first career start at USF (3/5), allowing a run in one inning of the mid-week start.
- Made his season debut at Jacksonville (2/18), allowing one run on two hits in an inning of relief.

SEASON-HIGHS

IP 3.0	at Stetson (5/6)
H5	at Stetson (5/6)
R 3	at Georgia Tech (4/12)
ER 3	at Georgia Tech (4/12)
BB 1	5x, last at Stetson (5/6)
SO 3	NC State-2 (3/15)
CAREER-HIGHS	
IP 3.0	at Stetson (5/6/14)
Н5	at Stetson (5/6/14)
R4	Georgia Tech-1 (3/22/13)
ER 4	Georgia Tech-1 (3/22/13)
BB 4	Georgia Tech-1 (3/22/13)
SO 3	NC State-2 (3/15/14)

BURKHEAD'S CAREER APPEARANCES

2013	2013 (0 STARTS, 7 APPEARANCES - 0-0, 7.04 ERA)									
Date	Opp. (W-L-ND-SV) GS	ΙP	Η	R	ER	BB	K			
2/24	USF-1 (ND)	1.0	0	0	0	1	0			
3/5	Presbyterian (ND)	1.0	3	2	2	0	0			

3/20	Stetson (ND)	1.0	1	0	0	1	0
3/22	Georgia Tech-1 (ND)	2.0	4	4	4	4	0
3/30	at Virginia Tech-2 (ND)	1.0	1	0	0	0	0
4/20	at Virginia-1 (ND)	0.2	0	0	0	0	1
5/7	at Stetson (ND)	1.0	0	0	0	0	2

2014 (2 STARTS, 10 APPEARANCES - 1-0, 8.44 ERA)

Date	Opp. (W-L-ND-SV) G	S	ΙP	Η	R	ER	BB	K
2/18	at Jacksonville (ND)		1.0	2	1	1	1	0
2/22	Georgia (ND)		0.1	0	0	0	0	0
3/5	at USF (ND)	*	1.0	2	1	1	1	1
3/12	at UCF (ND)		1.0	0	0	0	0	2
3/14	NC State (ND)		1.0	0	0	0	0	1
3/15	NC State-2 (W)		2.0	2	1	1	1	3
3/25	vs. Florida (ND)		1.0	2	1	1	0	0
4/8	Florida (ND)		0.0	1	2	1	1	0
4/12	at Georgia Tech (ND)		0.1	3	3	3	0	0
5/6	at Stetson (ND)	*	3.0	5	2	2	1	1

37 BRANDON LEIBRANDT • LHP

- ACC ranks: T-10th runners picked off (3).
- Pitched a career-high nine innings at Clemson (3/22)...allowed four hits, two walks, and a run in the 11-1 FSU victory.
- Moved to 4-1 with a 1.83 ERA...in three ACC starts, ERA drops to 1.66.
- Allowed an earned run in 5.1 innings in the win over NC State (3/15).
- Threw 7.1 innings and eight strikeouts vs. Maryland (3/8), but tabbed with a loss after allowing four runs (three earned) to the Terrapins.
- Picked up his second win of the season after working 6.2 innings against Miami (3/1); allowed just one earned run while striking out three in a 10-2 victory.
- Allowed three runs in five innings against Georgia (2/22) and did not factor into the decision.
- Pitched six innings of four-hit ball against Niagara (2/15), allowing no runs and striking out five.
- Picked-off two baserunners against Niagara and one against Maryland, pushing his career total to 20.

SEASON-HIGHS

	, ,
Н6	3x, last NC State-1 (3/15)
R 4	
ER 3	2x, last Maryland (3/8)
BB 3	NC State-1 (3/15)
SO 8	2x, last NC State-1 (3/15)
CAREER-H	IGHS
IP 9.0	at Clemson-1 (3/22/14)
Н10	
R 6	2x, last vs. Arizona (6/21/12 - CWS)
ER 5	at Miami (4/6/13)
BB 5	at Virginia Tech (3/29/13)
SO 10	2x, last Duke-1 (4/13/13)

LEIBRANDT'S CAREER APPEARANCES

2012	(19 STARTS, 19 APPE	ARAI	NCES	- 8	-3,	2.82	ER.	A
Date	Opp. (W-L-ND-SV)	GS	ΙP	Н	R	ER	BB	K
2/17	Hofstra (W)	*	5.0	3	1	1	4	2
2/24	FIU (L)	*	2.2	5	4	4	4	4
3/2	Maine (W)	*	5.0	4	0	0	1	6
3/9	at Duke (ND)	*	5.2	3	2	2	1	6
3/17	Virginia (ND)	*	4.0	8	3	3	1	4

3/23	at Wake Forest (ND)	*	4.2	4	2	1	2	3
3/30	Virginia Tech (W)	*	7.0	5	0	0	1	4
4/6	at Georgia Tech (ND)	*	7.1	3	0	0	1	4
4/13	at Boston College (ND)*	5.2	7	3	3	2	3
4/20	Miami (W)	*	5.0	2	1	1	2	3
4/27	Rhode Island (W)	*	5.0	10	6	4	0	8
5/5	Maryland (W)	*	6.0	4	0	0	1	4
5/12	at Clemson (L)	*	5.2	6	4	4	1	6
5/18	NC State (ND)	*	5.0	2	1	1	2	4
5/25	vs. Clemson (ND)	*	6.2	5	4	2	2	3
6/2	Samford (W)	*	8.0	3	0	0	0	10
6/8	Stanford (W)	*	6.0	6	1	1	2	4
6/15	vs. Arizona (ND)	*	4.1	6	3	2	0	5
6/21	vs. Arizona (L)	*	0.1	3	6	2	2	0

	(- C om + pmo - C + === :	- A -					. 171	
2013	(16 STARTS, 16 APPEA	KAN	ICES	- 10	-4,	3.4	4 E F	(A)
Date	Opp. (W-L-ND-SV)	GS	IP	Н	R	ER	BB	<u>K</u>
2/15	Rhode Island (W)	*	5.0	5	4	4	1	6
2/23	USF (W)	*	6.0	5	3	3	2	5
3/1	Villanova (W)	*	5.1	7	5	2	1	8
3/8	Boston College (W)	*	8.0	1	0	0	4	3
3/15	at Maryland (ND)	*	5.1	5	3	3	2	2
3/22	Georgia Tech-1 (L)	*	1.1	6	4	4	0	0
3/29	at Virginia Tech (L)	*	4.0	5	3	3	5	2
4/6	at Miami (L)	*	4.0	7	5	5	3	3
4/13	Duke-1 (W)	*	7.0	8	1	1	0	10
4/20	at Virginia-2 (L)	*	8.0	4	2	0	3	7
4/27	Wake Forest (W)	*	5.0	5	2	2	3	7
5/4	UCF (W)	*	7.0	5	1	0	1	9
5/12	at NC State (W)	*	8.0	3	1	1	0	7
5/18	Clemson (W)	*	5.0	9	1	1	2	3
5/25	vs. Virginia (ND)	*	5.0	6	1	1	1	4
6/2	Troy (W)	*	5.0	8	4	4	2	1

2014 (6 STARTS, 6 APPEARANCES - 4-1, 1.83 ERA)									
Date	Opp. (W-L-ND-SV)	GS	ΙP	Н	R	ER	BB	K	
2/15	Niagara (W)	*	6.0	4	0	0	1	5	
2/22	Georgia (ND)	*	5.0	5	3	3	2	5	
3/1	Miami (W)	*	6.2	6	2	1	1	3	
3/8	Maryland (L)	*	7.1	6	4	3	0	8	
3/15	NC State-1 (W)	*	5.1	6	1	1	3	8	
3/22	at Clemson-1 (W)	*	9.0	4	1	0	2	1	

40 PETER MILLER • RHP

- Picked up his third win of the year against Stetson (5/6)...threw three innings of relief, allowing two hits and striking out four.
- · Picked up the first save of his career against Minnesota-2 (5/3), striking out both batters he faced.
- Entered from off the bench against No. 1 Virginia... went 3.0 innings, allowing only one run and striking out four.
- Got his second win of the year versus Jacksonville (4/15)...struck out three over two perfect innings against the Dolphins.
- Made two midweek starts against Florida (3/18, 3/25) this season (0-2) - combined to allow four earned runs on six hits in 10.1 innings, walk six and strikeout 11.
- Started at UCF (3/11); allowed three runs and struck out four.
- Pitched five innings at USF (3/4), recording the win while striking out a career-high and Seminole seasonhigh 11 batters.

- Started at Jacksonville (2/18), allowing five runs on six hits over 2.0 innings.
- · Had his first at-bat of the season (and first since 2011) against Notre Dame-1 (4/6).

SEASON-HIGHS

IP 5.1	at Florida (3/18)
Н6	at Jacksonville (2/18)
R 5	at Jacksonville (2/18)
ER 5	at Jacksonville (2/18)
BB 5	vs. Florida (3/25)
SO 11	at USF (3/4)
CAREER-HIGHS	
IP 7.0	at Jacksonville (4/23/13)
H 8	at Stetson (5/7/13)
R 5	3x, last at Jacksonville (2/18/14)
ER 5	at Jacksonville (2/18/14)
BB 5	2x, last vs. Florida (3/25/14)
SO 11	at USF (3/4/14)

MILLER'S CAREER APPEARANCES

2011 (0 STARTS, 4 APPEARANCES - 0-0, 2.70 ERA) Date Opp. (W-L-ND-SV) GS IP H R ER BB K 2/20 VMI (ND) 1.0 0 0 0 0 0 1.0 1 0 0 1 0 3/9 Maine (ND) 3/20 at Virginia (ND) 0.2 0 0 0 1 0

0.2 0 3 1 3 1

3/25 Wake Forest (ND)

2012 (10 STARTS, 14 APPEARANCES - 5-2, 3.89 ERA) Date Opp. (W-L-ND-SV) GS IP H R ER BB K * 1.2 3 4 1 2 4 2/18 Hofstra (ND) 2/26 FIU (W) * 5.0 1 0 0 5 4 * 5.0 2 0 0 4 5 3/4 Maine-2 (W) 3/11 at Duke (W) * 5.0 6 1 1 2 5 3/19 Virginia (ND) * 2.1 5 5 3 2 2 3/25 at Wake Forest (L) * 2.2 5 3 3 1 3 * 5.0 5 2 2 3 5 4/1 Virginia Tech (W) at Georgia Tech (W) * 6.0 4 2 2 1 4 4/8 4/15 at Boston Col. (ND) * 0.2 1 3 3 3 1 5/5 Maryland (ND) 1.0 1 1 0 0 0 5/9 at Stetson (L) 2.0 4 2 2 2 0 5/14 at Clemson (ND) 4.1 1 0 0 3 2 5/26 vs. Virginia (ND) 0.0 2 1 1 1 0 6/21 vs. Arizona (ND) 1.0 1 0 0 1 1

2013 (13 STARTS, 14 APPEARANCES - 6-2, 3.55 ERA)									
Date Opp. (W-L-ND-SV) GS IP H R ER BB K									
2/17	Rhode Island (ND)	*	2.1	3	4	2	4	2	
2/24	USF-2 (W)	*	6.0	2	0	0	1	5	
3/3	Villanova (W)	*	5.1	3	0	0	4	8	
3/10	Boston College (W)	*	5.2	6	0	0	2	7	
3/17	at Maryland (ND)	*	4.2	6	3	3	1	4	
3/24	Georgia Tech (ND)	*	1.1	7	5	4	0	2	
3/30	at Virginia Tech-2 (L)	*	3.1	6	4	3	1	1	
4/9	Florida (ND)	*	5.0	5	2	2	2	1	
4/16	South Alabama (W)	*	6.2	2	0	0	1	4	
4/23	at Jacksonville (W)	*	7.0	3	0	0	1	6	
5/7	at Stetson (W)	*	6.0	8	4	4	1	3	
5/16	Clemson (L)	*	1.1	3	2	2	2	1	
5/20	at North Carolina (ND)	*	3.0	6	3	3	1	2	
6/8	Indiana (ND)		0.2	0	1	0	0	1	

2014 (7 STARTS, 17 APPEARANCES - 3-4, 5.14 ERA; 1 SV) Date Opp. (W-L-ND-SV) GS IP H R ER BB K

2/18	at Jacksonville (ND)	*	2.0	6	5	5	3	0
3/4	at USF (W)	*	5.0	4	1	1	2	11
3/11	at UCF (ND)	*	2.1	3	3	3	3	4
3/18	at Florida (L)	*	5.1	3	2	2	1	5
3/25	vs. Florida (L)	*	5.0	3	3	2	5	6
4/1	FGCU (ND)	*	1.1	2	3	2	2	2
4/8	Florida (ND)		1.2	2	1	1	1	2
4/15	Jacksonville (W)		2.0	0	0	0	0	3
4/20	at Wake Forest (L)		2.0	2	1	1	2	4
4/23	Stetson (ND)		2.2	2	1	1	1	1
4/27	Virginia (ND)		3.0	1	1	1	1	4
5/3	Minnesota-2 (SV)		0.2	0	0	0	0	2
5/4	Minnesota (ND)		3.0	2	0	0	0	4
5/6	at Stetson (W)		3.0	2	0	0	2	4
5/11	at UNC (ND)		1.0	0	0	0	3	1
5/13	UCF (ND)		1.0	4	3	3	2	0
5/17	Duke (L)	*	1.0	2	2	2	3	0

42 JIM VOYLES • RHP

- Picked up his first career win by pitching a scoreless inning at Boston College-2 (3/28).
- Pitched at UCF (3/12), allowing two hits but no runs in a scoreless eighth inning.
- Made his collegiate debut against Maryland (3/8); worked around two hit batters to pitch 1.2 scoreless innings and strike out one.

SEASON-HIGHS

IP 2.0	Duke (5/17)
H 3	Duke (5/17)
R 3	Duke (5/17)
ER 3	Duke (5/17)
BB 1	2x, last Duke (5/17)
SO 1	3x, last Notre Dame-1 (4/6)

VOYLES' CAREER APPEARANCES

2014 (0 starts, 5 appearances - 1-0, 4.05 ERA) Date Opp. (W-L-ND-SV) GS IP H R ER BB K 3/8 Maryland (ND) 1.2 0 0 0 0 1 3/12 at UCF (ND) 1.0 2 0 0 0 0 3/28 at Boston Col.-2 (W) 1.0 1 0 0 1 1 Notre Dame-1 (ND) 1.0 1 0 0 0 1 4/6 5/17 Duke (ND) 2.0 3 3 3 1 0

43 CASEY SMIT • INF

- ACC ranks: 7th OBP (.436), T-15th walks (33).
- · Has reached base in 11 consecutive games.
- Named the ACC Player of the Week (4/7) for the first time in career after starting four games at shortstop for Justin Gonzalez.
- Finished the week 8-for-17 against FGCU (4/1) and Notre Dame (4/4-6)...also had nine RBI, four runs scored, four walks, and his first collegiate home run against the Irish (4/4).
- · Had the walk-off single against the Irish to secure an 8-7, 12-inning victory Friday night.
- · Had two of the four Seminole hits against the Ga-
- · Started all three games at Boston College in the outfield...went 4-for-12 with four RBI, two walks and two runs scored.
- Went 1-for-3 with a single, walk, and stolen base vs. Florida (3/25).
- Finished 3-for-7 over three games at Clemson

(3/21-22).

- Started the Wednesday game as DH at UCF (3/12); tied career-highs with three runs scored and two walks, and set a career-high with three hits.
- · Entered as a pinch hitter in two games against Maryland (3/7-8); had hits in both plate appearances, scoring the lone run in Saturday's 5-1 loss.
- Drove in all three runs in FSU's exhibition game against the Yankees (2/25), clearing the bases with a two-out double to left center.
- Made his season debut against Niagara (2/14) as a pinch hitter; recorded two hits and two HBP in the series against Niagara (2/14-16).

SEASON-HIGHS

AB	5	4x, last vs. Maryland (5/23 - ACC)
R	3	at UCF (3/12)
Н	3	2x, last Notre Dame-1 (4/6)
ВВ	2	7x, last at North Carolina (5/11)
RBI	4	Notre Dame (4/4)

CAREER-HIGHS

AB	5	4x, last Florida (4/8)
		2x, last at UCF (3/12/14)
Н	3	2x, last Notre Dame-1 (4/6/14)
ВВ	2	9x, last at North Carolina (5/11/14)

44 JAMEIS WINSTON • OF/RHP

HITTING

- · Hit his second double of the season against Stetson (4/23)...also had a walk and two runs against the Hat-
- RBI walk as a pinch hitter in the top of the eighth at Georgia Tech (4/13)...extended the inning for Josh Delph's two-run, game winning single in the 5-4 FSU win.
- Finished with an RBI and run scored against FGCU (4/1)...first start in leftfield this season.
- In his first start of the season at DH, had an RBI double in the first inning at USF (3/5).
- Picked up his first hit of the season in pinch hitting opportunity against Georgia (2/21).
- Recorded a walk and a run in his season debut against Niagara (2/14).

SEASON-HIGHS

AB	4	3x, last Notre Dame-2 (4/6)
R	2	Stetson (4/23)
Н	1	5x, last Stetson (4/23)
ВВ	2	Florida (4/8)
RBI	1	4x, last at Georgia Tech (4/13)
CARI	EER-HIGHS	_

		~
AB	6	Villanova (3/1/13)
R	3	2x, last Wake Forest (4/27/13)
Н	3	2x, last at NC State (5/11/13)
ВВ	2	5x, last Florida (4/8/14)
RRI	4	at Stateon (5/7/13)

PITCHING

- ACC ranks: T-8th saves (7).
- Has allowed 4 ER in 30.2 innings in 2014 (1.17 ERA).
- Picked up the save in the ACC Tournament against No. 3 Virginia, pitching 1.2 innings of perfect ball while striking out two in the 6-4 FSU win.

- Threw a perfect ninth inning against Duke (5/15) for his sixth save of the year...first save since 4/13 against Georgia Tech.
- Picked up his first win of 2014 (and second of career) at Wake Forest (4/19)...tallied a career-high 4.2 innings on only 44 pitches against the Demon Deacons, including getting out of a runner-on-third, one out jam when he entered in the bottom of the ninth of 3-3 ballgame
- Noles went on to win 4-3 in 13 innings.
- Notched save number five at Georgia Tech (4/13), working around a hit and walk to record a perfect ninth inning.
- Perfect against four batters versus Florida (4/8).
- Threw 2.1 innings of relief at Clemson (3/22), allowing a hit but keeping Clemson off the board in the 4-3 FSU win...picked up his fourth save of the year for his
- Entered in relief against NC State (3/15) 3.0 innings pitched and set a career-high with seven strikeouts while allowing no runs and keeping the score tied into the 12th inning.
- Tallied his third save on the season at UCF (3/11); entered in the eighth with runners on first and third with one out and FSU leading by two and struck out both batters he faced...allowed first run of the season in the ninth.
- Pitched scoreless ninth innings against Georgia (2/22) and Miami (3/2).
- Picked up his second save of the season at USF (3/5); did not allow a hit while facing four.
- Notched a save against Niagara (2/15), pitching out of a two-on, no outs situation in the 8th inning and the Seminoles holding a 3-1 lead...worked a perfect ninth for his first save of the season.

IP.... 4.2.....at Wake Forest (4/19)

SEASON-HIGHS

Н2	5x, last Virginia (4/25)
R 2	Notre Dame (4/4)
ER 2	Notre Dame (4/4)
BB 1	6x, last vs. UNC (5/21 - ACC)
SO 7	NC State-2 (3/15)
CAREER-H	IGHS
IP 4.2	at Wake Forest (4/19/14)
H 4	Boston College (3/10/13)
R 3	vs. Virginia (5/25/13 - ACC)
ER 3	vs. Virginia (5/25/13 - ACC)
BB 2	3x, last vs. Virginia (5/25/13 - ACC)
SO 7	NC State-2 (3/15/14)

WINSTON'S CAREER APPEARANCES

	WINDTON & CHREEK II	1 1 1	11(1		<u>JLU</u>				
2013 (0 STARTS, 17 APPEARANCES - 1-2, 3.00 ERA; 2 SV)									
Date	Opp. (W-L-ND-SV) GS	ΙP	Η	R	ER	BB	K		
2/17	Rhode Island (ND)	3.0	2	1	0	0	4		
2/24	USF-2 (SV)	1.0	0	0	0	0	0		
3/3	Villanova (SV)	1.0	0	1	1	2	1		
3/6	Presbyterian (ND)	1.0	0	0	0	0	1		
3/10	Boston College (ND)	1.2	4	1	1	1	0		
3/17	at Maryland (ND)	0.0	1	0	0	1	0		
3/19	Stetson (W)	2.0	0	0	0	0	1		
3/24	Georgia Tech (ND)	1.1	1	0	0	0	2		
4/2	Florida Gulf Coast (ND)	0.1	2	2	2	1	0		
4/6	at Miami (ND)	3.0	0	0	0	0	1		
4/9	Florida (ND)	0.1	1	0	0	1	0		

4/23	at Jacksonville (ND)	1.0	0	0	0	2	1	
4/28	Wake Forest (ND)	1.1	1	1	0	1	1	
5/8	at Stetson (ND)	3.0	0	0	0	0	4	
5/20	at North Carolina (L)	2.2	3	1	1	0	2	
5/25	vs. Virginia (L)	2.1	2	3	3	2	0	
6/9	Indiana (ND)	2.0	1	1	1	1	3	

2014 ((0 STARTS, 23 APPEARANCE	S - 1-	0, 1.	.17	ER.A	1;75	SV)
Date	Opp. (W-L-ND-SV) GS	IP			ER		
2/15	Niagara (SV)	2.0	0	0	0	0	1
2/18	at Jacksonville (ND)	1.0	1	0	0	0	0
2/22	Georgia (ND)	1.0	0	0	0	0	2
3/1	Miami (ND)	1.0	0	0	0	0	0
3/5	at USF (SV)	1.0	0	0	0	0	0
3/11	at UCF (SV)	1.2	2	1	1	1	3
3/15	NC State (ND)	3.0	2	0	0	0	7
3/22	at Clemson-2 (SV)	2.1	1	0	0	0	0
4/1	FGCU (ND)	1.0	1	0	0	0	2
4/4	Notre Dame (ND)	0.0	2	2	2	1	0
4/8	Florida (ND)	1.1	0	0	0	0	1
4/13	at Georgia Tech (SV)	1.0	1	0	0	1	1
4/15	Jacksonville (ND)	1.0	0	0	0	0	2
4/19	at Wake Forest (W)	4.2	2	0	0	1	2
4/22	Stetson (ND)	1.0	0	0	0	0	3
4/25	Virginia (ND)	1.0	2	1	1	0	1
5/6	at Stetson (ND)	1.0	1	1	0	0	1
5/11	at North Carolina (ND)	1.0	1	0	0	0	0
5/13	UCF (ND)	1.0	1	1	0	1	0
5/15	Duke (SV)	1.0	0	0	0	0	0
5/16	Duke (ND)	0.0	1	1	0	0	0
5/21	vs. UNC (ND)	1.0	0	0	0	1	1
5/24	vs. Virginia (SV)	1.2	0	0	0	0	2

51 BRANDON JOHNSON • LHP

- Pitched the ninth inning against Minnesota (5/4), allowing a hit and striking out one.
- · Allowed an unearned run in 0.2 innings against Florida (4/8).
- · Career-high four strikeouts and three innings pitched at Boston College (3/29).
- Pitched a scoreless seventh inning at UCF (3/12), striking out two batters.
- Made his season debut against Niagara (2/14), allowing no runs in one inning of relief.

SEASON-HIGHS

IP 3.0at Boston College (3/29))
H 6	2)
R 4	5)
ER 2	5)
BB 14x, last Duke (5/16	5)
SO 4 Boston College (3/29))
CAREER-HIGHS	
CAREER-HIGHS	
IP 3.02x, last at Boston College (3/29/14	ŧ)
IP 3.02x, last at Boston College (3/29/14	1)
IP 3.02x, last at Boston College (3/29/14 H 6	1) 1)
IP 3.0	1) 1) 2)

JOHNSON'S CAREER APPEARANCES

SO 4......at Boston College (3/29/14)

2011 (0 STARTS, 3 APPEARANCES - 0-0, 18.00 ERA) Date Opp. (W-L-ND-SV) GS IP H R ER BB K 2/26 Hofstra (ND) 1.0 0 0 0 1 0

3/4	at Georgia (ND)	0.0	0	2	2	2	0
3/9	Maine (ND)	1.0	5	2	2	0	1

2012 (0 STARTS, 16 APPEARANCES - 1-0, 2.87 ERA) Date Opp. (W-L-ND-SV) GS IP H R ER BB K 2/19 Hofstra (ND) 0.1 1 0 0 0 0 2/24 FIU (ND) 1.0 0 0 0 0 0 3/4 Maine-2 (ND) 1.0 1 0 0 0 1 3/11 at Duke (ND) 1.0 0 0 0 0 1 3/17 Virginia (ND) 1.0 0 0 0 0 1 3/20 Stetson (W) 1.1 2 3 3 1 1 3/25 at Wake Forest (ND) 1.0 0 1 1 0 0 4/15 at Boston College (ND) 0.1 0 0 0 0 0 4/27 Rhode Island (ND) 1.0 3 0 0 0 0 5/5 Maryland (ND) 1.0 0 0 0 0 0 5/12 at Clemson (ND) 1.0 0 0 0 0 1 5/17 NC State (ND) 2.0 2 1 1 0 1 5/26 vs. Virginia (ND) 1.1 1 0 0 0 1 6/8 Stanford (ND) 1.0 0 0 0 0 2

2013 (0 STARTS, 15 APPEARANCES - 1-1, 3.98 ERA)

1.0 0 0 0 1 0

0.1 0 0 0 0 0

6/17 vs. Stony Brook (ND)

6/21 vs. Arizona (ND)

-013	(0 01111110) 1) 111 1 211111111			,,,	.,		-/
Date	Opp. (W-L-ND-SV) GS	ΙP	Η	R	ER	BB	K
2/16	Rhode Island (W)	3.0	1	0	0	1	1
2/23	USF (ND)	2.0	3	0	0	0	2
3/6	Presbyterian (ND)	2.0	1	2	0	0	1
3/10	Boston College (ND)	1.2	2	0	0	0	0
3/15	at Maryland (L)	0.1	1	1	1	0	0
3/20	Stetson (ND)	1.0	0	0	0	0	1
3/22	Georgia Tech-2 (ND)	1.0	1	0	0	0	2
3/24	Georgia Tech (ND)	0.2	0	0	0	0	2
3/30	at Virginia Tech-2 (ND)	2.2	0	0	0	2	2
4/2	Florida Gulf Coast (ND)	0.1	3	2	2	0	0
4/6	at Miami (ND)	1.0	1	1	1	1	0
4/26	Wake Forest (ND)	1.0	3	3	3	2	1
5/8	at Stetson (ND)	1.0	1	0	0	1	0
5/12	at NC State (ND)	1.0	3	2	2	0	1
5/31	Savannah St. (ND)	1.2	3	0	0	1	0

2014 (0 STARTS, 11 APPEARANCES - 0-0, 1.98 ERA)

Date	Opp. (W-L-ND-SV) GS	IP	Н	R	ER	BB	K	
2/14	Niagara (ND)	1.0	1	0	0	1	0	
3/1	Miami (ND)	1.0	0	0	0	1	0	
3/12	at UCF (ND)	1.0	0	0	0	0	2	
3/29	at Boston College (SV)	3.0	0	0	0	0	4	
4/4	Notre Dame (ND)	0.0	0	0	0	1	0	
4/8	Florida (ND)	0.2	2	1	0	0	0	
4/12	at Georgia Tech (ND)	2.2	6	2	1	0	0	
4/23	Stetson (ND)	1.0	0	0	0	0	0	
5/4	Minnesota (ND)	1.0	1	0	0	0	1	
5/13	UCF (ND)	1.1	2	0	0	0	1	
5/16	Duke (ND)	1.0	2	4	2	1	1	

53 JOSE BRIZUELA • INF

- First Team All-ACC.
- ACC ranks: T-7th runs (45), T-7th hits (69), 11th avg. (.325), T-11th HBP (11), T-13th steals (13), T-16th RBI (38), T-16th doubles (14), 17th slugging pct. (.453), 20th OBP (.407).
- Had multiple hits in the ACC Tournament against UNC (5/21) and Virginia (5/24)...finished the event 4-for-12 with an RBI and run scored, along with two stolen bases.

PLAYER PAGES

- Hit .500 against Duke (5/15-17), going 6-for-12 with two RBI, three runs, and three stolen bases.
- Tied a career-high against the Blue Devils with three hits (5/16), three runs (5/17), and three stolen bases (5/16).
- Went 2-for-5 at UNC (5/10), with his 14th double, two runs scored and a walk.
- Finished 7-for-11 against Minnesota (5/3-4), including two doubles, three RBI, four runs, and his third home run of the season...tied a career-high with three hits in series opener.
- Monster game in FSU's 7-0 win over No. 1 Virginia (4/26)...finished 3-for-4 with a two-run double.
- Went 2-for-6 combined in two games against Stetson (4/22-23)...scored two runs and had three RBI versus the Hatters
- Also tallied two stolen bases in Winston-Salem and now has 13 on the year, second-most on the team.
- Finished 2-for-4 against Jacksonville (4/15) with two RBI and his fifth stolen base of the year.
- In Game 2 against the Irish, went 2-for-4 with a career-high tying three runs scored and his seventh double of the season.
- Over three games against Florida (3/18, 3/25, 4/8), went 5-for-11 with two solo home runs, the only two runs FSU scored against the Gators this season.
- Had the walk-off single in the Noles come-frombehind, 9-8 win in 13 innings in the second game over No. 5 NC State (3/15).
- In two games at UCF, went 4-for-5 with his first triple of the season, three walks, one HBP, three RBI and four runs scored.
- Named ACC Player of the Week (3/3) after leading FSU to a series victory over Miami.
- Hit .462 in the series against the Canes (2/28-3/2) with six hits, one double, one run scored, and six RBI; tied career-highs with back-to-back three-hit performances in Games 2 and 3.
- Reached safely in 5-of-9 plate appearances against Georgia (2/21-22); two hits and three walks.
- \bullet Hit .400 (4-10) in the opening series against Niagara (2/14-16).

2x last Notre Dame (4/4)

SEASON-HIGHS

71D 0	2A, last Notic Danic (4/4)
R 3	2x, last Duke (5/17)
H 3	7x, last Duke (5/16)
BB 3	at Clemson-2 (3/22)
RBI 4	Miami (3/1)
CAREER-HIGHS	
AB 6	2x, last Notre Dame (4/4/14)
R 3	4x, last Duke (5/17/14)
H3	16x, last Duke (5/16/14)
BB 4	USF (2/23/13)