Home

Online Customer Experience

Omnichannel

Mobile

Social

Check Out & Delivery

Returns

Study Methodology

2013 UPS Pulse of the Online Shopper[™]

A Customer Experience Study conducted by comScore

This year's study explores what customers expect during their online shopping experience, how mobile and social are changing buying trends and how retailers can benefit by offering an integrated sales experience. For a second year, UPS has worked with comScore to identify what options consumers want before they buy, during check-out and delivery and, if needed, returns.















Shoppers Share...

What Drives a Positive Online Customer Experience

Overall, satisfaction with online shopping is high at 83%. However, it drops below 50% when shoppers are asked about: flexibility to choose delivery date; ability to choose a specified time of day for delivery of purchase; flexibility to re-route packages; and a green shipping option.



Home

Online Customer

Mobile

Social

Check Out

& Delivery

Returns

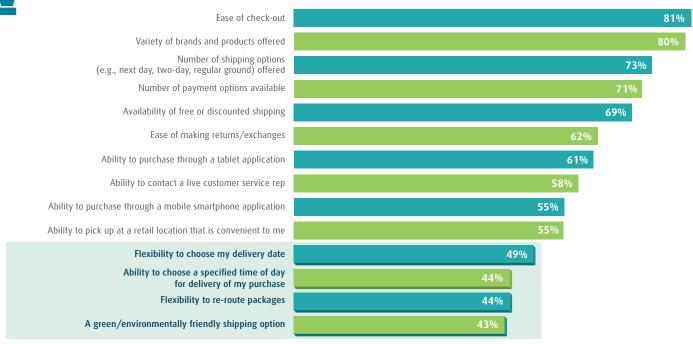
Study

Methodology

Experience

Omnichannel

Satisfaction With Aspects of Online Shopping – 7-point scale, Top 2 Box



Questions: Overall, how satisfied are you with your previous online purchasing experiences in the past three months?

Based upon your previous experience, how satisfied are you with each of the following aspects of online purchasing?















Consumers Expect... Omnichannel Options

Home

Online Customer Experience

Mobile

Social

Check Out

& Delivery

Returns

Study

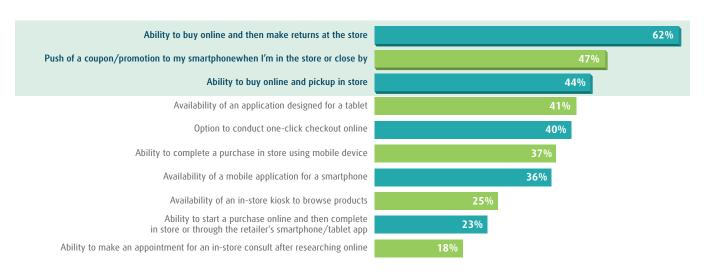
Methodology

Omnichannel

Today's online shoppers are looking for a variety of flexible options from retailers – 62% want to buy items online and make returns in-store, and 44% want the ability to buy online and pick up their purchases in a store.



Factors Driving Likelihood to Shop with a Retailer – 7-point scale



Question: On a scale of 1 to 7, how likely would you be to shop with a retailer if the following were made available to you?















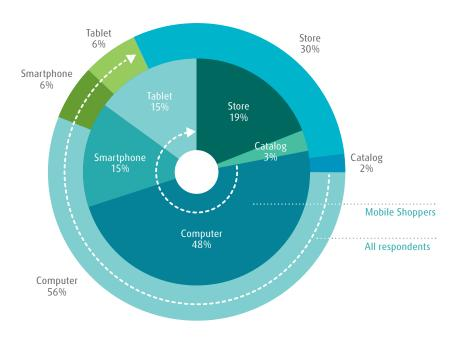
Retailers Must Prepare for...

The Mobile Movement

Mobile is quickly becoming the preferred e-commerce channel as 7 out of 10 online consumers access multi-channel retailers through a digital channel. Of those mobile shoppers, 30% prefer to use a smartphone or tablet. Also, 50% of online shoppers who own a smartphone and nearly 60% who own a tablet make purchases on these devices. Consumers are also open to communications from retailers on their mobile devices – 47% want a coupon/promotion sent to them because a retailer knows they are in-store or nearby.



Preferred Method of Access to Retailers



Question: Thinking of your favorite retailer that has physical stores and an online presence (website/app), how do you prefer to access them? Please select your preferred method.













Online Customer Experience

Omnichannel

Mobile (2)

Social

Check Out & Delivery

Returns

Study Methodology



A Role for Both...

Mobile Websites and Apps

The study revealed consumers want user-friendly apps and 46% said they are less likely to comparison shop when using a mobile app.



Home

Online Customer Experience

Omnichannel

Mobile (2)

Social

Check Out

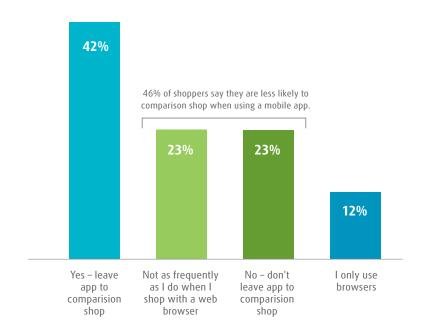
& Delivery

Returns

Study

Methodology

App-Based Mobile Comparision Shopping



Question: When you shop within a retailer's mobile app, do you leave that app to comparison shop across other retailers?















Shoppers Want...

Home

Online Customer

Mobile

Social

Check Out

& Delivery

Returns

Study Methodology

Experience

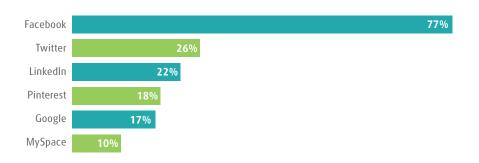
Omnichannel

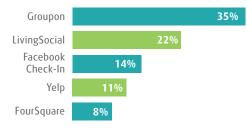
Social Channel Engagement

Not surprisingly, 84% of online shoppers use at least one social media site. Among Facebook users, 66% "like" a brand, with most having done so to receive a promo or incentive. Online shoppers also are starting to take advantage of location-based social/deal services.









Question: Do you use any of the following social networking sites? Please select all that apply.

Question: Do you use any of the following location-based social/deal services? Please select all that apply.















Shoppers Share...

Opportunities for Improvement

Online shoppers want to see the most improvement in the check-out, delivery and post-purchase phases. While free or discounted shipping is highly valued by consumers, easy returns and exchanges and the flexibility to choose delivery dates also play a key role.

Home

Online Customer

Mobile

Social

Check Out & Delivery (4)

Returns

Study Methodology

Experience

Omnichannel

Areas of Online Shopping for Improvement



Question: Thinking about these aspects of the online shopping experience, which of the following would you like to see improved by your favorite retailer?















Keeping Shoppers...

Checked In at Check-Out

While free shipping remains an important option during check-out, retailers that provide information up-front on shipping costs and delivery timing can keep customers happy.

Home

Online Customer Experience

Mobile

Social

Check Out & Delivery (4)

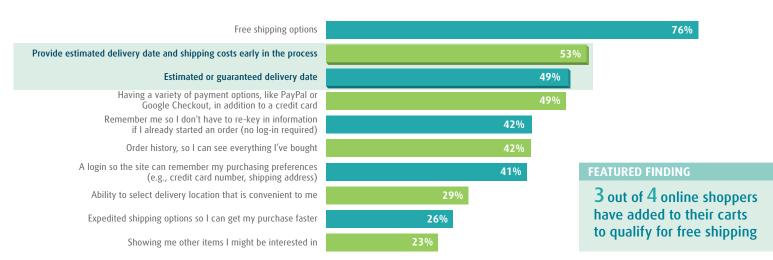
Returns

Study

Methodology

Omnichannel

Options Considered Important in Check-Out Process



Question: What information or options are most important to you when going through an online check-out process?















Shoppers Share...

Why They Abandon Online Carts

Consumers said there are several factors that influence their purchase decisions – 88% indicated they have placed items in a shopping cart and left the site without making a purchase compared to 81% in 2012. The data also revealed many consumers added items to their shopping cart to qualify for free shipping.



Home

Online Customer

Mobile

Social

Check Out & Delivery (4)

Returns

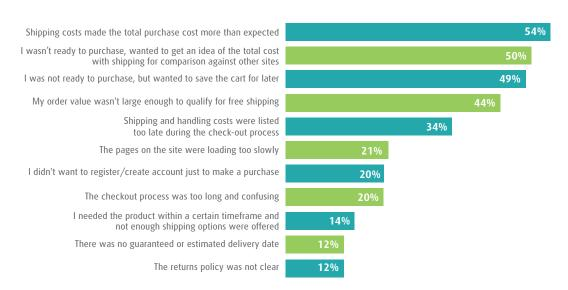
Study

Methodology

Experience

Omnichannel

Factors Driving Cart Abandonment



Question: What are some of the reasons that you have abandoned a shopping cart?















Retailers Must Deliver...

Choices and Clear Expectations on Delivery Times

Online shoppers expect to have a variety of shipping choices, even though they most often choose the most inexpensive option. They also want to know how long it will take before their purchases arrive. Surprisingly, consumers are patient and willing to wait 7 days to receive their online purchases.



Home

Online Customer

Mobile

Social

Check Out & Delivery (4)

Returns

Study Methodology

Experience

Omnichannel

Days Willing to Wait for Purchases

36% 32% 24% 1%

Next Day 2-3 Days 4-5 Days 6-7 Days 8 or more

FEATURED FINDING

97% say tracking services are "essential" or "nice to have"

Question: What is the number of days that you are usually willing to wait for most of your online purchases to be delivered? Please give your best estimate.















The Customer Experience...

No Longer Ends at Check-Out

Returns volumes are growing with 62% of consumers stating they had returned or exchanged an item in 2013, versus 51% in 2012. When consumers have a positive returns experience, it can drive sales as 81% of the online shoppers said they would complete the purchase if they could return the item to a store, or have return shipping.



Home

Online Customer

Mobile

Social

Check Out

& Delivery

Returns (2)

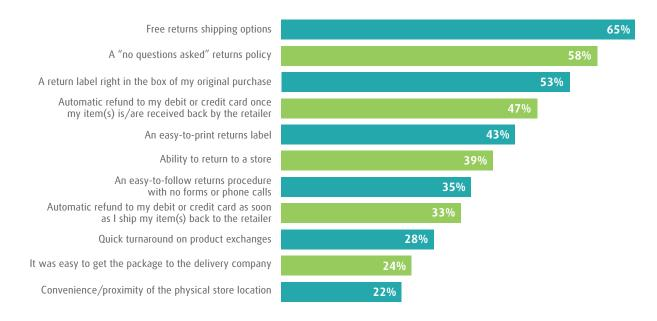
Methodology

Study

Experience

Omnichannel

Elements Included as Part of Best Returns Experience



Question: Thinking of the best returns experience you have had, what elements were included as a part of this experience? Select all that apply.















Positive Returns Experiences...

Mean Return Customers

In the survey, returns were rated among the lowest areas of satisfaction with 66% reporting they review a retailer's return policy before making a purchase versus 63% in 2012. For retailers, it's an opportunity to offer a hassle-free returns policy, as 67% said they would shop more with that retailer and 64% would recommend the retailer to a friend.

Home

Online Customer

Mobile

Social

Check Out & Delivery

Returns (2)

Methodology

Study

Experience

Omnichannel

If an online retailer offers a hassle-free returns policy, I will...





 17%
 14%
 Not at all

 20%
 20%
 After, if I need to return an item

 30%
 28%
 Both before and after

 33%
 38%
 Before I purchase an item

 2012
 2013

Question: How much do you agree with the following statements?

If an online retailer offers a hassle-free returns policy, I will...

Question: Do you look for an online retailer's return policy before or after purchasing an item?















Home

Online Customer Experience

Omnichannel

Mobile

Social

Check Out & Delivery

Returns

Study Methodology

Study Methodology

comScore conducted the 2013 UPS Pulse of the Online Shopper study in February 2013. More than 3,000 U.S. consumers provided data about their online shopping habits. All shoppers make at least 2 online purchases in a typical 3-month period.

Share on:







