

Lesotho (draft)

Country Situation ...

Background Statistics		
HIV prevalence - adults (ages 15-49) _[1] *	23.6% [22.3-25.2%]	2009
HIV prevalence - pregnant women (all ages) $_{\scriptscriptstyle{[2]}}^{\star}$	23%	2009
Number of women living wih HIV delivering[3]	16,100	2011
Est. # children (ages 0-14) living with HIV[1]*	28,000 [17,000-37,000]	2009
Maternal mortality ratio _[4]	620/100,000	2010
Est. annual births _[5]	60,000	2010
Infant mortality rate _[6]	65/1,000	2010
Under-5 mortality rate[7]	84/1,000	2010

Adult HIV prevalence (ages 15-49) in Lesotho, estimated at 23.6% in 2009, is one of the highest HIV prevalence rates globally. HIV prevalence (ages 15-49) is higher in urban areas (27.2%) than rural areas (21.1%), and females are more likely to be HIV positive than males (27% vs. 18% respectively) as of 2009. HIV prevalence among pregnant women was 23% in 2009. Between 2009 and 2011, Lesotho has seen a 21% decline in the number of new paediatric HIV infections – from 4,700 to 3,700.

Lesotho's commitment to attaining universal access to HIV prevention, treatment, and care services is beginning to show results. HIV testing coverage among pregnant women increased from 9% in 2005 to 57% in 2010 $_{[9]}$, and 63% of pregnant women living with HIV received efficacious ARVs for PMTCT in 2011, up from 38% in 2009 $_{[3]}$. Testing coverage among HIV-exposed infants increased from 33% in 2009 $_{[10]}$ to 78% in 2010 $_{[9]}$.

Lesotho has adopted WHO 2010 PMTCT Guidelines Option $A_{\text{[11]}}$. Given the progress to date, Lesotho is making good progress towards achieving the Global Plan targets.

Reaching High Level Targets

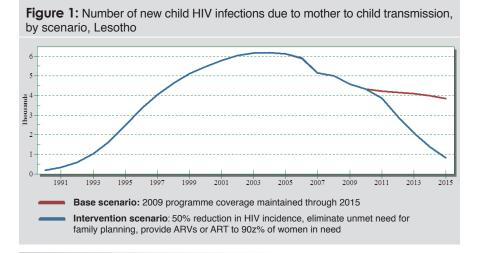
Global 2015 Targets

- Reduce the number of new HIV infections among children by 90%
- Reduce the number of HIV-associated deaths to women during pregnancy, delivery or puerperium by 50%

Child Targets

- Reduce under-five deaths due to HIV by at least 50%
- Provide antiretroviral therapy for all children with HIV

An estimated 4,600 children were newly infected with HIV in 2009. Modeled data from UNAIDS indicates that if all interventions are scaled up and Global Plan targets are achieved (see Figure 1), there would be 800 new child infections in 2015—an 83% decline in the number of new child infections between 2009 and 2015[12].



Source:_[12] Joint United Nations Programme on HIV/AIDS, Unpublished estimates on PMTCT country targets, 2010

Global Plan Targets, Baseline and Current Status

	Indicators	2009 Baseline [or last available data]	2010	2011	2012	2013	2014	2015
Overall Targets	Number new paediatric HIV infections[3]	4,700	_	3,700	_	_	_	_
	Number HIV-associated maternal deaths[4]	420 (2005)	320	-	_	-	-	_
Child Targets	Percentage of under-5 deaths due to HIV	31%[13] (2008)	18%[4]	_	_	_	_	_
Ch	ART coverage among children (ages 0-14)[3]	16%	_	25%	_	_	_	_
Prong One	HIV incidence in women (ages 15-49)[3]	3.12%	_	2.88%	_	_	_	_
Prong Two	Percentage of married women with unmet need for family planning (ages 15-49)[14]	23%	_	_	_	_	_	_
	Mother-to-child transmission rate _[3]	28%	-	23%	_	_	_	_
Prong Three	Maternal ARV coverage (prophylaxis and ART coverage, excluding single-dose nevirapine)[3]	38% ^a	_	63%	_	_	_	_
	Breastfeeding ARV Coverage[3]	10%	-	19%	_	-	-	_
Prong Four	ART coverage among HIV+ pregnant women in need of treatment _[3]	28%	_	45%	_	_	_	_

Program Status According to PMTCT Prongs





Primary prevention of HIV among women of childbearing age Preventing unintended pregnancies among women living with HIV

Global 2015 Targets

- Reduce HIV incidence in women (ages 15-49) by 50%
- · Reduce unmet need for family planning among women to zero

Background Statistics		
Young people (ages 15-24) HIV prevalence[1]*	Female: 14.2% [11.2-19.2%]	2009
	Male: 5.4% [4.1-7.4%]	2009
Condom use at last sex among young people (ages 15-24) with 2+ sexual partners in the last 12 months[14]	Female: 48%	2009
	Male: 60%	2009
Male partners of pregnant women attending ANC tested in last 12 months _[15] *	Male: 6%	2010
Unintended pregnancies (ages 15-49)[14]	Female: 52%	2009

Key Points

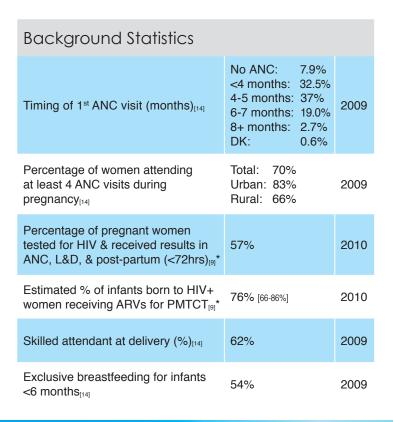
Lesotho has seen steady decline in HIV incidence in women (ages 15-49) between 2009 and 2011–from 3.12% to 2.88% $_{\rm [3]}$. Among young people (15-24 years), HIV prevalence is nearly three times higher in women (14.2%) than men (5.4%). In 2009, young women (15-24 years) who had multiple sexual partners in the past year were less likely to report condom use at last sex (48%) as compared with young men (60%). Contraceptive prevalence among women is low (47%) $_{[14]}$ and unintended pregnancies are high (52%), indicating a large unmet need for family planning and reproductive health services.

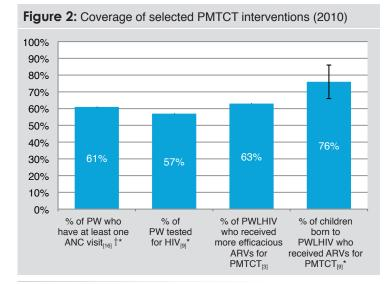


Preventing HIV transmission from a woman living with HIV to her infant

Global 2015 Targets

- Reduce overall mother-to-child transmission of HIV to <5%
- •90% of mothers receive perinatal ART or ARVs
- •90% of breastfeeding infant-mother pairs receive ART or ARVs





† Indicator calculated from ANC health facility data for numerators and estimates of need for denominators. Not comparable to survey data presented under Background Statistics or elsewhere in this fact sheet.

Key Points

According to country-reported data only an estimated 61% of pregnant women in Lesotho attended at least one ANC visit in 2010 and only 62% have skilled attendance at delivery as of 2009. HIV testing of pregnant women in ANC, labour & delivery, and post-partum is also low (57%), indicating missed opportunities for testing and counseling. In 2011, the majority of pregnant women living with HIV (63%) received more efficacious ARVs for PMTCT—up from 38% in 2009. More than three-quarters (76%) of HIV-exposed infants received ARVs for PMTCT in 2010.

Program Status According to PMTCT Prongs





Providing appropriate treatment, care and support to women living with HIV and their children and families

Global 2015 Target

 90% of HIV-positive pregnant women in need of ART for their own health are started on lifelong ART

Background Statistics		
Percentage of HIV-infected pregnant women assessed with CD4 testing _[15] *	56%	2010
Percentage of infants born to HIV- infected women started on CTX prophylaxis within 2 months of birth _[9] *	11% [10-12%]	2010
Percentage of infants born to HIV-infected women tested for HIV within 2 months of birth _[9] *	78% [68-88%]	2010

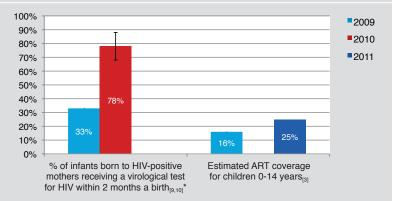
Key Points

In 2010, 56% of pregnant women identified to be living with HIV were assessed with CD4 testing to determine if they were in need of treatment for their own health. Among pregnant women with HIV who received ARVs for PMTCT, 24% received ART for their own health (see Figure 3) and the remaining 76% received more efficacious regimens. Coverage of early infant diagnosis has increased considerably between 2009 and 2010—from 33% to 78%. Pediatric ART coverage however is still low, although it increased slightly from 16% in 2009 to 25% in 2011.

Figure 3: Percentage distribution of various regimens provided to HIV+ pregnant women to prevent mother-to-child transmission of HIV, 2010_[15]*



Figure 4: Percentage of infants born to HIV+ women tested for HIV at 2 months of birth (EID) & Percentage of children living with HIV receiving ART, 2009-2011



Strengthen routine monitoring system to ensure timely collection and

reporting of quality data on Global Plan indicators.

Key Challenges & The Bottom Line

Data on some key PMTCT indicators are not available at national

level, hindering tracking of progress towards EMTCT targets

Key Challenges	Ine Bottom Line If national EMTCT targets for Lesotho are to be met by 2015, the following actions should be considered:
Low utilization of to PMTCT services.	Innovation is needed to strengthen MCH services and community responses to increase the proportion of women booking early for ANC and to support them through pregnancy and delivery.
High levels of HIV in pregnant and young women in Lesotho	Improve condom use and introduce new preventive interventions such as treatment as prevention and a test and treat approach for PMTCT.
High rate of unintended pregnancies	Strengthen linkages between the PMTCT and family planning services



References:

- 1 Joint United Nations Programme on HIV/AIDS, Report on the Global AIDS Epidemic, 2010
- 2 Joint United Nations Programme on HIV/AIDS, unpublished estimates, 2010
- 3 Joint United Nations Programme on HIV/AIDS, Together We Will End AIDS, 2012
- World Health Organization, United Nations Children's Fund, United Nations Population Fund and the World Bank, *Trends in Maternal Mortality: 1990-2010*, Estimates developed by WHO, UNICEF, UNFPA and the World Bank, 2012
- 5 United Nations Children's Fund, State of the World's Children 2012: Children in an Urban World, 2012
- 6 United Nations Children's Fund, World Health Organization, the World Bank, United Nations DESA/Population Division, Levels & Trends in Child Mortality, Report 2011, Estimates Developed by the UN Inter-agency Group for Child Mortality Estimation, 2011
- 7 Liu L, Johnson HL, Cousens S, et al, for the Child Health Epidemiology Reference Group of WHO and UNICEF. Global, regional, and national causes of child mortality: an updated systematic analysis for 2010 with time trends since 2000. Lancet 2012
- 8 Lesotho Demographic and Health Survey 2009, Final Report
- 9 World Health Organization, Joint United Nations Programme on HIV/ AIDS, United Nations Children's Fund, Towards Universal Access: Scaling up Priority HIV/AIDS Interventions in the Health Sector. Progress report, 2011
- 10 World Health Organization, Joint United Nations Programme on HIV/ AIDS, United Nations Children's Fund, Towards Universal Access: Scaling up Priority HIV/AIDS Interventions in the Health Sector. Progress report, 2010
- 11 Government of Lesotho, Ministry of Health and Social Welfare, Strategic Plan for Elimination of Mother to Child Transmission of HIV and For Paediatric HIV Care and Treatment 2011/12-2015/16, 2010
- 12 Joint United Nations Programme on HIV/AIDS, Unpublished estimates on PMTCT country targets, 2010
- 13 UN Inter-agency Group for Child Mortality Estimation, United Nations Children's Fund, World Health Organization, The World Bank, United Nations DESA/Population Division, Levels & Trends in Child Mortality, Report 2010, Estimates Developed by the UN Inter-agency Group for Child Mortality Estimation, UNICEF, WHO, The World Bank, United Nations DESA/Population Division, 2010
- 14 Lesotho Demographic and Health Survey 2009, Final Report
- 15 World Health Organization, Joint United Nations Programme on HIV/ AIDS, United Nations Children's Fund, Towards Universal Access: Scaling up Priority HIV/AIDS Interventions in the Health Sector. unpublished estimates, 2011
- 16 WHO/UNICEF/UNAIDS, calculated from Universal Access country reported unpublished data, 2011

Notes:

- * Please note that the corresponding country data for this indicator have not been revised and, therefore, refer to what was published in the Global HIV/AIDS Response – Epidemic Update and Health Sector Progress Towards Universal Access, Progress Report 2011. Revised country data for this indicator will be published towards the end of 2012
- Data not available.
- Indicator calculated from ANC health facility data for numerators and estimates of need for denominators. Not comparable to survey data presented under *Background Statistics* or elsewhere in this fact sheet
- ^a 2009 data are not directly comparable to later years. Definition changed in 2010 to exclude single-dose nevirapine.

Acronyms:

ANC: Antenatal care

ART: Antiretroviral therapy

ARVs: Antiretroviral prophylaxis
CTX: Co-trimoxazole prophylaxis

EID: Early infant diagnosis

EMTCT: Elimination of mother-to-child transmission of HIV

FP: Family planning

L&D: Labour and delivery

MMR: Maternal mortality ratio

MNCH: Maternal, newborn and child health

PMTCT: Prevention of mother-to-child transmission of HIV

PWLHIV: Pregnant women living with HIV SRH: Sexual and reproductive health

WHO: World Health Organization